Apple Information Access Toolkit v1.0 Programmer's Guide

3/12/97 CONFIDENTIAL — DO NOT REDISTRIBUTE © Apple Computer, Inc. 1996, 1997 Apple Computer, Inc.

© 1996, 1997 Apple Computer, Inc.

All rights reserved.

No part of this publication may be reproduced, stored in a retrieval system, or transmitted, in any form or by any means, mechanical, electronic, photocopying, recording, or otherwise, without prior written permission of Apple Computer, Inc. Printed in the United States of America.

No licenses, express or implied, are granted with respect to any of the technology described in this book. Apple retains all intellectual property rights associated with the technology described in this book.

Every effort has been made to ensure that the information in this manual is accurate. Apple is not responsible for printing or clerical errors.

Apple Computer, Inc. 1 Infinite Loop Cupertino, CA 95014 408-996-1010

Apple, the Apple logo, Macintosh, and Mac OS are trademarks of Apple Computer, Inc., registered in the United States and other countries.

Adobe Illustrator and PostScript are trademarks of Adobe Systems Incorporated, which may be registered in certain jurisdictions.

FrameMaker is a registered trademark of Frame Technology Corporation.

Helvetica and Palatino are registered trademarks of Linotype Company.

ITC Zapf Dingbats is a registered trademark of International Typeface Corporation.

LIMITED WARRANTY ON MEDIA AND REPLACEMENT

ALL IMPLIED WARRANTIES ON THIS MANUAL, INCLUDING IMPLIED WARRANTIES OF MERCHANTABILITY AND FITNESS FOR A PARTICULAR PURPOSE, ARE LIMITED IN DURATION TO NINETY (90) DAYS FROM THE DATE OF THE ORIGINAL RETAIL PURCHASE OF THIS PRODUCT.

Even though Apple has reviewed this manual, APPLE MAKES NO WARRANTY OR REPRESENTATION, EITHER EXPRESS OR IMPLIED, WITH RESPECT TO THIS MANUAL, ITS QUALITY, ACCURACY, MERCHANTABILITY, OR FITNESS FOR A PARTICULAR PURPOSE. AS A RESULT, THIS MANUAL IS SOLD "AS IS," AND YOU, THE PURCHASER, ARE ASSUMING THE ENTIRE RISK AS TO ITS QUALITY AND ACCURACY.

IN NO EVENT WILL APPLE BE LIABLE FOR DIRECT, INDIRECT, SPECIAL, INCIDENTAL, OR CONSEQUENTIAL DAMAGES RESULTING FROM ANY DEFECT OR INACCURACY IN THIS MANUAL, even if advised of the possibility of such damages.

THE WARRANTY AND REMEDIES SET FORTH ABOVE ARE EXCLUSIVE AND IN LIEU OF ALL OTHERS, ORAL OR WRITTEN, EXPRESS OR IMPLIED. No Apple dealer, agent, or employee is authorized to make any modification, extension, or addition to this warranty.

Some states do not allow the exclusion or limitation of implied warranties or liability for incidental or consequential damages, so the above limitation or exclusion may not apply to you. This warranty gives you specific legal rights, and you may also have other rights which vary from state to state.

The paper used in this book meets the EPA standards for recycled fiber.

Contents

	Figures, Tables and Listings i
Preface	Overview of this Manual v
Chapter 1	Introduction to the Apple Information Access Toolkit 1-1
	Some Possible Applications 1-3 RecipeSwap 1-3 How It Was Done 1-4 Indexing Facility 1-4 Search Facility 1-6 Analysis and Filtering 1-8 Storage and Document Type 1-9 Construction with IAT 1-10
Chapter 2	Overview of IAT Content 2-1
	Facilities of IAT by Category 2-3 Index 2-4 Accessor 2-6 Analysis 2-8 Corpus 2-12 Storable 2-14 Storage 2-15
Chapter 3	Designing an Application 3-1
	Determining High Level Requirements 3-2 Determining the External Interfaces 3-2 Mapping to IAT Classes 3-3 Internal Task Design 3-5 Recipe Query 3-6 Submit Recipe 3-11 Duplicate Recipe 3-15 Stop Word Maintenance 3-16 Database Creation 3-18

Common Practices in IAT 4-1

Chapter 5

Chapter 4

Index Category 5-1

Choosing an Index Type 5-3	
Index Types Currently Available 5-4	
Comparison of Searches Available 5-5	
Index Size vs. Speed 5-7	
Common Operations 5-8	
Creating an Index 5-8	
Establishing an Existing Index 5-11	
Updating an Index 5-14	
Iterating Through the Documents in an Index	5-19
Merging Indexes 5-20	
Compacting an Index 5-22	
Index Class Category Reference 5-23	
Header Files in the Index Category 5-23	
Class Specifications 5-25	
DocInfo 5-25	
FreqPosting 5-27	
FreqPS 5-29	
FreqTerm 5-31	
IAIndex 5-31	
IAIndexTypes 5-43	
InVecIndex 5-45	
InvertedIndex 5-46	
TermIndex 5-49	
TermInfo 5-59	
TFComponent 5-63	
TFVector 5-63	
VectorDocInfo 5-66	

VectorIndex 5-67	
Class Utilities 5-72	
Typedefs 5-74	
Extern Data 5-76	
Constants 5-77	
Index Exceptions and Error Har	ndling 5-78

Accessor Category 6-1

Choosing an Accessor Type 6-3
Query Logic 6-4
Query Analysis 6-5
Common Operations 6-6
Building an Accessor 6-6
Answering Queries 6-7
Answering a Simple Ranked Query 6-8
Answering a Query by Example 6-11
Answering a Boolean Query 6-14
Describing a Document 6-16
Finding Related Words 6-18
Accessor Class Category Reference 6-20
Header Files in the Accessor Category 6-20
Class Specifications 6-22
IAAccessor 6-22
IAHit 6-26
IAProgressReport 6-29
InVecAccessor 6-32
InvertedAccessor 6-33
RankedAccessor 6-36
RankedHit 6-43
RankedProgress 6-45
RankedQueryDoc 6-46
TWComponent 6-47
TWVector 6-48
VectorAccessor 6-51
Typedefs 6-53
Constants 6-53
Accessor Exceptions and Error Handling 6-54

Chapter 7

Chapter 6

Analysis Category 7-1

Understanding Tokens and Terms7-3Understanding Tokenizers7-4Understanding Filters7-6

Existing Filters 7-6 7-8 Filter Sequence 7-9 Creating Analysis Subclasses 7-9 Creating a SimpleAnalysis Subclass 7-10 Creating a Subclass of IAAnalysis 7-12 Creating a Subclass of IATokenFilter Creating a Subclass of IATerm 7-13 Creating a Text Utility 7-13 Analysis Class Category Reference 7-15 Header Files in the Analysis Class Category 7-15 **Class Specifications** 7-17 AlphaTokenizer 7-17 DocTextCharStream 7-21 DowncaseFilter 7-23 IAAnalysis 7-24 IATerm 7-27 7-31 IAToken IATokenFilter 7-33 IATokenStream 7-35 IACharStream 7-37 ShortWordFilter 7-42 SimpleAnalysis 7-43 StringTerm 7-45 Constants 7-47

Chapter 8

Corpus Category 8-1

7-48

Exceptions

Introduction 8-3 The HFS Implementation 8-4 HFS Corpus 8-4 HFSTextFolderCorpus 8-5 **Common Procedures** 8-5 Using a Corpus to Provide Documents 8-5 Creating a New Corpus 8-6 Establishing an Existing Corpus 8-7 Using an HFSCorpus to Locate a Document in HFS 8-7 Creating Corpus Subclasses 8-7 Creating a Subclass of IACorpus 8-8 8-9 Creating a Subclass of IADoc Creating a Subclass of IADocIterator 8-10 8-11 Creating a Subclass of IADocText Creating a Subclass of HFSIterator 8-13 **Corpus Class Category Reference** 8-16 Header Files in the Corpus Category 8-16 **Class Specifications** 8-17

DirectoryInfo 8-17 HFSCorpus 8-17 HFSDoc 8-21 HFSDocText 8-25 HFSVolumeInfo 8-29 HFSIterator 8-32 HFSTextFolderCorpus 8-35 HFSTextFolderDoc 8-39 IACorpus 8-41 IADoc 8-47 IADocIterator 8-49 IADocText 8-50 Constants 8-51 8-51 Exceptions

Chapter 9

Storage Category 9-1

General Storage Logic 9-3
HFS Implementation 9-5
Creating New Storage 9-5
Sample Code to Create Storage 9-5
Opening Existing Storage 9-6
Sample Code for Establishing Existing Storage 9-6
Allocating and Deallocating Blocks of Storage 9-6
Reading and Writing Storage 9-8
Reporting on Storage 9-8
Compacting Storage 9-8
Using the Mutex Facility 9-9
Cloning Store Streams 9-10
Creating Storage Subclasses 9-10
Creating a Storage Construction Utility 9-10
Creating a Subclass of IAStoreStream 9-11
Creating a Subclass of IAMutex 9-15
Storage Class Category Reference 9-17
Header Files in the Storage Class Category 9-17
Class Specifications 9-18
HFSStoreStream 9-18
IAInputBlock 9-22
IAOutputBlock 9-25
IALock 9-28
IAMutex 9-28
IAStorage 9-30
IAStoreStream 9-39
Storage Class Utilities 9-45
Typedefs 9-48
Storage Exceptions and Error Handling 9-50

Chapter 10	Storable Category 10-1
	Understanding Storables and Ordered Storables 10-3
	Creating Subclasses 10-4
	Creating a Subclass of IAStorable 10-4
	Creating a Subclass of IAOrderedStorable 10-6
	Creating a subclass of IAOrderedStorableSet 10-7
	Common Operations 10-7
	Creating an Ordered Storable Set 10-7
	Open an Existing Ordered Storable Set 10-8
	Updating an Existing Ordered Storable Set 10-8
	Sample Code for Updating an Ordered Storable Set 10-10
	Searching and Iterating through an Ordered Storable Set 10-11
	Storable Class Category Reference 10-13
	Header File 10-13
	Class Specifications 10-14
	IAOrderedStorable 10-14
	IAOrderedStorableIterator 10-17
	IAOrderedStorableSet 10-18
	IAStorable 10-27
	Class Utilities 10-32
	Externs 10-33
	Exceptions and Error Handling 10-33

Appendix A

Alphabetical List of Functions A-1

Figures, Tables and Listings

Figure 1-1	An inverted index 1-5	
Figure 1-2	A vector index 1-6	
Figure 1-3	Sample output of a simple query 1-7	
Figure 1-4	An example of output for a query-by-example. 1-8	
Figure 1-5	The use of tokenizer and filters 1-9	
Figure 1-6	The RecipeSwap corpus 1-10	
Figure 1-7	The layers of an information access application 1-11	
Table 2-1	Class categories within IAT 2-3	
Figure 2-1	Relationships of the index classes 2-5	
Figure 2-2	Index inheritance 2-6	
Figure 2-3	Accessor hierarchy 2-7	
Figure 2-4	Relationships in a ranked search 2-8	
Figure 2-5	Relationships between analysis and tokens 2-9	
Figure 2-6	Provided tokenizer and filters 2-10	
Figure 2-7	A SimpleAnalysis 2-11	
Figure 2-8	Analysis subclasses created for RecipeSwap 2-12	
Figure 2-9	Corpus abstract classes 2-13	
Figure 2-10	The Macintosh HFS subclasses 2-14	
Figure 2-11	The storable classes 2-15	
Figure 2-12	Logical relationships between storage classes 2-16	
Figure 3-1	The external interface of RecipeSwap 3-2	
Figure 3-2	RecipeSwap persistent data 3-3	
Figure 3-3	The related categories 3-4	
Table 2-2	Association with Classes 3-5	
Figure 3-4	Subtasks of recipe query 3-7	
Figure 3-5	Interaction diagram for establishing a recipe index 3-9	
Figure 3-6	Interaction diagram for building an accessor 3-10	
Figure 3-7	Interaction diagram for a simple query 3-11	
Figure 3-8	The subtasks of submit recipe 3-12	
Figure 3-9	Interaction diagram for add recipe 3-13	
Figure 3-10	Interaction diagram for creating a RankedQueryDoc 3-14	
Figure 3-11	Interaction diagram of query by example 3-15	
Figure 3-12	Interaction diagram for deleting recipes from the index 3-16	
Figure 3-13	An interaction diagram for a complete update 3-18	
Figure 3-14	Interaction diagram for initializing an index 3-19	
Listing 4-1	Defining and using your own memory allocator. 4-6	
Figure 5-1	An overview of an index 5-3	
Figure 5-2	Index inheritance tree 5-4	
Figure 5-3	An inverted index 5-5	
Figure 5-4	A vector index 5-6	
Table 4-1	Comparison of index types for time and space 5-7	
Figure 5-5		
Listing 5-1	Creating an index 5-9	
Listing 5-2	Differences when creating an index with a named block 5-11	
Figure 5-6	Interaction diagram for establishing an existing index 5-12	

Listing 5-3	Establish an existing index 5-13
Listing 5-4	Determining type of index 5-14
Figure 5-7	Interaction diagram of an update to match the corpus 5-16
Listing 5-5	An example of updating an index to match its corpus 5-16
Figure 5-8	Interaction diagram for individual update 5-17
Listing 5-6	Updating individual documents 5-17
Figure 5-9	Interaction diagram for iterating through an index 5-19
Listing 5-7	Iterating through an index 5-19
Figure 5-10	Interaction diagram for a merge 5-21
Listing 5-8	Merge a source index to a destination index 5-21
Listing 5-9	Compact an index 5-22
Figure 5-11	Index hierarchy 5-32
Figure 5-12	Overview of the index relationships 5-33
Figure 5-13	Inverted index overview 5-47
Figure 5-14	Vector index overview 5-69
Figure 6-1	Accessor inheritance tree 6-4
Figure 6-2	Query logic 6-5
Figure 6-3	Interaction diagram to build an accessor 6-6
Listing 6-1	Build an inverted vector accessor 6-6
Listing 6-2	Report search progress 6-7
Figure 6-4	Output from a simple ranked query 6-8
Figure 6-5	Interaction diagram for a simple ranked query 6-8
Listing 6-3	Answer a simple ranked query 6-9
Listing 6-4	Display search results 6-10
Listing 6-5	Get and print a document name 6-10
Figure 6-6	Sample output from a query by example 6-11
Figure 6-7	Interaction diagram for creating a RankedQueryDoc 6-12
Listing 6-6	Find documents matching example document 6-13
Figure 6-8	Sample output from a Boolean query 6-14
Listing 6-7	Find documents satisfying Boolean expression 6-15
Figure 6-9	Sample output from describing a document 6-16
Listing 6-8	Find the words that best describe a document 6-17
Figure 6-10	Sample output from finding related words 6-18
Listing 6-9	Find the words related to a given wordt 6-19
Figure 6-11	Accessor inheritance 6-22
Figure 6-12	IAHit relationships 6-27
Figure 6-13	IAProgressReport relationships 6-30
Figure 6-14 Figure 7-1	RankedAccessor relationships 6-37 Class diagram of tokens and terms 7-4
Figure 7-1	A tokenizer 7-5
Figure 7-2	Token and filter classes 7-6
Figure 7-4	Illustration of sequential filtering 7-8
Figure 7-5	Analysis subclass 7-10
Listing 7-1	SimpleAnalysis subclass header 7-10
Listing 7-2	SimpleAnalysis subclass body 7-10
Listing 7-3	IAAnalysis subclass header 7-11
Listing 7-4	IAAnalysis subclass body 7-11
Listing 7-5	
LISUIU / S	StopWordFilter header 7-12
-	StopWordFilter header 7-12 StopWordFilter implementation of GetNextToken 7-13
Listing 7-6	StopWordFilter implementation of GetNextToken 7-13
-	•

Elguno 7 6	AlphoTokonizor relationshina 7.19
Figure 7-6 Listing 7-9	AlphaTokenizer relationships 7-18 Sample implementation of filtered MakeTokenStream 7-27
Listing 7-10	Sample Implementation of Millered Make Token Stream 7-27
0	IATokenFilter 7-35
Figure 8-1	Corpus relationships 8-3
Figure 8-2	HFS instantiation of corpus classes 8-4
Figure 8-3	Interaction diagram for iterating through a corpus 8-6
Listing 8-1	List text files 8-6
Listing 8-2	Establishing an existing corpus 8-7
Listing 8-3	Sample header file of an IACorpus subclass 8-8
Listing 8-4	Sample implementation of GetProtoDoc 8-9
Listing 8-5	Sample implementation of GetDocText 8-9
Listing 8-6	Sample header of an IADoc subclass 8-9
Listing 8-7	Sample Header for an IADocIterator subclass 8-11
Listing 8-8	Sample Implementation of GetNextDoc 8-11
Listing 8-9	Sample header of an IADocText subclass 8-12
Listing 8-10	Sample implementation of GetNextBuffer 8-12
Listing 8-11	Creating a custom corpus iterator—header file 8-13
Listing 8-12	IADocIterator subclass header 8-14
Listing 8-13	Corpus subclass body 8-14
Listing 8-14	IADocIterator subclass body 8-15
Listing 8-15	Using HFSIterator 8-34
Figure 8-4	IACorpus relationships 8-42
Figure 9-1	Logical storage classes 9-4
Listing 9-1	Constructing storage 9-5
Listing 9-2	Establish existing storage 9-6
Listing 9-3	Allocating a named block of storage 9-7
Listing 9-4	Opening a named block of storage 9-7
Listing 9-5	Report amount of space in storage 9-8
Figure 9-2	A sample result of compacting storage 9-9
Listing 9-6	A utility to construct storage 9-10
Listing 9-7	Sample header file of an IAStoreStream subclass 9-11
Listing 9-8	Sample implementation of Clone() 9-13
Listing 9-9 Listing 9-10	Sample implementation of IsWritable() 9-13 Sample implementation of IsOpen() 9-13
Listing 9-10	Sample implementation of IsOpen() 9-13 Sample implementation of Initialize() 9-13
Listing 9-12	Sample implementation of Open() 9-13
Listing 9-12	Sample implementation of GetEof() 9-14
Listing 9-14	Sample implementation of SetEof() 9-14
Listing 9-15	Sample implementation of Write() 9-14
Listing 9-16	Sample implementation of Read() 9-15
Listing 9-17	Current implementation of IAMutex 9-16
Figure 9-3	IAStorage relationships 9-31
Figure 10-1	Object storage structures 10-3
Listing 10-1	Sample header file for an IAStorable subclass 10-4
Listing 10-1	Sample Constructor 10-5
Listing 10-2	Sample Implementation of DeepCopy 10-5
Listing 10-4	Sample Implementation of Restore 10-5
Listing 10-5	Sample Implementation of StoreSize 10-6
Listing 10-6	Sample Implementation of Store 10-6
Listing 10-7	Sample Implementation of Equal 10-7

Listing 10-8 Sample Implementation of Less Than 10-7	
Listing 10-9 Creating an IAOrderedStorableSet 10-8	
Listing 10-10 Open an existing Ordered Storable Set 10-8	
Listing 10-11 Adding a storable to an OrderedStorableSet 10-10	
Listing 10-12 Updating additional data for an existing storable 10-10	
Listing 10-13 Removing a storable from an OrderedStorableSet 10-11	
Listing 10-14 Get an object by key 10-11	
Listing 10-15 Make a sequential iterator 10-12	
Listing 10-16 Make a positioned iterator 10-12	
Figure 10-2 IAOrderedStorable relationships 10-15	
Listing 10-17 Sample Implementation of Equal 10-16	
Listing 10-18 Sample Implementation of LessThan 10-17	
Listing 10-19 Sample Implementation of DeepCopy 10-28	
Listing 10-20 Sample Implementation of Restore 10-29	
Listing 10-21 Sample Implementation of StoreSize 10-30	
Listing 10-22 Sample Implementation of Store 10-30	
Listing 10-23 Sample Implementation of Deep Copy and Deep Copying 10-	31
Listing 10-24Sample Implementation of Restore and Restoring10-32	

Overview of this Manual

This manual is a combination of conceptual guide, programmer's guide, and reference for the Apple Information Access Toolkit.

As not all users will want all of this information, here is a guide to what is in the chapters.

Chapter 1, "Introduction to the Apple Information Access Toolkit," is a quick introduction to the toolkit. It emphasizes information access in general, and introduces an example application. This is the source for basic information access definitions. Everyone should read this one; it is short, but basic.

Chapter 2, "Overview of IAT Content," is the introduction to the tools of the toolkit. This is key to the rest of the organization of the manual, and is the first look inside the toolkit. Everyone should read this also.

Chapter 3, "Designing an Application," is a overview of the design of the application outlined in Chapter 1. It should be read by anyone doing application development with IAT.

Chapter 4, "Common Practices in IAT," documents those common classes used by many others within IAT such as memory allocation or exceptions.

The remaining chapters are the programmer's and reference guide to IAT. The should be referred to as needed while doing application development.

Each of these chapters has some introductory material, common procedures that are done with the classes, sample subclasses where they apply, and a reference to the classes and their members.

This manual is still in draft format. Please forward all corrections and comments to v-twin@apple.com.

P R E F A C E

Some Possible Applications 3 RecipeSwap 3 How It Was Done 4 4 Indexing Facility Search Facility 6 Analysis and Filtering 8 Storage and Document Type 9 Construction with IAT 10

CHAPTER 1

Introduction to the Apple Information Access Toolkit

In this chapter we

- propose some sample applications that might be built using the IAT
- provide an overview of information access items required to do these tasks
- describe how IAT provides the features needed for strong information access application development.

The Apple Information Access Toolkit (IAT) is an object-oriented information access engine that provides required capabilities to index, search, and analyze large volumes of documents. The IAT, formerly known by its code name "V-Twin," is a collection of tools which can be used separately or together to perform a variety of information access tasks.

Some Possible Applications

IAT is a flexible toolkit that may be used in many applications. This is one possible scenario that we've chosen to present some of its features.

RecipeSwap

Chef Irina Suflay has a very successful cookbook business going. She provides an on-line service to other gourmet cooks to distribute recipes. They must provide one new recipe per week (and a small fee...) to receive full access to her impressive database. This access allows them to search the database for certain recipes.

The application that allows Chef Suflay this success does these things:

- It automatically picks up e-mailed recipes, checks them against the database, files ones that are unique, and produces a report of those that may be duplicates of ones already on file.
- It allows a rapid search and delivery of recipes by natural language query. This search delivers the "top ten" recipes that fit the query closest.

For example, if Ira Goodcook sends in his favorite recipe for prune confit, Irina's system receives the recipe, matches it against the stored e-mails to see if there might already be a recipe for prune confit, and indexes it if it is not likely to be a duplicate. If it might be (perhaps a recipe for prune loaf exists), a report is produced listing those likely candidates for duplication for Irina's information. Irina can manually cause the system to accept the recipe if she decides it is not a duplicate.

When Ira inquires to find a recipe that has kumquats, cilantro, and avocado (those being the best things located at the produce market that day), the system will list the top ten recipes most likely to be a match, and show which of those ingredients are found in the recipe. These recipes will be in priority order, that is, one containing all three ingredients and very little else will be at the top of the list; one containing only one among many other ingredients will be found at the bottom.

And, currently, this system does it all on a Macintosh sitting in Irina's extra large pantry.

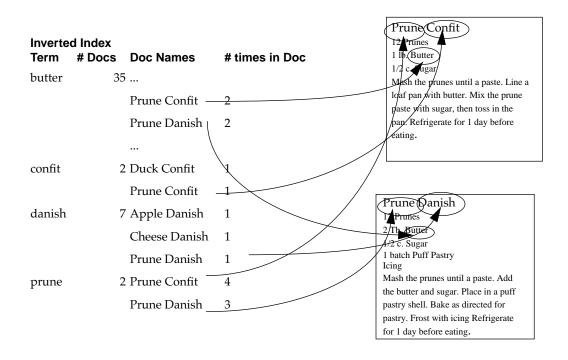
How It Was Done

Indexing Facility

Applications of the RecipeSwap type require that indexes be made of a large set of documents. A document is a collection of data containing some text. Documents may be on different media, or in different formats. For example a word processing file, an e-mail message, or a database record may be documents. An index is a representation of the contents of a set of documents. Different types of indexes have different information about the set so different operations may be run on the index.
 Indexes generally contain terms. A term is the basic unit of text that gets indexed. A term

- Indexes generally contain terms. A term is the basic unit of text that gets indexed. A term is typically a word, but may be a phrase or a modified form of a word.
- There are different types of indexes. An **inverted index** is a table of all terms found in the collection, with pointers to which documents contain the term. An inverted index is similar to the index in the back of a book; rather than point to a page, it points the document containing the term. Figure 1-1 shows an example of an inverted index.

Figure 1-1 An inverted index

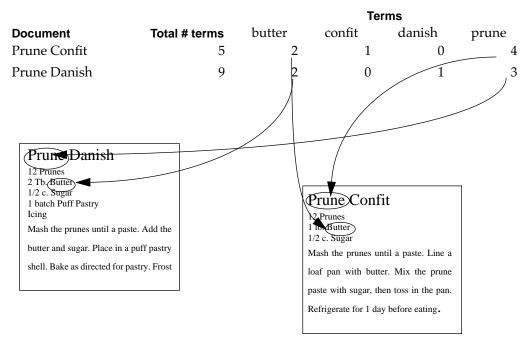


An inverted index makes it very easy to search for documents containing specific words. However, Irina wants to be able to search for recipes similar to a given recipe. A vector index can do this efficiently.

A **vector index** is a table of all documents stored in the collection which points to terms that are contained in each document. In order to determine if a document exists that is very similar, a vector index is used. Figure 1-2 shows an example of a vector index.

Figure 1-2 A vector index

Vector Index



To allow more efficiency of time and space, IAT supports a single **inverted vector index** that combines the organizations found in both inverted and vector. As RecipeSwap has may uses for its index, it uses an inverted vector index.

Search Facility

The RecipeSwap system requires a ranked search facility for its queries. It promises a list of the top ten recipes, not just any recipes that match the query from the patron. This means the system must weigh the results of the search and know which documents are the best match for the query. A **ranked search** provides a score for the closeness of the match, which allows the system to list the search results from best to worst.

RecipeSwap system requires a search to find matches to a **simple query**. A simple query is a list of terms. The search provides a ranked list of hits, that is the document that contains at least one those terms, its score, and the terms it has. The patron requesting recipes would be prompted to put in a few terms. Then the top recipes matching those terms could be found. A request for prunes, butter, sugar would find all recipes containing any of these, but would only report those with the whose score were among the top ten, as seen in Figure 1-3. Recipes containing more than one of these terms,

1-6

謋

×

containing these terms many times, or containing very few other terms than these terms, would get the highest scores.

Figure 1-3 Sample output of a simple query

Recipes Containing Prune, Butter, Sugar		
Score 1.0	Document Name Prune Confit (prune, butter, sugar)	
.84	Prune Danish (prune, butter, sugar)	
.74	Amazing Prune Danish (prune, sugar)	

鱳

鱳

謋

A ranked search is more powerful than a Boolean search, found in older information retrieval systems. A **Boolean search** requires the user to specify whether matches must contain all the query words or only any of the query words. The result is often a "feast or famine;" either a daunting unsorted list of too many items, or a sparse list of too few. A query written with find prunes OR butter OR sugar would find every recipe made with butter whether or not it had prunes. There would be an unranked long list. One written as find prunes AND butter AND sugar would not find "Amazing Prune Danish" if it used margarine rather than butter. (Note: The IAT does support Boolean search for those applications that require it.)

There is another type of query in RecipeSwap. When a new recipe comes in, it is used as the query with a request to find a similar recipe. That is, the recipe itself is used as a source of terms, and the system is asked to locate the any documents that might be duplicates. This is a **query by example**, which will start a ranked search using all of the terms found in the sample document. These terms will be weighed by their frequency both in this document and in all the documents within the index. This allows the search to provide those documents which are most relevant, that is, most similar to the query document. It would not be useful just to get a list of any document that contains any term in the recipe, and nearly impossible to find a document containing exactly the same terms as in the recipe. The search provides a list of the closest documents which are scored for their closeness. This score provided is the **relevance factor**.

This search would produce output that lists just those documents scored sufficiently high, as seen in Figure 1-4. Those which may have some hits, but are below a chosen threshold, would not appear.

Figure 1-4 An example of output for a query-by-example.

Possible Duplicates of Prune Danish		
Score 1.0	Document Name Amazing Prune Danish	
.90	Prune Puffs	
.83	Apple-Prune Danish	
.81	Prune Confit	

Analysis and Filtering

A system must be able to identify the terms in a document to build an index from it. This analysis of its content is done in several steps. First a document's characters are grouped into tokens. A **token** is a set of consecutive characters in a document which might be considered a term upon further analysis. The tool which converts a text stream into tokens is known as a **tokenizer**. An alphabetic tokenizer, for example, will take a text stream and gathers consecutive alphabetic characters into tokens. When it finds a number, space, or punctuation mark in the stream it ends the token it was building, discards the intervening non-alphabetic characters, and starts the next token when it finds an alphabetic character.

Indexes are more useful if the analysis filters tokens. A filter removes or alters tokens based on certain rules. For example, the RecipeSwap index should not think that Prune, with a leading upper-case character, and prune, all lower-case, are different terms. A downcase filter will convert any upper-case character in a token to a lower case character.

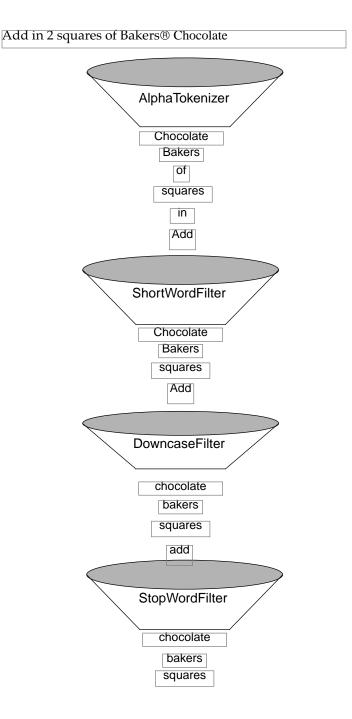
IAT provides the ability for a developer to build and include specialized application
 filters. This allows the facility for smarter queries. One of these might be a stop word
 filter, which discards terms that are found in a stop list. Stop words are typically
 common words that do not add to the meaning of a document such as "the," but might
 be terms that are not useful in a specific application. Few patrons would be interested in
 locating recipes that contain the term "cup" in common. Irina needs the ability to
 successively create a stop list, or those terms to be excluded by the stop word filter, of
 words that should not be considered when comparing recipes. When the documents are
 indexed, these words would not be taken into consideration.

Figure 1-5 shows the effects of the use of a tokenizer and successive filters on a phrase from a recipe. The ShortWord Filter removes tokens that are under three characters. The Downcase Filter turns all characters to lower case.

辮

鱳

Figure 1-5 The use of tokenizer and filters



Storage and Document Type

IAT uses the power of object-oriented design to keep the storage media and document type separate from the indexing and analysis logic.

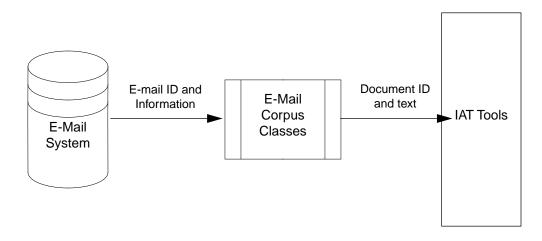
×

Introduction to the Apple Information Access Toolkit

Indexes must be maintained in persistent storage, such as a hard disk. IAT builds its own tools, or classes, for the logical storage of indexes. Developers may create sub-classes of these classes to work optimally on their media, including cross-platform support.

IAT allows the developer to build an interface from the actual document to the logical document used to build the indexes. Each index maintains a separate **corpus**, or body of documents. This corpus does not contain the actual documents, but maintains a directory of them. It can then access these documents and locate the text within them much as a directory points to the actual files in a file system. A facility within the corpus accesses the document and provides text streams for analysis. Because of this, the RecipeSwap corpus, seen in Figure 1-6, needs only to provide a means of locating the e-mail messages and translating them to a text stream for analysis. IAT remains independent of the document type from there on.

Figure 1-6 The RecipeSwap corpus



IAT is written in ANSI C++ for compatibility with a variety of development and target environments.

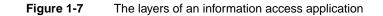
Construction with IAT

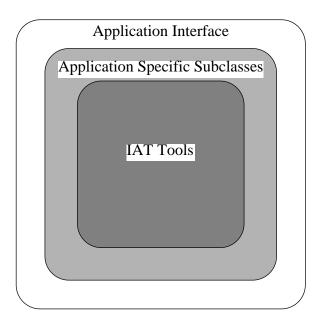
The classes of the IAT toolkit constitute the core of an application. IAT contains base classes to do the storage, analysis, etc. required for information access applications. Many applications can be developed by adding little more than a GUI to the toolkit.

The power of object-oriented design, however, allows developers to modify the behavior of the IAT classes by creating subclasses. For example, IAT provides a class to do a simple analysis. RecipeSwap requires a slightly smarter analysis; it must not include common terms that do not distinguish recipes in its index. The developer can create a

subclass of the abstract filter class included in the toolkit, and just add the application specific code. There is no need to "alter," and possibly impair, the provided classes. There is little need to duplicate logic already present in those classes.

A typical application will have three layers as seen in Figure 1-7. The core of the application will be the classes provided by IAT. The developer will develop specialized subclasses where required for his application in a second layer. The application itself will provide the user interface to the system and add the procedural structure for using the toolkit classes and functions.





CHAPTER 1

Introduction to the Apple Information Access Toolkit

Facilities of IAT by Category 3Index4Accessor6Analysis8Corpus12Storable14Storage15

CHAPTER 2

Overview of IAT Content

In this chapter we

- review the major categories, or related areas of tools, in IAT
- show the major relationships between classes in those categories
- discuss the possible subclasses that might be built for applications.

This chapter is an overview. Please see the later detailed chapters for more information on each category.

Facilities of IAT by Category

The tools within the IAT are organized by category. Each category contains related classes for an area of Information Access.

Table 2-1	Class categories within IAT	
	Index	Mapping between documents and terms. The construction and maintenance of indexes.
	Accessor	Use (usually search) of indexes.
	Analysis	Transform input text to index terms.
	Corpus	Definition of the set of documents; the means of obtaining text from the documents
	Storage	Management of persistent storage, the storage of indexes.
	Storable	Organization of persistent data. The data structure of stored data.


Each of the categories contains classes that provides base functionality. Many of the classes can be used as a base class for subclasses which can provide additional, application specific, functionality. The developer will generally have to add a control and user interface framework to use the tools provided. This section describes each of the class categories, some possible subclasses (many others not mentioned are possible), and

the specific subclasses required for to implement the sample applications described in the previous chapter.

The Class Diagram Notation

The class diagrams used in this chapter and throughout the chapter are based on a modified Object Modeling Technique (OMT) notation as used in the book Gamma, Erich et al. *Design Patterns: Elements of Reusable Object-Oriented Software*, Addison-Wesley Publishing Company, Inc. Reading, Massachusetts, 1995. More can be found on the OMT notation in Rumbaugh, James, et al. *Object-Oriented Modeling and Design*. Prentice Hall, Englewood Cliffs, NJ, 1991.

The arrowhead represents a relationship between the two classes.



If the class name is in Italics, such as IACorpus, it is an abstract class and may not be instaniated. If it is in regular font, such as HFSCorpus, it is an instantiable subclass.

The relationship is labeled from the perspective of

the client class at the source of the arrow. A diamond at

relationship. This means the client "contains" the class,

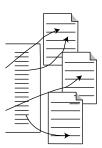
that is, the class is a part of the client. A dark circle at

the end means that more than one of the client type

may be instaniated by a single source object.

A triangle indicates inheritance.

the base of the relationship indicates an aggregate

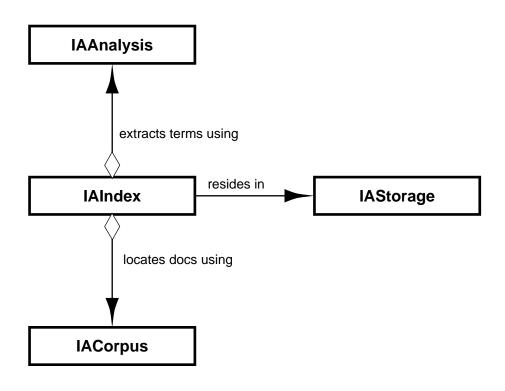


Index

The index category contains the classes required for the creation of an inverted index, a vector index, and the combination of the two. This class locates the document text through the corpus classes, extracts terms with the analysis classes, and builds the index. This index is persistently stored using the storage classes.

Figure 2-1 shows the relationships between the major classes. An IAIndex points to one IAAnalysis, which it uses to extract terms, one IACorpus, which is used to locate documents and get text, and one IAStorage, where any information that must persist (this includes the index, its corpus and its analysis) resides.

Figure 2-1 Relationships of the index classes



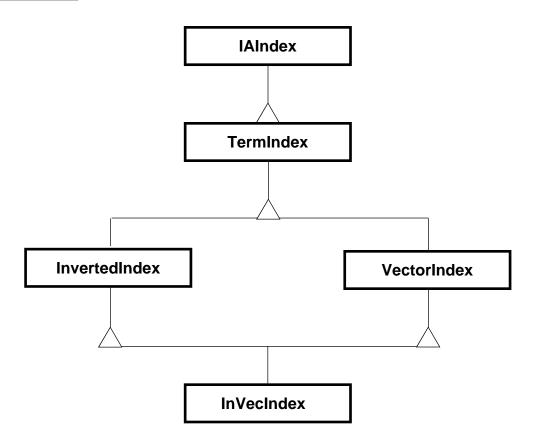
Possible Subclasses

Figure 2-2 shows the inheritance diagram for the index classes. Although TermIndex can be instantiated, it is unlikely an application would want to. It is used as the base class for InvertedIndex and VectorIndex.

CHAPTER 2

Overview of IAT Content

Figure 2-2 Index inheritance



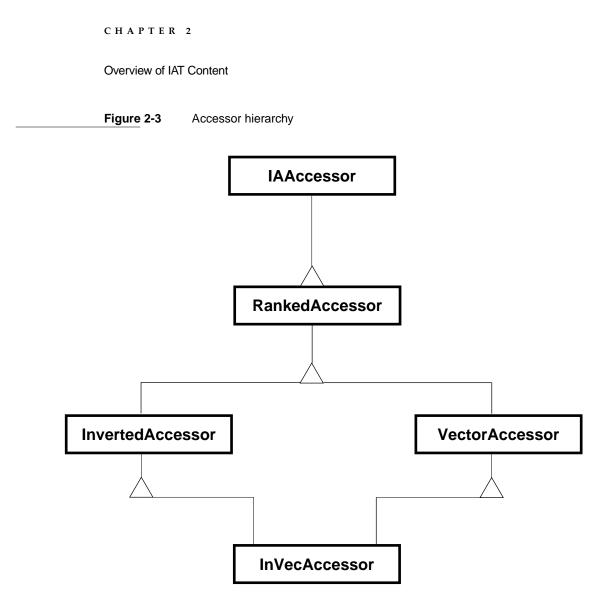
Most applications, including the RecipeSwap example, will not need to subclass an index. For more information about this category, please see Chapter 5, "Index Category."



2-6

Accessor

The accessor classes allow for the search and comparison of indexes. There is a parallel inheritance structure for accessor classes (shown in Figure 2-3).

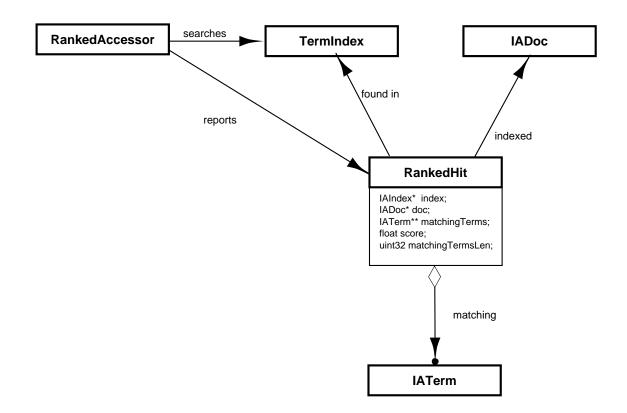


The RankedAccessor provides a Ranked Hit for every document that contains terms sought in a search. As seen in Figure 2-4, this RankedHit identifies the document, the index containing the document, and a list of terms found in the document. It also provides a score indicating how relevant this document is to the query.

CHAPTER 2

Overview of IAT Content

Figure 2-4 Relationships in a ranked search



Possible Subclasses

Like the Index category, the Accessor category contains a class, RankedAccessor, that is the parent of the InvertedAccessor and VectorAccessor. Developers will only create an accessor subclass if they create a different index.

No subclasses of accessor were required in the RecipeSwap examples above.

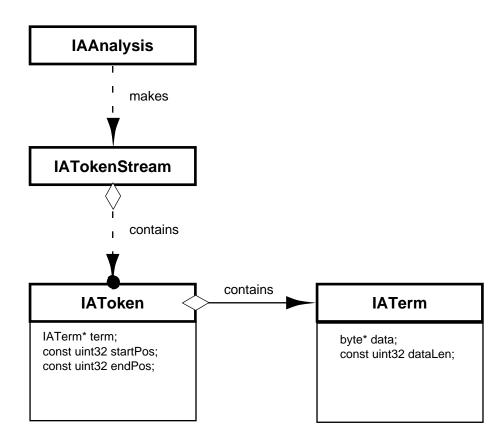
For more detail on this class category, please see Chapter 6, "Accessor Category."

Analysis

The analysis category provides the tools for locating terms in a text stream. Figure 2-5 shows that the abstract class, IAAnalysis produces a token stream, IATokenStream. This stream contains tokens, which are terms and the position of the term in the input text stream.

2-8

Figure 2-5 Relationships between analysis and tokens



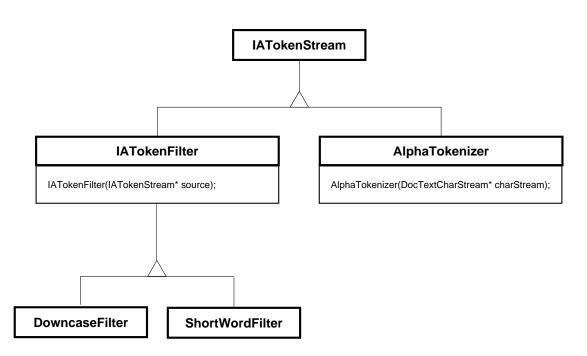
One implementation of IATokenStream must be a tokenizer; that is, the tool that takes a stream of characters and provides tokens. A specialized subtype of a IATokenStream is an IATokenFilter; that is, a tool which takes in a token stream, alters the stream in some fashion, and provides a new token stream.

IAT provides an example set of analysis subclasses. Figure 2-6 shows the tokenizer and filters provided.

CHAPTER 2

Overview of IAT Content

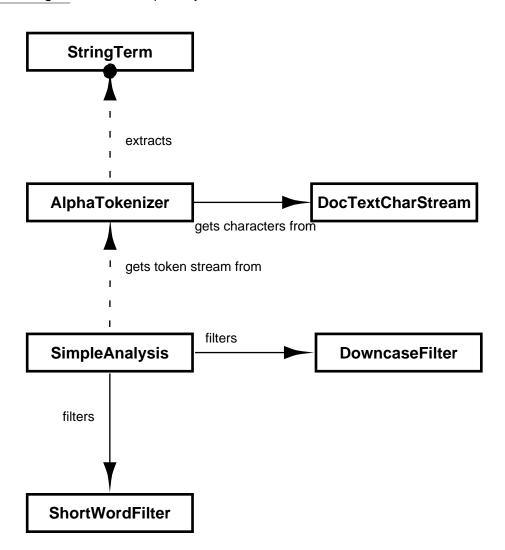
Figure 2-6 Provided tokenizer and filters



AlphaTokenizer removes all blanks, punctuation and other special characters, and numbers from the input text stream. It provides StringTerms, which is a subclass of IATerm that implements terms as characters. The short word filter eliminates tokens shorter than a certain length and the downcase filter converts all tokens to lower case letters.

This category provides SimpleAnalysis, a subclass of IAAnalysis, which uses AlphaTokenizer, DowncaseFilter, and ShortWordFilter. Figure 2-7 shows the analysis implementation provided with IAT. Overview of IAT Content

Figure 2-7 A SimpleAnalysis



DocTextCharStream is a utility which locates characters in an IADocText.

Possible Subclasses

The developer may wish to develop a specialized tokenizer that accepts a custom text stream, or tokenizers for other languages requiring different logic for locating tokens.

The developer may wish to create a subclass of IATokenFilter to provide specialized filters such as stemmers (those which shorten words to the root) or stop lists (lists of terms not to be included in the index).

There are abstract classes IAToken and IATerm which may require creation of subclasses if a non-textual language is chosen.

Overview of IAT Content

New analysis subclasses will be required whenever different filters or tokenizers are used than the combination provided in SimpleAnalysis. RecipeSwap, for example, will require a new filter, StopWordFilter, and a new analysis subclass, StopWordAnalysis.

Figure 2-8 Analysis subclasses created for RecipeSwap

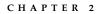


For more information on the analysis category, please see Chapter 7, "Analysis Category."

Corpus

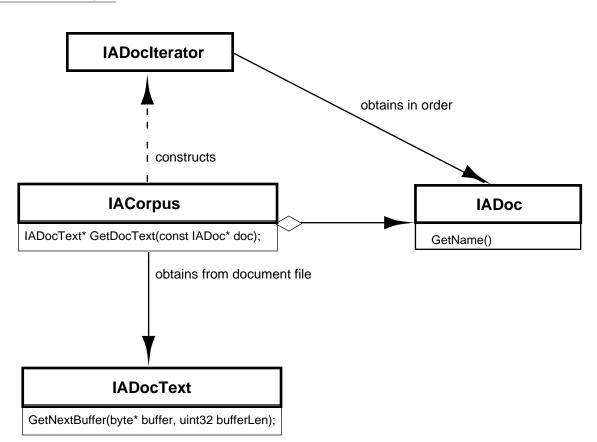
The IAT index is written to work with a set of logical documents. It is the job of the corpus classes to keep track of this set as it exists physically, and provide the text from the documents in a consistent logical format. The corpus is the interface between the IAT index and the actual items being indexed. This allows those items to be in a variety of formats, such as text files in a Macintosh HFS folder, e-mail messages in a database, or even subsets of text from a single physical document.

The logical document, characterized by the class IADoc, is similar to a directory entry: it contains the location of the document and pertinent attributes, not the document itself. When the document content is needed, it is obtained through the class IADocText. Figure 2-9 shows the relationships between the abstract classes.



Overview of IAT Content

Figure 2-9 Corpus abstract classes

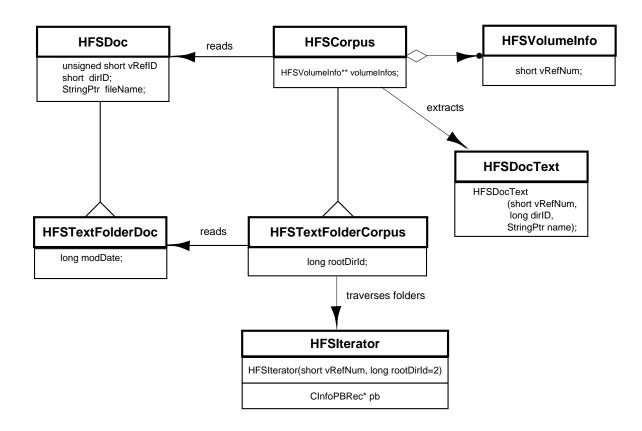


The classes of the corpus category provide the facility to locate the documents, detect which have changed, which are new, or which have been deleted. The corpus maintains an iterator which can provide a list of the documents used for a particular index.

This category currently contains implementations for HFS text files, and an iterator to locate all text files in an HFS Folder. These are shown in Figure 2-10.

Overview of IAT Content

Figure 2-10 The Macintosh HFS subclasses



Possible Subclasses

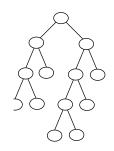
Any other type of document or storage medium besides Macintosh HFS will require a subclass of IACorpus.

RecipeSwap, for example, would require an e-mail Corpus to locate the e-mail message body within the e-mail mailboxes. This will include subclasses of IACorpus, IADoc, and IADocText.

For more information, please see Chapter 8, "Corpus Category."

Storable

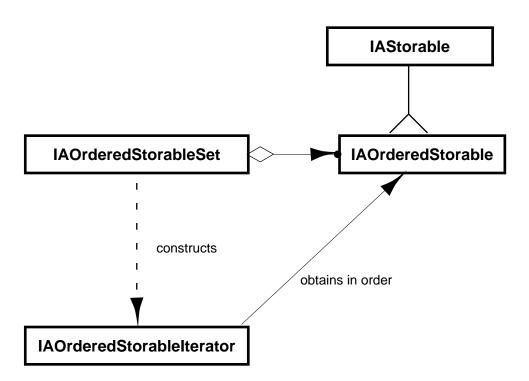
The storable classes provide a data structure mechanism to allow the organization, and access of very large sets of objects that must be quickly accessed from persistent storage.



2-14

Overview of IAT Content

Figure 2-11 The storable classes



An IAStorable is the supertype of any object that may be stored in persistent data. It provides for the access of storage. An IAOrderedStorable is a storable that can be uniquely identified; any subclass of IAOrderedStorable will contain one or more data members that can be used as a key, or unique identifier, for the item.

An IAOrderedStorableSet is the structure of IAOrderedStorables. It allows for the update of the collection, and creates an IAOrderedStorableIterator, which obtains the stored objects in sequence.

Possible Subclasses

These classes are mainly used internally in IAT. For example, IATerm and IADoc are both IAOrderedStorables. Applications may wish to use the facility, however, to create their own stored objects. To do so, a subclass must be created of IAOrderedStorable. IAOrderedStorableSet and IAOrderedStorableIterator do not require subclasses; they will work with any IAOrderedStorable subclass.

For more information, please see Chapter 10, "Storable Category."

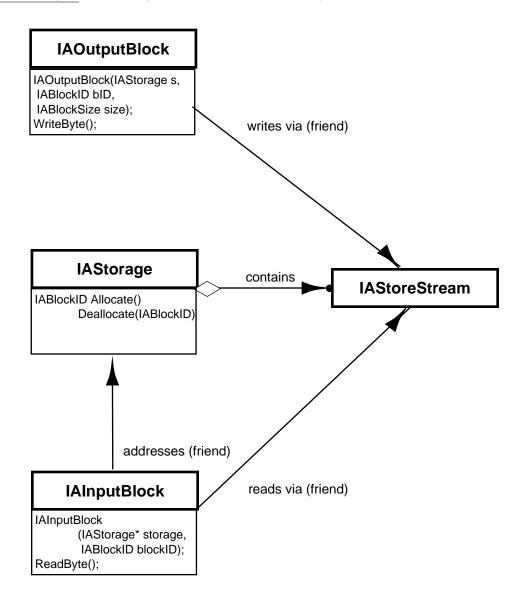
Storage

Storage contains those classes which allow for the access and creation of persistent files on storage media. IAT contains its own logical storage system that maintains blocks of

Overview of IAT Content

storage. Figure 2-12 shows the principal storage classes. IAStorage serves as the manager of the blocks; it allocates and deallocates them and maintains a table of contents of the blocks. IAStorage also creates the IAStoreStream. IAStoreStream does the actual I/O to the storage medium.

Figure 2-12 Logical relationships between storage classes



IAT provides an implementation of storage for Macintosh HFS. No HFSStorage class is needed; a utility, MakeHFSStorage, creates an HFSStoreStream and invokes the constructor for IAStorage with that HFSStoreStream. HFSStoreStream provides the access to the Macintosh Tool Box to open, read, and write the files.

Overview of IAT Content

Possible Subclasses

The developer may wish to subclass IAStoreStream to allow for storage on other media or platforms than Mac HFS.

For more information, please see Chapter 9, "Storage Category."

Overview of IAT Content

Determining High Level Requirements 2 2 Determining the External Interfaces Mapping to IAT Classes 3 Internal Task Design 5 **Recipe Query** 6 Submit Recipe 11 Duplicate Recipe 15 Stop Word Maintenance 16 Database Creation 18

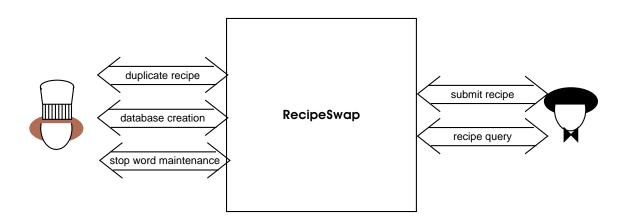
This chapter discusses the required application design for the RecipeSwap scenario outlined in the introduction. The focus is on choosing subclasses and the design of the controlling programs.

Determining High Level Requirements

Determining the External Interfaces

The application will provide the external interface of the system.

Figure 3-1 The external interface of RecipeSwap



Each of the dialogs illustrated in Figure 3-1 will become tasks.

Duplicate recipe: if the recipe submitted by a patron seems to be too close to another already on the database, Irina is notified. She can decide whether to delete the submitted recipe, or to keep it.

Database creation: the database must be initially created and stored. Chef Irina will decide upon its name and place.

Stop word maintenance: Chef Irina decides which terms to add to the stop word list to prevent them being used in indexing the recipes.

Submit recipe: patrons must submit at least one recipe per week. These come in by e-mail, and are added to the index. Those which are close to other recipes on the database may be flagged as possible duplicates, initiating a duplicate recipe dialog with Irina.

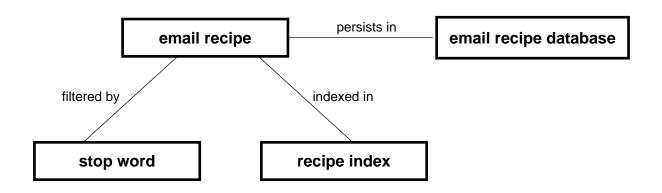
Recipe query: patrons may ask for the ten closest recipes containing the terms in the query.

The actual design of the dialogs is not directly connected with IAT, so we won't discuss it further. Our work is inside the box: the interface with IAT.

Mapping to IAT Classes

One way to begin determining the IAT classes required is to examine the persistent data required for the tasks. This data will most likely become stored objects.

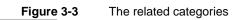
Figure 3-2 RecipeSwap persistent data



Each of these can be assigned to the proper IAT category, then the category can be researched to see the closest IAT match.

The index is clearly an Index; stop word is a part of Analysis. The remaining data types are the storage of the recipes themselves. This is the corpus; the IAT classes will have to interface with this stored object.

Designing an Application



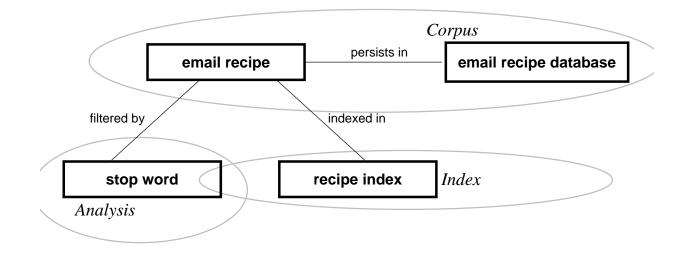


Table 2-2 Association with Classes

Object	Associated Classes	Modification Required	New Subclass
e-mail recipe	IADoc	Specific subclass for e-mail body and related fields to locate this within folder. EmailDoc.	EmailDoc
	IACorpus	Specific subclass for the e-mail. Relates the doc to the text. EmailCorpus	EmailCorpus
	IADocText	Specific subclass to implement the location of text within an e-mail body. EmailDocText.	EmailDocText
	IADocIterator	Specific subclass to locate specific e-mails within the e-mail corpus, and to provide them in sequential order. EmailIterator.	EmailIterator
recipe index	InVecIndex	Most powerful index. Query speed important and must have ability to do similarity checking. No subclass required.	(none required)
	InVecAccessor	The accessor for an InVecIndex. No subclass required.	(none required)
	HFSStorage	The required class to store the index; the existing IAT implementation of Macintosh storage is sufficient. No modification required.	(none required)
stop word	IATokenFilter	A filter to be used to eliminate terms. Subclass required; IAT provides no specific filter. StopWordFilter	StopWordFilter
	IAAnalysis	An analysis that is able to apply the stop word filter. Subclass required. StopWordAnalysis.	StopWordAnalysis

For information on how to create the corpus subclasses, please see "Creating Corpus Subclasses" beginning on page 8-7.

For information on how to create the analysis subclasses, please see "Creating Analysis Subclasses" beginning on page 7-9.

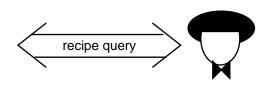
Internal Task Design

Each of the dialogs listed above is associated with a task. This section will break down each task into subtasks for clarity, and show the interaction with IAT objects.

Designing an Application

The subtasks are likely to reside in the same program; the decomposition is for clarity.

Recipe Query



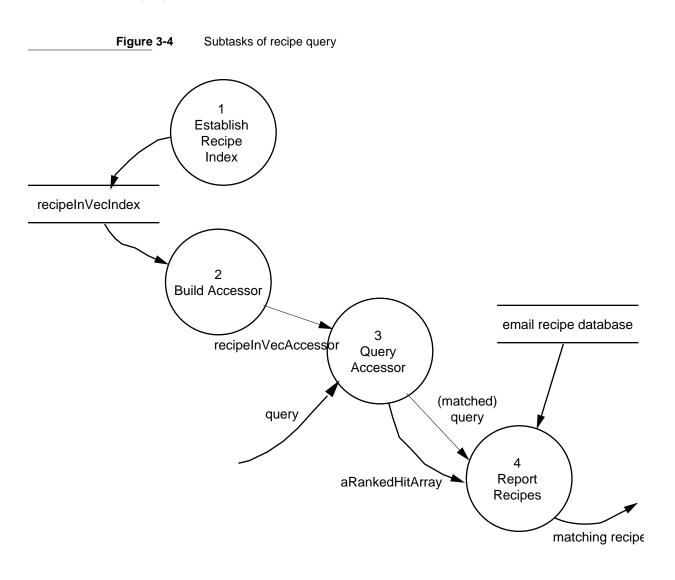
Description

The patron will submit a query as a string of terms. The application will search the recipes in the database, and provide those ten recipes that are the closest match to the terms.

Subtasks

Recipe query is a simple query. The application must construct a dialog with the patron to get a simple text query. Figure 3-4 shows the subtasks of this query.





Establish recipe index

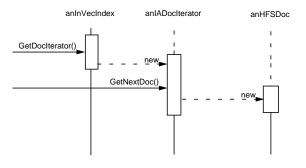
The recipe index is presumed to be existing. It must be located in storage and opened. It is opened as read only as no update is involved. See "Establishing an Existing Index" beginning on page 5-11 for a generic reference and sample code.

The new index object must be created with the same corpus type and analysis type as those with which the recipe index was originally created. The emRecipeDB is the e-mail Recipe Database folder. Opening the index allows the existing index to be read from storage. Figure 3-5 shows which objects and operations will be used to establish the recipe index.

The Interaction Diagram Notation

Figure 3-5 and other similar diagrams used in this manual are based on a modified interaction diagram notation as used in the book Gamma, Erich et al. *Design Patterns: Elements of Reusable Object-Oriented Software*, Addison-Wesley Publishing Company, Inc. Reading, Massachusetts, 1995.

An interaction diagram shows the member functions called over time during a specific task. Time flows from top to bottom. A column shows an object and its lifetime. Its vertical line is dashed before the object exists. A rectangle lies on the line when the object is active. A solid vertical line shows the object exists, but is not active. Objects are generally named as "aClassName."



Arrows entering active objects are messages, or calls to member functions. Those not coming from another object are invoked by the task itself. Dashed arrows construct an object.

This example shows the process of creating an iterator and looping through documents. The task calls GetDocIterator on an existing object, anInVecIndex. This iterator will create the object anIADocIterator. When the task invokes GetNextDoc(), it will create the object anHFSDoc.

The code for this diagram would be as follows:

IADocIterator* anIADocIterator

anInVecIndex.GetDocIterator();

HFSDoc* anHFSDoc

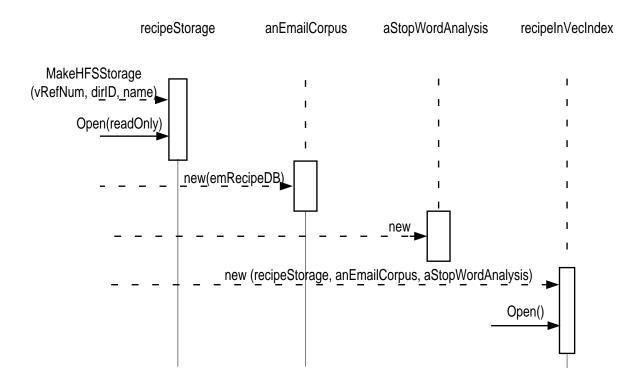
while(anHFSDoc=(HFSDoc*)anIADocIterator->
 GetNextDoc()) {

3-8

CI	ΗA	Р	Т	Е	R	3
----	----	---	---	---	---	---

Figure 3-5

Interaction diagram for establishing a recipe index



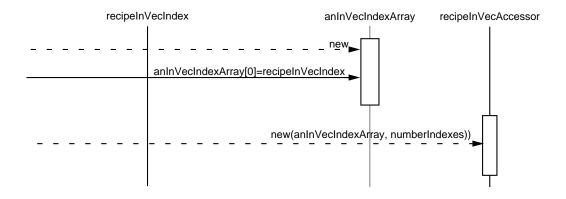
Build Accessor

After it is established, the recipe index can be used to create an accessor. Accessors can be built to handle more than one index; although we only have one, we must place the recipe index into an array for construction. Figure 3-6 shows the objects and operations required to build an accessor.

See "Building an Accessor" on page 6-6 for more general information on constructing accessors.

Designing an Application

Figure 3-6 Interaction diagram for building an accessor



Query Accessor

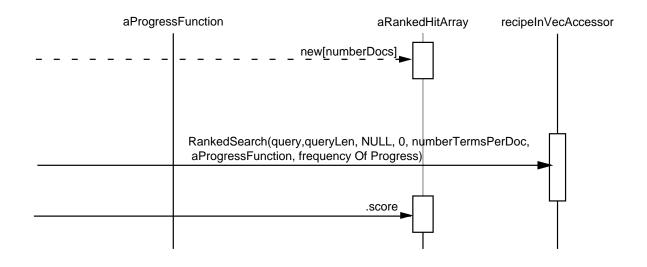
This is a simple query. See "Answering Queries" on page 6-7 for more information on queries in general.

The application may wish to establish a progress reporting function. AProgressFunction is a function located within the application program whose address is passed to the accessor. The accessor will invoke this function every frequencyOfProgress ticks. See "Reporting Progress" on page 6-7.

Figure 3-7 shows the objects and operations required for doing the search.

Figure 3-7 Interacti

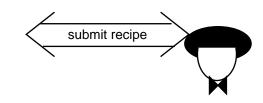
Interaction diagram for a simple query



Report Recipes

Each RankedHit will contain the necessary information to locate the email doc in the database. Report Recipes matches the hits to the database, and passes along the top matching recipes to the patron. This is application code outside of the IAT interface, so we won't show the internal design here.

Submit Recipe



Description

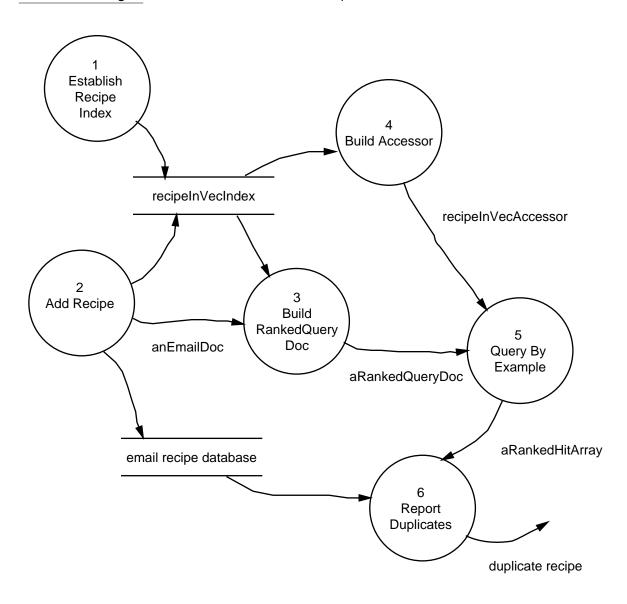
The patron submits recipes to the system via e-mail. Each recipe is added to the index. The task then uses the recipe as a query to find similar recipes. These might be duplicates. If similar recipes are found, they are reported to the chef.

Subtasks

Figure 3-8 shows the subtasks used to add the recipe.

Figure 3-8

The subtasks of submit recipe



Establish Recipe Index

The recipe index is already in storage and must be established. This is the same as recipe query except that the storage must be opened "writable" to allow the index to be updated. See "Establish recipe index" on page 3-7.

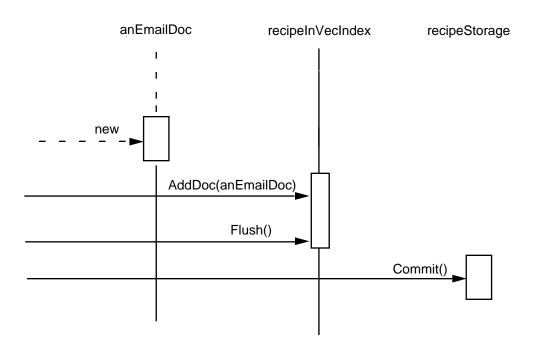
Add Recipe

The email recipe must be added to the corpus (which is done be adding it to the email recipe database) and then added to the index. This is an individual update of the index;

for more information on doing this in general, see "Updating by Individual Document" on page 5-16.

Figure 3-9 shows the objects and operations required to add a document to the index.

Figure 3-9 Interaction diagram for add recipe



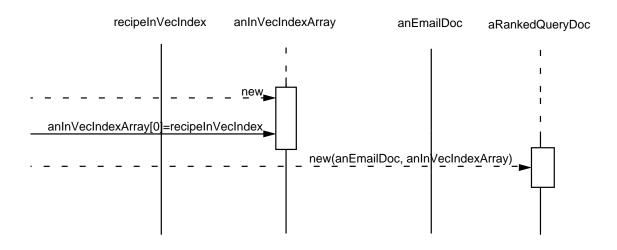
Build Ranked Query Doc

Locating possible duplicates requires a query by example. The recipe is used as an example to an accessor built from the index. The accessor will locate recipes using similar terms. Any recipe that is not the selected recipe but that scores above 0.8 is considered to be a possible duplicate.

See "Answering a Query by Example" on page 6-11 for more information on doing a query by example.

The first step in doing this query is to build the example document. This is a ranked query doc; that is, a document that will be used for a ranked query on the index. Figure 3-10 shows the objects and operations for creating this example.

Figure 3-10 Interaction diagram for creating a RankedQueryDoc



Build Accessor

The accessor is built for the index just as it was in the recipe query. See "Build Accessor" on page 3-9.

Query By Example

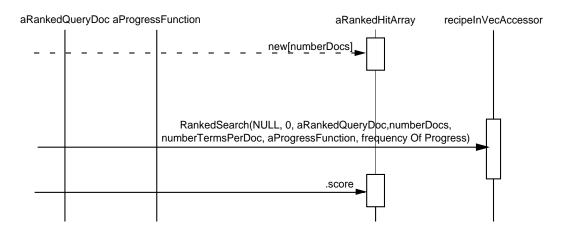
The query by example is similar to the simple query, only a RankedQueryDoc, rather than a string of terms and its length, is provided to the RankedSearch function.

There may not be a progress function required if the application does not need to display progress.

Figure 3-11 shows the objects and operations to do the search.

Figure 3-11

Interaction diagram of query by example

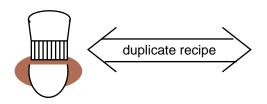


Report Duplicates

Report duplicates uses the array of ranked hits provided by the query. The top document in this array is the submitted recipe. Those following are the closest matches, in order.

Each ranked hit contains an EmailDoc for the recipe. This object has the necessary information to locate the recipe on the database and report any possible duplicates to the chef.

Duplicate Recipe



Description

Recipes which might be duplicates are queued. The chef will initiate a review of these recipes, and indicate which are to be deleted from the index.

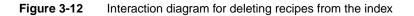
Subtasks

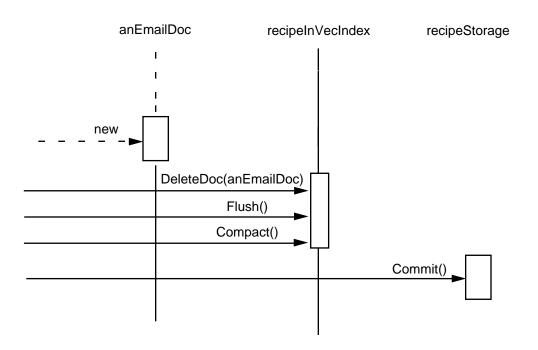
This is also an individual update.

The recipe index must be established as above (see "Establish recipe index" on page 3-7). The storage should be opened as "writable." Each document will be deleted from the

index, then from the database. Storage is committed only after all deletions have been done.

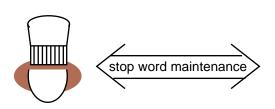
Figure 3-12 shows the objects and operations to delete recipes from the index.





This is another individual update. See "Updating by Individual Document" on page 5-16 for more general information.

Stop Word Maintenance



Description

The application will provide a means for the chef to review and update a list of stop words, that is, words which should not be considered as content terms when found in a recipe (such as cup).

When the stop list is updated, all recipes should be re-analyzed to reflect the new filter. This is done by the Update() function, which will synchronize the index with its corpus and re-analyze all documents.

Subtasks

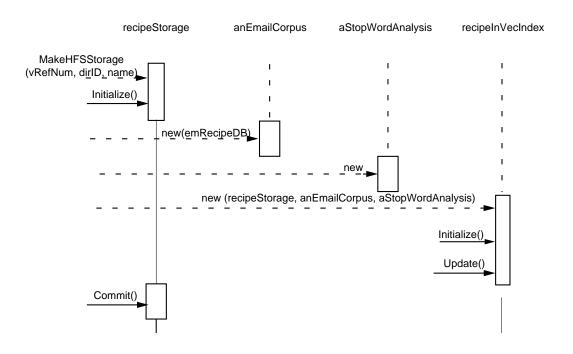
This task is small enough that no subtasks are required.

Even though the storage already exists, the application should initialize the storage and create the index as new for this update, as every document will be re-analyzed.

See "Synchronizing an Index to the Corpus" on page 5-15 for more information on this function in general.

Figure 3-13 shows the objects and operations required to rebuild the index and reanalyze all the documents.

Figure 3-13 An interaction diagram for a complete update



Database Creation



Description

The creation of a new database is a "one-time" task. It initializes an empty database and recipe index. The database initialization is application specific, and must be done before the index creation.

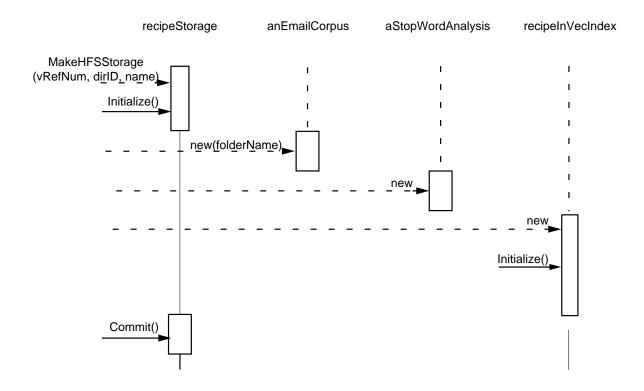
For more general information on creating indexes, see "Creating an Index" on page 5-8.

Figure 3-14 shows the objects and operations required to create a new index.

Designing an Application

Figure 3-14

Interaction diagram for initializing an index



Designing an Application

Common Practices in IAT

3 Primitive Types Globals 3 Exceptions 3 Exception codes 4 Throwing Exceptions 4 5 Memory Allocation Base Classes 10 Deletion of Allocated Memory 13

Common Practices in IAT

There are certain classes and practices used throughout IAT and recommended for use by applications. This chapter documents those practices including:

- the utility classes used throughout IAT
- general IAT error handling
- memory allocation
- copying without copy constructors

The header file IACommon.h contains these classes and utilities.

Common Practices in IAT

Primitive Types

There are certain types defined and used throughout all classes in IAT:

typedef	unsigned	char	byte;
typedef	long		int32;
typedef	unsigned	long	uint32;
typedefint			bool;

Other types are more specific to a particular class or class category, and are documented in the reference for that category.

Globals

IACommon defines this global, which is used to determine the default block size for most I/O.

extern uint32 IADiskBlockSize

The default is 4096 bytes.

Exceptions

IAT uses exceptions for error handling. There is a class IAException that contains data members for an exception code, a brief message, and a debugging hint regarding the location where the exception was raised. The message is specified when the exception object is constructed.

```
IAException(const char* message);
```

and can be accessed by the What method

const char* What();

The other two data members can be obtained and modified through these access methods:

const char* GetLocation();

Common Practices in IAT

void	SetLocation(const	char*	<pre>location);</pre>
int32	GetCode();		
void	SetCode(int32 code	e);	

However, exceptions can be set up more easily by using the assertion macros described below under "Throwing Exceptions."

Exception codes

The type IAExceptionCode is provided to allow definition of integer exception codes. .

typedef const int32 IAExceptionCode;

Several IAExceptionCodes are defined throughout the IAT classes, using 4-character mnemonics. These are documented together with the classes that raise them. The IAAssertion Failure is a general code used for error handling in classes.

IAExceptionCode IAAssertionFailure = 'VTWN';

Throwing Exceptions

Several macros have been defined to facilitate use of IAT exceptions.

IAThrowException

Input

exception

the exception object to be thrown

Notes

The basic method for throwing an exception is IAThrowException(exception).

IAAssertion

Input

conditional

A test to be made.

4-4 Exceptions Confidential — do not redistribute. ©1996, 1997 Apple Computer, Inc. 3/12/97

	CHAPTER	4
	Common Pract	ices in IAT
	message code	A string describing the exception. An integer exception code.
Notes	•	olean expression as an argument. If the condition is not true, an exception n code and message is thrown.

Usage

```
IDDoc* addIDDoc = (IDDoc*)iDDocs->Next();
IAAssertion(addIDDoc, "No more documents", 'VTWN')
```

In this example, addIDDoc is NULL if the iterator has reached the end of the set. IAAssertion will cause an abort if addIDDoc does not exist.

Memory Allocation

IAT uses specialized versions of malloc() and free() for all of its memory allocation. This is to improve performance; most provided malloc() functions perform poorly with large numbers of small objects. This section lists the functions available.

At some level, IAT still must call an external allocator to be given memory. Developers may register their own allocator to be called by setting the variables IAAllocationFunc and IADeAllocationFunc. If you register an allocator, you must also register a deallocator.

IAAllocationFunc is declared as a pointer to a function with the following prototype:

void* funcName(size_t size);

IADeAllocationFunc is declared as a pointer to function with the following prototype:

void* funcName(void* object);

Listing 4-1 shows how you might define and register your own allocator.

```
CHAPTER 4
```

Common Practices in IAT

Listing 4-1 Defining and using your own memory allocator.

```
void* MyAllocator(size_t size);
void* MyAllocator(size_t size)
{
   void* mem = (void*)malloc(size);
   return mem;
}
void* MyDeAllocator(void* obj);
void* MyDeAllocator(void* obj)
{
   free(obj);
}
void main()
{
   IAAllocationFunc = &MyAllocator; // allocation callback
   IADeAllocationFunc = &MyDeAllocator; // deallocation callbac
   // Now go ahead and call functions that will require memory ...
   ...
   StringPtr folder = "\pMacintoshHD:MyFolder:Documents";
   DemoUpdate(folder);
   ...
}
```

The Memory Functions

IAMalloc

Input

size_t size amount of memory required

Output

void*

Common Practices in IAT

IAFree

Input

void* object
The item whose memory is to be freed.

IAMallocSized

Input

size_t size

Output

void*

Notes

A sized version of IAMalloc. Use when you know the size at free time.

IAFreeSized

Input

void* object
 The object to be deleted
size_t size
 The size of the memory to be freed

IAMallocArray

Input

type the type of the object in the array length The number of objects in the array

Common Practices in IAT

Output

void*

Notes

This is a macro which will allocate the memory for sizeof(type) * length.

WARNING

Do not use this function if the class contains virtual members, or if the default constructors do anything.

Use IAFreeArray to free the memory.

Usage

byte* name = IAMallocArray(byte, len + 1);

IAFreeArray

Input

void* object the array to be freed

Notes

A macro that frees memory allocated by IAMallocArray.

IAMallocArraySized

Input

type	the type of the item in the array
length	the number of items in the array

Output

void*

Common Practices in IAT

Notes

A sized version of IAMallocArray; use when you know the size at free time. See IAMallocArray.

IAFreeArraySized

Input

void* object the array to be freed

Notes

See IAMallocSized and IAMallocArray.

IAMallocStruct

Input

structure the structure to be allocated

Output

void*

Notes

This is a macro that does an IAMallocSized() allocation of a structure. See IAMallocSized.

IAFreeStruct

Input

void* object the object to be freed type

the type of the object

Common Practices in IAT

Notes

This does an IAFreeSized of the structure. Used with IAMallocStruct

Base Classes

IAStruct and IAObject are base classes that serve as the parent for almost every IAT class or structure. They do this to allow:

- the use of IAMalloc and IAFree functions for new and delete functions
- the prevention of a copy constructor; IAT does not support copy constructor due to problems with C++; the base class defines a nil constructor in private to prevent creation.

Glass IAObject

Header: IACommon.h

Hierarchy

A public subclass of IAStruct. See "IAStruct" on page 4-11. The base class of almost every IAT class.

Description

A class created to ensure the use of IAMalloc and IAFree for the new and deletion operators, ensure the presence of a virtual destructor, and ensure that no copy constructor exists for any of its subclasses.

Public Member Functions

constructor

destructor

Virtual.

Common Practices in IAT

operator delete

Input		
	void* object	
	the item to be deleted	
	size_t type	
	the type of the object to be deleted	
Output		
	void*	
Notes		
	Calls IAFreeSized(object, size).	
operator ne	2W	
Input		
	size_t type	
	the type of the object to be created	
Output		
	void*	
	the object	
Notes		
	Calls IAMallocSized(size).	
IAStruct		Class
		ାଣ୍ଡର
	Header: IACommon.h	
Hierarchy		
	The base class of almost every IAT class.	

Common Practices in IAT

Description

A class created to ensure the use of IAMalloc and IAFree for the new and deletion operators.

Functions

operator delete

Input

void* object the item to be deleted

Output

void*

Notes

Calls IAFree(object).

operator new

Input

size_t size
 the type of the object to be created

Output

void* the object

Notes

Calls IAMalloc(size).

Common Practices in IAT

Deletion of Allocated Memory

C++ does not ensure that memory is deleted when the stack is unwound, such as when exceptions are thrown. IAT provides utility classes that can be used to ensure that any IAObject or other item allocated with the IAMalloc() functions is deleted when an exception is thrown.

IADeleteOnUnwind

Header: IACommon.h

Hierarchy

Base Class.

Description

A class that ensures the destruction of a pointer to an IAObject when an exception is thrown. This should be constructed following the creation of a pointer.

Public Member Data

IAObject* object The created object which is to be destroyed.

Public Member Functions

constructor

Input

IAObject* object

Usage

IATokenStream* ts =

analysis.MakeTokenStream(corpus.GetDocText(&doc));
IADeleteOnUnwind delTs(ts);

Common Practices in IAT

destructor

Class IADeleteArrayOnUnwind

Header: IACommon.h

Hierarchy

Base Class.

Description

A class that ensures the destruction of an array allocated with IAMallocArray when an exception is thrown. This should be constructed following the creation of an array. See also IADeletePointerArrayOnUnwind, which should be used for an array of pointers to IAObjects.

Public Member Data

void* array

The created array which is to be destroyed.

Public Member Functions

constructor

Input

void* array

Usage

DocID* docIDBases = IAMallocArray(DocID, indexCount); IADeleteArrayOnUnwind delDocIDbases(docIDBases);

Common Practices in IAT

destructor

IADeletePointerArrayOnUnwind

Header: IACommon.h

Hierarchy

Base Class.

Description

A class that ensures the destruction of a array of pointers to IAObjects when an exception is thrown. This should be constructed following the creation of the array.

Public Member Data

IAObject** array The created array which is to be destroyed. uint32 length

The number of items in the array

Public Member Functions

constructor

Input

IAObject** array The created array which is to be destroyed. uint32 length

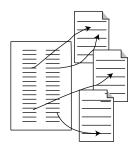
The number of items in the array

Usage

Class

Common Practices in IAT

destructor



Choosing an Index Type 3 Index Types Currently Available 4 Comparison of Searches Available 5 Index Size vs. Speed 7 **Common Operations** 8 8 Creating an Index Establishing an Existing Index 11 Updating an Index 14 Iterating Through the Documents in an Index 19 Merging Indexes 20 Compacting an Index 22 Index Class Category Reference 23 Header Files in the Index Category 23 **Class Specifications** 25 DocInfo 25 FreqPosting 27 FreqPS 29 31 FreqTerm IAIndex 31 IAIndexTypes 43 InVecIndex 45 InvertedIndex 46 TermIndex 49

TermInfo 59 TFComponent 63 TFVector 63 VectorDocInfo 66 VectorIndex 67 Class Utilities 72 Typedefs 74 Extern Data 76 77 Constants Index Exceptions and Error Handling 78

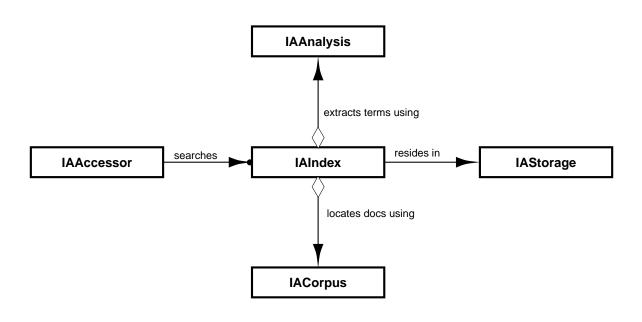
Index Category

The index is the heart of the IAT classes. The index uses the corpus to locate documents and extract their text, gives it to the analysis to extract terms, and builds and stores the mappings of terms to documents.

Once an index is created it can be searched. Searches can be alone or with other indexes.

Figure 5-1 shows the abstract class, IAIndex, and its major relationships.

Figure 5-1 An overview of an index

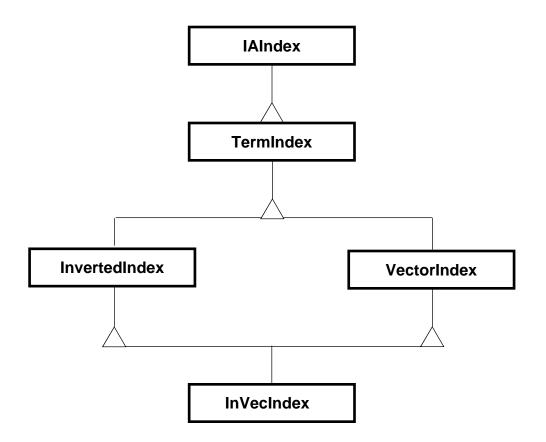


Choosing an Index Type

Designers optimize the content and organization of an index to allow it to perform select functions efficiently. Different types of indexes exist to allow optimal performance of different functions. You should choose the appropriate index to deliver the best performance for the primary usage of the index.

Index Category

Figure 5-2 Index inheritance tree



Index Types Currently Available

As shown in Figure 5-2, the current implementation of IAT has these types of indexes:

- term index (TermIndex), contains the primary structures and operations of any index containing terms. While instantiable, it functions primarily as a base class
- inverted index(InvertedIndex), which indexes each term to the documents in which it occurs
- vector index (VectorIndex), which maps each document to its terms
- inverted and vector index (InVecIndex), which stores a combination of the information found in inverted and vector indexes

For most uses of an index for ranked searching, your choice is between an inverted index or an inverted and vector index. The vector index, alone, is used primarily for measuring similarity between sets of documents.

When you choose an index type you are making a trade-off between functionality, the time it takes to build an index, and the space the indexes occupy.

Comparison of Searches Available

Inverted Index

An inverted index allows a rapid search by a term; that is, given a term, it will have the location of all documents in the index that contain the term (see Figure 5-3). An inverted index also stores how many documents have a given term, the size of the document, and how frequently the term appears in the document. This allows ordering of the documents by how frequently the terms appear compared to the size of the document, that is, it allows the use of a statistically-based ranking system.

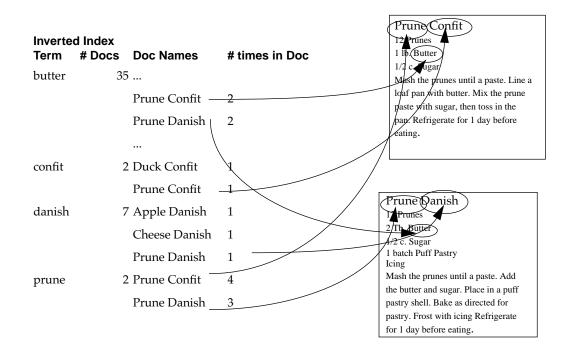


Figure 5-3 An inverted index

These questions could be rapidly answered based on an inverted index of a recipe collection:

- how many recipes contain cheddar cheese?
- list the recipes containing cheddar cheese
- which terms are used most often in this collection of recipes?
- which recipes uses some combination of cheddar cheese, mushrooms, and white wine?
- which recipe in this collection is closest to this example recipe?

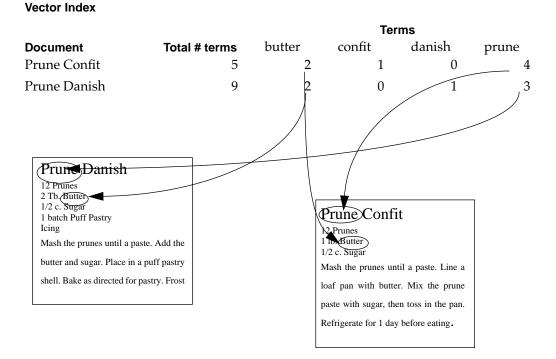
Index Category

The time it takes to search a collection with an inverted index is proportional to the number of terms in the query, and, to a lesser extent, the total number of terms used by all documents in the collection.

Vector Index

A vector index records the terms in each document (see Figure 5-4). It computes how often terms occur in a single document relative to the distribution of terms over the collection. The vector index provides the data and functions to allow efficient comparison of two documents so you can judge how close they are in content. This index might be used to route messages into the sub-collections they match best; for example, a random set of recipes could be organized into groups with similar ingredients.

Figure 5-4 A vector index



Although you can do other searches with just a vector index, it is typically slower than using an inverted index as each vector must be read. The time to search is proportional to the number of documents in the collection.

Inverted Vector Index

Unless index space is a particular concern, you will generally want to use an inverted vector index. This will speed up certain powerful operations such as relevance feedback (also known as query-by-example or similarity search), in which the application asks the IAT to find "documents like this one." In the case of the RecipeSwap, for example, Irina uses this feature to find recipes similar to the newest one (when checking for potential duplicates).

An inverted index can also perform relevance feedback. However, it must re-analyze the text of the document in order to do so. To save this time (but at the expense of space), use an inverted vector index.

Comparison of index types for time and space

Index Type	Actual Time in Minutes	MB Per Hour	Index Space	Index Space Overhead
Inverted Index	11.18	196	5.9 MB	16.3%
Vector Index	6.83	321	6.9 MB	19.1%
Inverted Vector Index	11.03	199	10.8 MB	29.6%

Comparison of Time and Space Requirements

This table compares relative times to build the index and the amount of space the index takes for a folder and sub-folders containing about 12,000 documents. The document set occupies 36.6 MB. The indexing was done on a Power Macintosh 9500/132. Although results will vary by document content, this may give some idea of the trade-offs involved.

Note

Table 4-1

The documents were SGML-tagged articles from the Wall Street Journal, concatenated together in groups of about 100 per file. This is comparable to a typical e-mail or database application, where many documents (or records) are stored in a small number of storage files. For applications in which each document is a separate file, greater file I/O will result in substantially decreased performance.

Index Size vs. Speed

It takes much longer, proportionately, to update a very large index than to update several smaller indexes. As the size of the collection grows and memory is held constant, indexing speed will gradually decrease. For example, in one test indexing a 1 gigabyte collection, performance was about 75 MB/hr. For this reason, you may wish to build smaller indexes on partitions of your collection, and search them simultaneously.

Alternatively, you may wish to use the Merge function to consolidate several small indexes into one.

Common Operations

Creating an Index

Creating a new index requires that all items upon which it depends be created first. You must create:

- a storage in which the index will reside. See "Creating New Storage" on page 9-5.
- a corpus to organize a collection of documents and extract their text.
- an analysis for locating the terms in the documents.

This example just creates the index framework; to load the index, see "Updating an Index" on page 5-14. The example creates an index for an HFSTextFolderCorpus using a Simple Analysis.

```
CHAPTER 5
              Index Category
              Figure 5-5
                             Interaction diagram for index creation
                       aStorage
                                      anHFSTextFolderCorpus
                                                               aSimpleAnalysis
                                                                                      anInVecIndex
     MakeHFSStorage
   (vRefNum, dirID, name)
               Initialize()
                           new(HFSFolderName)
                                                               new
                                    new (aStorage, anHFSTextFolderCorpus, aSimpleAnalysis)
                                                                                 Initialize()
                Commit()
              Listing 5-1
                             Creating an index
// include Mac types for HFS-related items
```

```
#include <Types.h>
```

```
// choose a storage implementation
#include "HFSStorage.h"
```

```
// choose a corpus implementation
#include "HFSTextFolderCorpus.h"
```

// choose an analysis implementation
#include "SimpleAnalysis.h"

```
// choose an index implemenation
#include "InVecIndex.h"
```

```
// get the user information (using constants for the sake of this example)
    StringPtr name = "\precipes.index";
    StringPtr HFSFolderName = "\pMacintosh HD:Corpora:recipes";
```

Index Category

short	vRefNum =	0;
long	dirID = 0	;

- // create storage for the index
 IAStorage * aStorage = MakeHFSStorage(vRefNum, dirID, name);
 IADeleteOnUnwind delInxStorage(aStorage);
 aStorage->Initialize();
- // commit the storage to disk
 aStorage->Commit ();

Naming the Index Root Block

You can establish a block of storage and ensure the index root block is stored in this block. This allows access to the index block at another time. This may be necessary if an application needs to open this index and does not know which type of index it is. See "Establishing an Index Whose Type is Unknown" on page 5-13.

When storage is allocated, you must allocate a named IO block. Then this block id can be provided to the index constructor. See "Allocating and Deallocating Blocks of Storage" on page 9-6 for more information.

InVecIndexType is a constant indicating this is an inverted vector index.

Index Category

Listing 5-2 Differences when creating an index with a named block

// create storage for the index IAStorage* aStorage = MakeHFSStorage(vRefNum, dirID, name); IADeleteOnUnwind delInxStorage(aStorage); aStorage ->Initialize(); const char* aBlockName="INDEXROOT"; IABlockID anIABlockID=aStorage->AllocateNamedBlock(aBlockName); // create index for folder (creates corpus and analysis) InVecIndex anInVecIndex(aStorage, new HFSTextFolderCorpus(HFSFolderName), new SimpleAnalysis(),

InVecIndexType, anIABlockID);

```
anInVecIndex.Initialize();
```

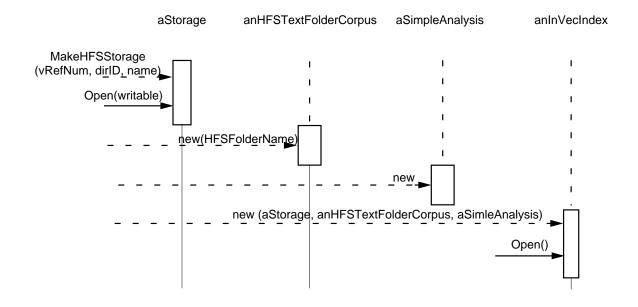
Establishing an Existing Index

To reuse a stored index, create a new index object using the same type of corpus and analysis that is in the original object and the name of the storage where the index was established. Then Open(), rather than Initialize(), this index to restore its contents. The storage must be reestablished (and opened) first. See "Opening Existing Storage" on page 9-6 for more on reestablishing storage.

This example establishes an inverted vector index with an HFSTextFileCorpus and a SimpleAnalysis. The index is established as writable, but no update has begun. To establish an index as read-only, open its storage as read only.

Index Category

Figure 5-6 Interaction diagram for establishing an existing index



```
CHAPTER 5
```

Listing 5-3 Establish an existing index

// get the user information (using constants for the same of this example)
 StringPtr name = "\precipes.index";
 StringPtr HFSFolderName = "\pMacintosh HD:Corpora:recipes";
 short vRefNum = 0;
 long dirID = 0;
 Boolean writable = true;

- // reestablish storage for the index
 IAStorage * aStorage = MakeHFSStorage(vRefNum, dirID, name);
 IADeleteOnUnwind delInxStorage(aStorage);
 aStorage ->Open(writable);
- // reestablish index for folder (reestablishes corpus and analysis)
 InVecIndex anInVecIndex(aStorage,

new HFSTextFolderCorpus(HFSFolderName), new SimpleAnalysis()); anInVecIndex.Open();

Establishing an Index Whose Type is Unknown

If you don't know which type an index is, but you do know its index root name, analysis and corpus types, you can test the root to determine the index type. See "Naming the Index Root Block," above, to create an index to a named root block.

The following code would replace the index construction in the "Establish an existing index" code, above.

```
CHAPTER 5
```

```
Listing 5-4
           Determining type of index
// get the pre-defined root block ID
   const char* aBlockName = "INDEXROOT";
   IABlockID anIABlockID = aStorage->TOC_Get(aBlockName);
// determine which index type it is
   IAIndexTypes indexTypes;
   IAIndex* index;
   IAReadIndexTypes(aStorage, anIABlockID, &indexTypes);
   switch(indexTypes.indexType) {
      case InVecIndexType:
         index = new InVecIndex(aStorage,
               new HFSTextFolderCorpus(HFSFolderName),
               new SimpleAnalysis(),
               indexTypes.indexType, anIABlockID);
         break;
      case InvertedIndexType:
         index = new InvertedIndex(aStorage,
               new HFSTextFolderCorpus(HFSFolderName),
               new SimpleAnalysis(),
               indexTypes.indexType, anIABlockID);
         break;
      case VectorIndexType:
         index = new VectorIndex(aStorage,
               new HFSTextFolderCorpus(HFSFolderName),
               new SimpleAnalysis(),
               indexTypes.indexType, anIABlockID);
         break;
      default:
         //throw exception
         IAAssertion(false,"index type invalid", 'VIIV');
   }
```

Updating an Index

There are two main ways to update an index:

- ensure it is synchronized with its corpus by using the Update() function to apply any changes to its corpus
- individually add or delete documents

Index Category

No matter which means of updating you use, you must first ensure the index is established and writable. This means it must be created and initialized (see "Creating an Index" on page 5-8) or re-established from storage that has been opened as "writable" (see "Establishing an Existing Index" on page 5-11). Following the update, you must commit the storage to ensure the changes are stored in persistent storage.

Synchronizing an Index to the Corpus

The corpus maintains the collection of documents that is indexed in the index. If changes have been made to this collection, the index may no longer reflect the corpus. For example, if the index was for an HFSTextFolderCorpus, documents may have been added or deleted from the corpus, or a documents text may have changed, without any change to the index. The index would no longer be synchronized with its corpus.

You can ensure an index matches its corpus by using the Update() function of the index. This function depends on having a corpus with an iterator, that is, one which can provide a list of each document in the corpus.

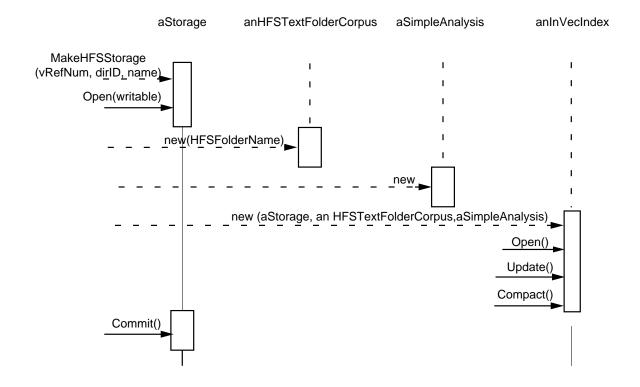
This function will:

- remove any documents from the index that are no longer found in the corpus
- add any documents to the index that are in the corpus but not in the index
- re-analyze any documents that have been modified since the last index update.

If a new filter has been added to an analysis (for example, more stop words) this update will ensure every document has been reanalyzed to match that filter.

```
CHAPTER 5
```

Figure 5-7 Interaction diagram of an update to match the corpus



Listing 5-5 An example of updating an index to match its corpus

- // establish the index in storage (see above)
- // update index to match corpus and re-analyze all docs
 anInVecIndex.Update();
- // take care of changes caused by possible deletions
 anInVecIndex.Compact();
- // commit the changed storage to disk
 aStorage->Commit();

Updating by Individual Document

You may wish to update an index without completely matching a corpus. For example, a user may "touch" just those documents to be added, deleted, or re-analyzed.

Note

If your corpus class has a document iterator, and you add or delete a document from the index, you must also, separately, add or delete the document from the corpus.

AddDoc(IADoc*) and DeleteDoc(IADoc*) allow individual updates. After a call to AddDoc, the index takes responsibility for the IADoc object passed in and will delete it at destruct time. (This is not the case for DeleteDoc.)

After a number of insertions and deletions, Flush() must be called to make the changes permanent in the index.

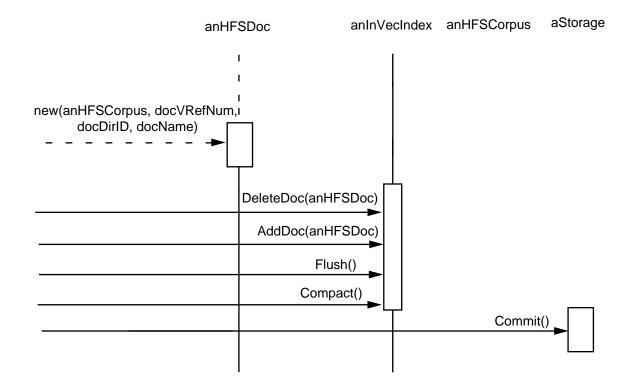


Figure 5-8 Interaction diagram for individual update

Listing 5-6 Updating individual documents

// get the user information (using constants for the same of this example)
 StringPtr name = "\precipes.index";
 StringPtr HFSFolderName = "\pMacintosh HD:Corpora:recipes";
 short vRefNum = 0;
 long dirID = 0;
 Boolean writable = true;

- // get the new document information
 StringPtr docName = "\pInsertMe";
 short docVRefNum = 0;
 long docDirID = 0;
- // create storage for the index
 IAStorage * aStorage = MakeHFSStorage(vRefNum, dirID, name);
 IADeleteOnUnwind delInxStorage(aStorage);
 aStorage->Open(writable);
- // create the corpus
 HFSCorpusanHFSCorpus(HFSCorpusType);
- // create the HFS Doc
 HFSDoc *anHFSDoc =
 new HFSDoc(&anHFSCorpus, docVRefNum, docDirID, docName);
- // create index for folder (creates analysis)
 InVecIndex anInVecIndex(aStorage, &anHFSCorpus, new SimpleAnalysis());
 anInVecIndex.Open();
- // do individual updates (iterate if multiple documents)
 - // add or delete it anInVecIndex.AddDoc(anHFSDoc);
- // complete the update
 anInVecIndex.Flush();
- // commit the storage to disk
 aStorage->Commit ();
 printf ("Successful Completion\n");

Functions for Updating

These functions exist for individual updates. See the reference for these functions in "IAIndex" on page 5-31 for more information.

AddDoc DeleteDoc IsDocIndexed RenameDoc

Note

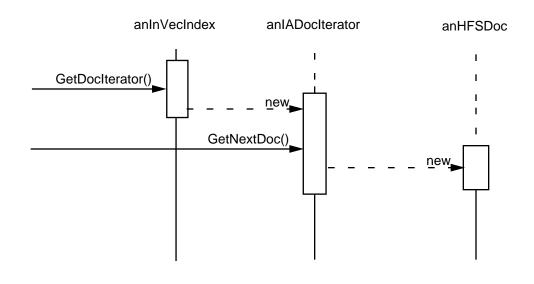
If you want to re-analyze a document that is in the index (perhaps because it has changed), you should first delete it from the index and then add it back. The document will be re-analyzed and the index updated.

Iterating Through the Documents in an Index

There may be a need to list all documents found in an index, or to provide each document to another task. This can be done with an index iterator.



Interaction diagram for iterating through an index



Listing 5-7 Iterating through an index

Merging Indexes

Two or more indexes may be merged into a single index using the merge member function. This function requires several 100k/index and needs twice the disk space during the merge.

Merges are about ten times faster than building an index, and as noted before, building large indexes takes proportionally more time than building small ones. Because of this, you may wish to build several small indexes and then merge them rather than build one very large one.

Ensure these things before you merge indexes:

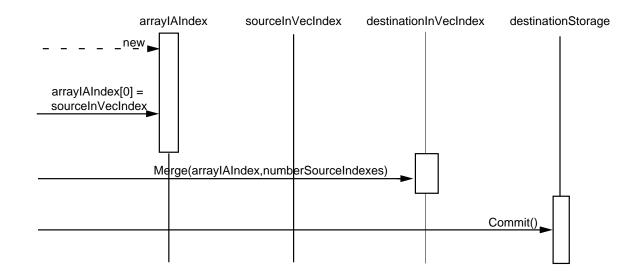
- the indexes have the same type of corpus and analysis
- no document is indexed in more than one of the indexes
- there is sufficient disk space to do the merge
- the indexes are not currently being updated.

Indexes must be in storage and opened before they can be merged. You may wish to open the storage of the source indexes as read-only to save memory.

If a document is present in more than one of the indexes, the merge operation will throw an exception with code IndexDocAlreadyIndexed ('VIAI').

```
CHAPTER 5
```

Figure 5-10 Interaction diagram for a merge



Listing 5-8 Merge a source index to a destination index

```
// establish the indexes as writable
// delete duplicates from source
   // make an iterator
     IADocIterator* anIADocIterator = sourceInVecIndex.GetDocIterator();
     uint32 docCount = sourceInVecIndex.GetDocCount();
     printf ("%lu documents in the source index before n, docCount);
     HFSTextFolderDoc* anHFSDoc;
   // find dupes and delete them until source exhausted
     while(anHFSDoc = (HFSTextFolderDoc*)anIADocIterator->GetNextDoc()) {
            if (destinationInVecIndex.IsDocIndexed(anHFSDoc)) {
               sourceInVecIndex.DeleteDoc(anHFSDoc);
               PrintDocName(anHFSDoc);
              printf ("is duplicated in destination index\n");
            }
      }
         docCount = sourceInVecIndex.GetDocCount();
         printf("%lu documents in purged source\n", docCount);
      // flush the changes
```

```
CHAPTER 5
     Index Category
      sourceInVecIndex.Flush();
      sourceInVecIndex.Compact();
// do the actual merge
  docCount = destinationInVecIndex.GetDocCount();
  printf ("%lu documents in the index before\n", docCount);
   // create the array of indexes
      const uint32 numberSourceIndexes = 1;
      IAIndex* anIAIndexArray[numberSourceIndexes];
      anIAIndexArray[0] = &sourceInVecIndex;
   // do the merger
     printf("Merging\n");
      destinationInVecIndex.Merge(anIAIndexArray, numberSourceIndexes);
  docCount = destinationInVecIndex.GetDocCount();
  printf("%lu documents in the index after merging\n", docCount);
```

Compacting an Index

When a document is deleted from an InvertedIndex using DeleteDoc, the function marks the document as deleted and prevents the access to the document; the function does not actually delete the references to the documents and those terms it uses exclusively. Because of this, after many deletions, the index may contain unused information. You should periodically compact the index to remove this unused information. The recommended procedure is to compact the index just before committing the storage.

WARNING WARNING

You **must** compact the index at least once before committing the storage after doing a number of deletes.

Compacting an index does not compact its storage. If you wish to regain the storage used by the deleted documents, use the storage class Compact function following the index compaction. See "Compacting Storage" on page 9-8 for more information.

Listing 5-9 Compact an index

```
// establish the index in storage
    anInvertedIndex.Open();
    anInvertedIndex.Compact();
    aStorage->Commit();
```

Index Category

Index Class Category Reference

Header Files in the Index Category

FreqPosting.h

FreqPosting

HighFreqTerms.h

FreqTerm

IAIndex.h

IAIndex IAIndexTypes IAReadIndexTypes

InVecIndex.h

InVecIndex

InvertedIndex.h

FreqPS InvertedIndex

TermIndex.h

DocInfo IDDoc IDTerm TermIndex TermInfo

TFVector.h

TFComponent TFVector

VectorIndex.h

VectorDocInfo VectorIndex

Index Category

Class Specifications

DocInfo

Class

Header: TermIndex.h

Hierarchy

Public subclass of IAOrderedStorable. See "IAOrderedStorable" on page 10-14.

Description

DocInfo is the relationship between the index and a document within the index.

Relationships

DocInfo contains IADoc

One doc info contains one IADoc.

Clients

See "FreqPosting maps to DocInfo" on page 5-28.

Public Member Functions

constructor()

constructor(IADoc* document, DocID docID)

Input

IADoc*The document.DocIDThe ID for the document.

Index Category

destructor

Deletes the document.

DeepCopy

See"IAStorable.DeepCopy" on page 10-28.

Equal

See"IAOrderedStorable.Equal" on page 10-15. DocInfo equals another DocInfo if the doc equals the other doc.

GetDocID

Access method for DocInfo member data.

Output

DocID id The identification number of the document within the index.

GetDocument

Access method for DocInfo member data.

Output

IADoc* doc A pointer to the indexed document.

GetDocumentLength

Access method for DocInfo member data.

Index Category

Output

DocLength length The total number of indexed terms in the document.

LessThan

See "IAOrderedStorable.LessThan" on page 10-16. DocInfo is sequenced by its doc member data.

Restore

See"IAStorable.Restore" on page 10-28.

SetDocument

Access method for DocInfo member data.

Input

IADoc* doc The document object.

Store

See "IAStorable.Store" on page 10-30.

StoreSize

See "IAStorable.StoreSize" on page 10-29.

FreqPosting

Struct

Struct Header: FreqPosting.h

Description

Represents an occurrence of a term in a document. FreqPosting is the relationship between a term and an indexed document in which it occurs. See Figure 5-13 on page 5-47.

Relationships

FreqPosting maps to DocInfo

One frequency posting maps to one doc info.

This is done by carrying the DocID, a unique identifier of DocInfo.

Clients

See "FreqPS contains FreqPosting" on page 5-30.

Public Functions

constructor

constructor(DocID docID, DocLength numberTerms)

Input

DocIDThe ID of the documentDocLengthThe number of terms in the document

GetDocID

Access method for FreqPS member data.

Index Category

Output

DocID

The identification number of the document in which the term occurred.

GetFreq

Access method for FreqPS member data.

id

Output

DocLength freq The number of times the term occurred in the document.

StoreSize()

Output

IABlockSize

The size of the blocks used to store postings

StoreSize(FreqPosting* previous)

Input

FreqPosting* previous The last posting stored

Output

IABlockSize The size of the output block used.

FreqPS

Header: InvertedIndex.h

Hierarchy

Base Class.

Index Class Category Reference Confidential — do not redistribute. ©1996, 1997 Apple Computer, Inc. 3/12/97

Description

FreqPS accesses the postings for a term in an inverted index from the storage provided. It provides a stream from which FreqPostings can be retrieved.

Relationships

FreqPS contains FreqPosting

One FreqPS may contain many frequency postings.

Clients

See "InvertedIndex gets (by Term) FreqPS" on page 5-48.

Public Member Functions

constructor

Input

InvertedTermInfo*		
	A pointer to the termInfo for the term to be posted.	
BitArray*	An array of deleted documents. Used to ensure those not physically deleted yet are not given as postings.	
IAStorage*	The storage in which to place the postings. Storage must be open.	

destructor

Next

Input

FreqPosting* Returns the address of the next posting in this slot.

 CHAPTER 5

 Index Category

 Output

 bool
 True if one returned, false if not.

 Description

 Copies the next FreqPosting from the stream into the provided FreqPosting. Returns NULL at the end of the stream.

 Usage

 for (bool go = fps->Next(&posting); go ; go = fps->Next(&posting))

 FreqTerm

 Struct

Header: HighFreqTerms.h

Data

uint32	freq The number of times the term appears.
IATerm*	term The term.

IAIndex

Class

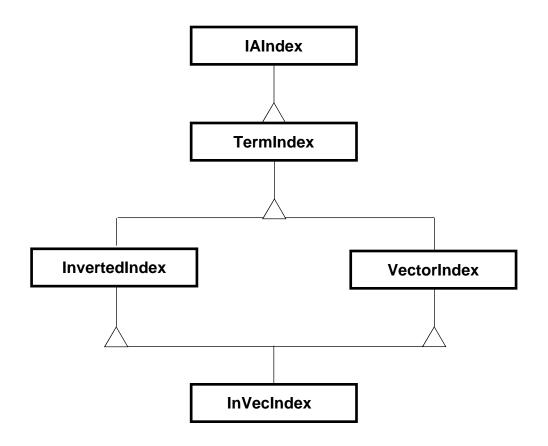
Heading: IAIndex.h

Hierarchy

Abstract base class.

Index Category

Figure 5-11 Index hierarchy



Description

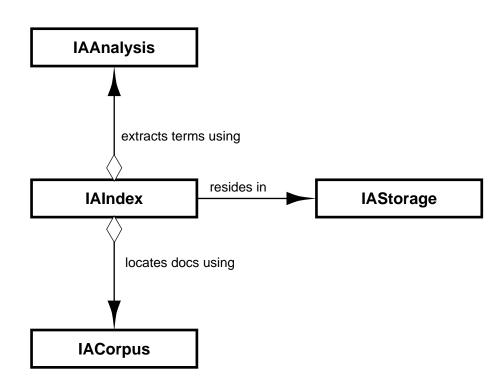
IAIndex is the base class of all the index classes. It controls the establishment of a corpus, and the location of terms through analysis. It manages the storage for the index, corpus, and analysis used.

The relationships with the analysis and corpora are stored in the index root block. This block is stored upon Initialize() and FinishUpdate(). It is restored on an open. Subclasses can add information to this root block by implementing the protected functions RootSize(), StoreRoot() and RestoreRoot().

Index Category

Relationships





IAIndex locates docs using IACorpus

One index contains one and only one corpus.

IAIndex locates terms using IAAnalysis

One index contains one and only one analysis.

IAIndex is stored in IAStorage

One index is stored in one storage for its root, but allocates and stores items in many storages internally.

Public Member Functions

constructor

Input

IAStorage*	storage A pointer to the storage in which to place the index.
IACorpus* (corpus A pointer to the associated corpus.
IAAnalysis	* analysis A pointer to the analysis to be used to extract terms.
uint32	indexType The index type constant.
IABlockID	indexRoot The block id of the root. Default is nil; the root will be allocated if not defined.

destructor

Virtual Deletes corpus and analysis.

AddDoc

Pure virtual.

Input

IADoc* document A pointer to the IADoc for the document that is to be added to the index.

Description

Adds a document to the index. Also passes control of the IADoc object to the index. The IADoc will be deleted automatically when the index is deleted.

WARNING WARNING

AddDoc assumes the document does not already exist in the index. If you are not sure if the document has been indexed, use IsDocIndexed() to check. If you wish to replace the previous index information for a document that has changed, you must delete the document and then re-add it.

Usage

anIAindex.AddDoc(&anIADoc);

Compact

Virtual.

Attempts to compact the index; removes deleted items.

WARNING

If documents have been deleted, the index must be compacted before storage is committed.

Usage

anIAIndex.Compact();

DeleteDoc

Pure virtual.

Input

IADoc* document A pointer to the IADoc for the document that is to be removed from the index.

Description

Marks a document as deleted. Prevents reporting of postings to this document.

Usage

anIAndex.DeleteDoc(&anIADoc);

Index Class Category Reference Confidential — do not redistribute. ©1996, 1997 Apple Computer, Inc. 3/12/97

Index Category

Notes

Does not delete the caller's IADoc from memory.

Flush

Virtual.

Flushes all changes and disables further changes. Typically called just before aStorage->Commit().

Usage

anIAndex.Flush();

GetAnalysis

Access method for IAIndex member data.

Output

IAAnalysis*analysis A pointer to the analysis used to extract terms.

GetCorpus

Access method for IAIndex member data.

Output

IACorpus* corpus A pointer to the corpus used to interface with the physical documents.

GetDocCount

Pure virtual.

```
CHAPTER 5
```

Output

```
uint32 numberDocuments
The total number of documents indexed.
```

Usage

GetDocIterator

Pure virtual.

Output

IADocIterator* A pointer to an iterator over the documents indexed.

Description

Returns an iterator over all the documents indexed. See IADocIterator.

Usage

IADocIterator* anIterator= anIAndex.GetDocIterator();

GetDocIterator(IADoc* start)

Pure virtual.

Input

IADoc* start

A pointer to the IADoc of the document that you wish to be the first in the series accessed by the iterator.

Output

IADocIterator*

A pointer to an iterator over the documents indexed. Iterator is positioned at IADoc if it exists in the index. If not, it is positioned at the document which would logically follow that doc should it exist.

Index Class Category Reference Confidential — do not redistribute. ©1996, 1997 Apple Computer, Inc. 3/12/97

Usage

IADocIterator* anIterator = index.GetDocIterator(startDoc);

GetIndexRoot

Access method for IAIndex member data.

Output

IABlockID indexRoot The block ID of the index root storage block.

GetIndexType

Access method for IAIndex member data.

Output

uint32 indexType A constant that indicates which type (e.g., inverted) of index this is.

GetIndexTypes

Input

IAIndexTypes* types The struct of the type codes for the index.

Description

Accesses the types (storage, corpus, etc.) of an index. May be called at any time. See "IAIndexTypes" on page 5-43.

Usage

IAIndexTypes types; GetIndexTypes(&types);

Index Category

GetMaxDocumentSize

Access method for IAIndex member data.

Output

uint32 maxDocSize The current maximum document size.

Notes

See SetMaxDocumentSize().

GetQueryAnalysis

Virtual.

Description

Gets the IAAnalysis to be used for processing queries on this index. If a preferred analysis has been set (by SetPreferredAnalysis), then it will be returned. If a preferred analysis has not been set, than GetQueryAnalysis will default to whatever analysis was specified at index construction.

Output

IAAnalysis*analysis A pointer to the analysis to be used for processing queries.

GetPreferredAnalysis

Access method for IAIndex member data.

Output

IAAnalysis*analysis A pointer to a preferred analysis.

Index Category

GetStorage

Access method for IAIndex member data.

Output

IAStorage* storage A pointer to the storage for the index, corpus, and analysis blocks.

Initialize

Virtual.

Description

Initializes a new empty index in a new empty storage.

Usage

anIAIndex.Initialize();

IsDocIndexed

	Pure virtual.	
Input	IADoc* doc	A pointer to the IADoc of the document that might be indexed.
Output	bool	True if the document is indexed; False if the document is not indexed.
Usage	anIAInde	ex.isDocIndexed(&doc);

```
CHAPTER 5
```

Merge

Pure virtual.

Input

IAIndex**	indexes
	An array containing the indexes to be merged into this index.
uint32	indexCount
	The number of indexes in the array.

Description

Merges an array of indexes into an index. The index, corpus and analysis classes must be the same for all indices. The indices must be disjoint — no documents may be indexed in more than one index. If a document is in more than one index, Merge will throw an exception with code IndexDocAlreadyIndexed ('VIAI').

Usage

destIndex.Merge(indexes, indexCount);

Open

Virtual.

Description

Opens an existing index. By default, Calls Open() on the storage, corpus and analysis. The index must have been constructed with the exact same types as that in the storage.

Usage

anIAndex.Open();

RenameDoc

Pure virtual.

Index Category

Input

IADoc*	oldName A pointer to the IADoc containing the old name.
IADoc*	newName A pointer to a new IADoc containing the new name.

Description

Updates the indexes references to an (unchanged) document. Only the names need be present in the IADocs. The new name must not already exist in the index. The index must be opened for update.

Usage

anIAIndex.RenameDoc(oldDoc, newDoc);

SetMaxDocumentSize

Access method for IAIndex member data.

Input

uint32

maxDocSize
The number of unique words to be used as the maximum document size.

Notes

In order to prevent the potential for unbounded memory usage, indexes stop processing documents after this number of unique index terms has been reached. (Note that "unique index terms" is not the same as "unique words." For example, if a stemmer is being used, then all forms of a word with the same stem will be treated as a single unique index term.) The default is 2000. If your application will be working with very large documents, you should set this higher.

SetPreferredAnalysis

Access method for IAIndex member data.

Input

IAAnalysis* analysis An analysis to be

An analysis to be used for processing queries.

Index Category

Description

Sets the analysis module that will be used to process new queries on the index. See GetQueryAnalysis().

Usage

IAAnalysis *myNewAnalysis = new SimpleAnalysis(); anIAIndex.SetPreferredAnalysis(myNewAnalysis);

Update

Virtual.

Description

Uses the corpus iterator to add new documents and delete expired documents. Simple applications should be able to maintain an index with just this method; complex applications will need the more fine-grained control of other methods. See "Updating an Index" on page 5-14.

The index must be open, but no update may be started.

WARNING WARNING

It is the responsibility of the corpus iterator to return documents in the correct order. If documents are out of order, Update may either miss some documents that require adding, or reindex unchanged documents.

Usage

anIAndex.Update();

IAIndexTypes

Struct

Struct

Header: IAIndex.h

Index Category

Functions

constructor

Usage

IAIndexTypes types;

constructor(uint32 s, uint32 c, uint32 a, uint32 i)

Input

uint32	s The storage type.
uint32	с The corpus type.
uint32	a The analysis type.
uint32	் The index type.

Usage

Equal

Input	IAIndexType	es* other The structure of types to which this might be equal.
Output	bool	True if equal; false if not.

Index Category

Note

Null types are not considered equal.

Usage

```
if (myTypes.Equal(theirTypes)) printf("Match\n");
```

Data

uint32	analysisType;
uint32	corpusType;
uint32	indexType;
uint32	osSetType;
uint32	<pre>storageType;</pre>

InVecIndex

Header: InVecIndex.h

Hierarchy

Public subclass of both InvertedIndex and VectorIndex.

Description

This combines both inverted and vector index.

Public Member Functions

constructor

Input

IAStorage* storage A pointer to the storage in which to place the index. IACorpus* corpus A pointer to the associated corpus. IAAnalysis* analysis A pointer to the analysis to be used to extract terms.

Index Category

uint32	type = InVecIndexType The index type. InVecIndexType is a constant 'I&V2'.
IABlockID	<pre>indexRoot = NULL The block id of the root. Will create one if not supplied.</pre>

Class InvertedIndex

Header: InvertedIndex.h

Hierarchy

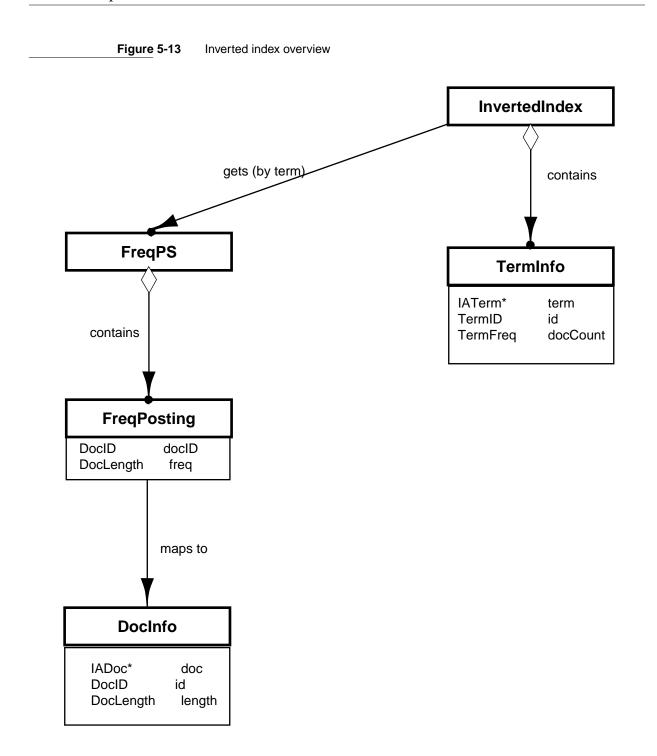
Public subclass of TermIndex. Virtual.

Description

An inverted index keeps tracks of terms and points to which documents they are in.

Index Category

Relationships



Index Category

InvertedIndex contains TermInfo

One InvertedIndex contains many TermInfo

InvertedIndex gets (by Term) FreqPS

One Inverted Index creates and gets many FreqPS, one per term.

Public Member Functions

constructor

Input

IAStorage*	storage A pointer to the storage in which to place the index.
IACorpus*	corpus A pointer to the associated corpus.
IAAnalysis	* analysis A pointer to the analysis to be used to extract terms.
uint32	type = InvertedIndexType The index type. Constant is 'Inv6'.
IABlockID	<pre>indexRoot = NULL The block id of the root. Will create one if not supplied.</pre>

destructor

Compact

See "IAIndex.Compact" on page 5-48.

Index Category

GetDeletedDocCount

Output

uint32 numberDeletedDocs The number of deleted documents since the last Compact.

Usage

uint32 numberDeletedDocs = GetDeletedDocCount();

GetFreqPostings

Input	TermInfo*	termInfo Pointer to the termInfo for the term.
Output	FreqPS *	A pointer to the frequency postings.
Usage	FreqP	S* fps = index.GetFreqPostings(ti) ;
Initialize		
	See "IAIndex	Initialize" on page 5-49.

Open

See "IAIndex.Open" on page 5-49.

TermIndex

Header: TermIndex.h

Class

Index Category

Hierarchy

Public subclass of IAIndex.

Description

A term index is a general abstraction of any index which maintains a relationships between terms and documents. It contains the general structures and functions for creating and maintaining these indexes. TermIndex, although instantiable, serves as the base class for InvertedIndex and VectorIndex.

Public Member Functions

constructor

Input

IAStorage*	storage A pointer to the storage in which to place the index.
IACorpus*	corpus A pointer to the associated corpus.
IAAnalysis	* analysis A pointer to the analysis to be used to extract terms.
uint32	type = TermIndexType The index type. Constant is 'Ter2'.
IABlockID	indexRoot = NULL The block id of the root. Will create one if not supplied.

destructor

AddDoc

See "IAIndex.AddDoc" on page 5-34.

Index Category

AddDoc(IADoc* document, DocID* returnID);

Input

IADoc* document A pointer to document to add.

Input/Output

```
DocID* returnID
The document id; AddDoc assigns this and returns its address here.
```

Description

The same as AddDoc(IADoc* document), except the document ID is returned. Must have a StartUpdate before calling.

DeleteDoc

See "IAIndex.DeleteDoc" on page 5-35.

Flush

See "IAIndex.Flush" on page 5-36.

GetDocCount

Output

DocID

The number of documents in the index.

Usage

totalDocCount += i[j]->GetDocCount();

GetDocInfo

Input IADoc* document The pointer to the document whose information is needed. bool ignoreError = false If false, will throw an Invalid document exception if the doc info is not found. If true, DocInfo will be nil if no info found. Output DocInfo* Usage Value

DocInfo* info = GetDocInfo(doc, true);

GetDocInfoIterator

Output

IAOrderedStorableIterator* Pointer to an iterator over the set of document information.

Usage

IAOrderedStorableIterator* docs = index.GetDocInfoIterator();

GetDocInfoIterator(IADoc* start);

Input		
	IADoc*	start Pointer to an IADoc containing the document name at which you wish this iterator to start.
Output	IAOrderedS	torableIterator* Pointer to an iterator over the set of document information.
5-52		tegory Reference not redistribute. ©1996, 1997 Apple Computer, Inc. 3/12/97

Index Category

Description

Same as GetDocInfoIterator, only the iterator will be positioned at the DocInfo for the input document and continue from there. If the document is not found in the set, the iterator will be positioned at the document which would logically follow this one.

GetDocIterator

See "IAIndex.GetDocIterator" on page 5-37.

GetDocIterator(IADoc* start)

See "IAIndex.GetDocIterator(IADoc* start)" on page 5-37.

GetFlushProgressData

Access method for TermIndex member data.

Output

void*

pdata A pointer to a the item whose progress is being reported.

GetFlushProgressFn

Access method for TermIndex member data.

Output

FlushProgressFn*flushProgressFn A pointer to the function used for progress callbacks.

GetFlushProgressFreq

Access method for TermIndex member data.

```
CHAPTER 5
```

Output

clock_t flushProgressFreq The number of clock ticks between progress reports. Uses ANSI clocks_per_sec.

GetIDDoc

Input	DocID id	The id of the document.
Output	IADoc*	The IADoc for the document.
Notes	The index must document ID o	st be open. This function will fail with an Invalid Doc ID exception if the does not exist.
Usage	StringDo	<pre>bc* doc = (StringDoc*)index.GetIDDoc(posting.docID);</pre>

GetIDTerm

Input	TermID	id The id of the term.
Output	IATerm*	The IATerm for the term.
Notes	The index mus term ID does r	at be open. This function will fail with an Invalid Term ID exception if the not exist.
5-54		egory Reference not redistribute. ©1996, 1997 Apple Computer, Inc. 3/12/97

```
CHAPTER 5
```

Usage

IATerm* term = index.GetIDTerm(component->termID);

GetMaxDocID

Output	
	DocID The next available document ID.
Notes	This is also used as the maximum count; that is the largest number of documents including those which have been deleted but not actually physically purged.
Usage	
	DocID max = index->GetMaxDocID()
GetMaxTer	mID
GetMaxTer	mID
GetMaxTer Output	TermID The next available term ID.
	TermID
	TermID

Usage

TermID maxTermID = index->GetMaxTermID();

Index Category

GetTermCount

Output

TermFreq

The number of terms in the index.

GetTermInfo

Input	IATerm*	term The pointer to the term whose information is needed.
Output	TermInfo*	Pointer to the term information.
Notes	The index mu exist.	ist be open. This will fail with an invalid term exception if the term does not
Usage		o* i = indices[j]->GetTermInfo(entry->term);
GetTermIr	folterator	
Output	IAOrderedS	torableIterator* iterator Pointer to an iterator over the set of term information.

Usage

Index Category

GetTermInfoIterator(IATerm* start);

Input	IATerm* The term at which the iterator should be positioned.
Output	IAOrderedStorableIterator* Pointer to an iterator over the set of term information.
Description	Same as GetTermInfoIterator() except the iterator will be positioned at the input term. If this term is not in the set, the iterator will be positioned at the term which would logically follow.
Initialize	
	See "IAIndex.Initialize" on page 5-40.

IsDocIndexed

See "IAIndex.IsDocIndexed" on page 5-40.

Merge

See "IAIndex.Merge" on page 5-41.

Open

See "IAIndex.Open" on page 5-41.

Index Category

RenameDoc

See "IAIndex.RenameDoc" on page 5-41.

SetFlushProgressData

Access method for TermIndex member data.

Input

void*

pdata The item whose progress is to be reported.

SetFlushProgressFn

Access method for TermIndex member data.

Input

FlushProgressFn*fn The function to be called for progress status during AddDoc(), DeleteDoc(), and Flush().

SetFlushProgressFreq

Access method for TermIndex member data.

Input

clock_t

freq The number of clock ticks between progress reports. Uses ANSI clocks_per_sec.

Index Category

Protected Member Functions

GetBytesForUpdate

Access method for TermIndex member data.

Output

uint32	bytesForUpdate
	Number of bytes allocated for certain indexing data structures.

Notes

BytesForUpdate is an internal value used as a hint to help allocate data structures efficiently for indexing. See SetBytesForUpdate().

SetBytesForUpdate

Access method for TermIndex member data.

Input

uint32	bytesForUpdate
	Number of bytes to allocate for certain indexing data structures.

Notes

BytesForUpdate is an internal value used as a hint to help allocate data structures efficiently for indexing. The default is 1,000,000. Larger values will cause the indexing application to use more memory, but it will process changes to the index in larger chunks and therefore increase its performance.

TermInfo

Header: TermIndex.h

Hierarchy

Public subclass of IAOrderedStorable. See "IAOrderedStorable" on page 10-14.

Class

Index Category

Description

Term Info is the basic information about a term as it relates to this index.

Relationships

TermInfo contains IATerm

One termInfo contains one and only one term.

Clients

See "InvertedIndex contains TermInfo" on page 5-48. See "TFComponent maps to TermInfo" on page 5-63.

Public Member Functions

constructor()

constructor(IATerm* term, TermID termID)

Input

IATerm*	term The term.
TermID	termID The ID for the term.

destructor

Deletes the term.

Index Category

DeepCopy

See"IAStorable.DeepCopy" on page 10-28.

Equal

See"IAOrderedStorable.Equal" on page 10-15. TermInfo equals another TermInfo if the term equals the other term.

GetDocumentCount

Access method for TermInfo member data.

Output

TermFreq	docCount
	The number of documents in which the term occurs.

GetTerm

Access method for TermInfo member data.

Output

IATerm* term The term in question.

GetTermID

Access method for TermInfo member data.

Output

TermID id The ID of the term.

Index Category

LessThan

See "IAOrderedStorable.LessThan" on page 10-16. TermInfo is sequenced by term.

Restore

See "IAStorable.Restore" on page 10-28.

SetDocumentCount

Access method for TermIndex member data.

Input

TermFreq docCount The number of documents in which the term occurs.

SetTerm

Access method for TermIndex member data.

Input

IATerm* term The term in question.

Store

See "IAStorable.Store" on page 10-30.

StoreSize

See "IAStorable.StoreSize" on page 10-29.

Index Category

TFComponent

Class

Header: TFVector.h

Description

A TFComponent is the relationship between a document and a term it contains. See Figure 5-14 on page 5-69.

Relationships

TFComponent maps to TermInfo

One TF component maps to one and only one term info.

This mapping is indirect; TFComponent contains a TermID, which uniquely points to a single TermInfo.

Clients

See "TFVector contains TFComponent" on page 5-64.

Data

TermID termID The TermID TermFreq freq The frequency of that term.

TFVector

Class

Header: TFVector.h

Hierarchy

Base Class.

Description

The stream of TFComponents; the vehicle for obtaining the components of a document.

Index Class Category Reference Confidential — do not redistribute. ©1996, 1997 Apple Computer, Inc. 3/12/97

Relationships

TFVector contains TFComponent

One TFVector contains many TFComponents.

Clients

See "VectorIndex gets (by doc) TFVector" on page 5-69.

Public Member Functions

constructor(DocLength length)

Input

DocLength length The number of components in the vector.

destructor

ComponentsRead

Input

IAInputBlock* input The allocated and opened input block for the components

ComponentsSize

Output

IABlockSize

The block size used for component storage

5-64 Index Class Category Reference Confidential — do not redistribute. ©1996, 1997 Apple Computer, Inc. 3/12/97

Index Category

ComponentsWrite

Input

IAOutputBlock* output The alllocated output block for the storage

GetComponents

Access method for TFVector member data.

Output

TFComponent*components An array of TFComponents.

GetDocumentLength

Access method for TFVector member data.

Output

DocLength length The number of components in the vector (i.e. the number of unique indexed terms in the document).

SetComponents

Access method for TFVector member data.

Input

TFComponent*components An array of TFComponents.

SetDocumentLength

Access method for TFVector member data.

Input

DocLength length The number of components in the vector (i.e. the number of unique indexed terms in the document).

Class VectorDocInfo

Header: VectorIndex.h

Hierarchy

Public subclass of DocInfo. See "DocInfo" on page 5-25.

Description

DocInfo for a vector index. This allows the storage of DocInfo as a block.

Client

See "VectorIndex contains VectorDocInfo" on page 5-70.

Public Member Functions

GetVectorBlockID

Access method for VectorDocInfo member data.

Output

IABlockID vectorBlock The BlockID of the block where the vector is stored.

SetVectorBlockID

Access method for VectorDocInfo member data.

Index Category

Input

IABlockID vectorBlock The BlockID of the block where the vector is stored.

constructor()

constructor(IADoc* document, DocID docID)

Input

IADoc*	The document.
DocID	The ID for the document.

DeepCopy

See"IAStorable.DeepCopy" on page 10-28.

Restore

See "IAStorable.Restore" on page 10-28.

Store

See "IAStorable.Store" on page 10-30.

StoreSize

See "IAStorable.StoreSize" on page 10-29.

VectorIndex

Class

Header: VectorIndex.h

Index Class Category Reference Confidential — do not redistribute. ©1996, 1997 Apple Computer, Inc. 3/12/97

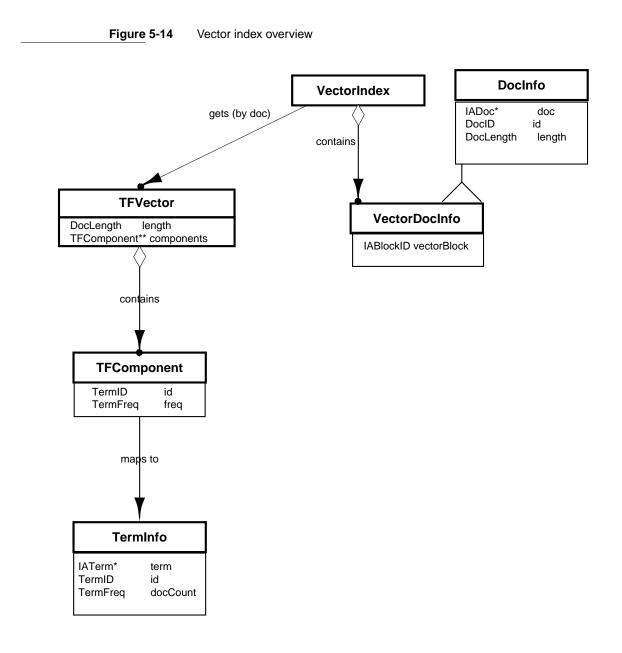
Index Category

Hierarchy

Public subclass of TermIndex. Virtual. See "TermIndex" on page 5-49.

Index Category

Relationships



VectorIndex gets (by doc) TFVector

A vector index create and gets many TFVectors, one per document.

Index Category

VectorIndex contains VectorDocInfo

One vector index contains many VectorDocInfo, one per document.

Public Member Functions

constructor

Input

IAStorage*	storage A pointer to the storage in which to place the index.
IACorpus* (corpus A pointer to the associated corpus.
IAAnalysis	* analysis A pointer to the analysis to be used to extract terms.
uint32	indexType=VectorIndexType The index type constant.
IABlockID	indexRoot The block id of the root. Default is nil; the root will be allocated if not defined.

destructor

GetTFVector

Virtual.

Input

IADoc* doc Pointer to the document.

Output

TFVector*

The vector.

Index Category

Usage

TFVector* vector = aVectorIndex.GetTFVector(di->doc);

Class Utilities

GetHighFreqTerms

Header: HighFreqTerms.h

Input

TermIndex* index A pointer to the index. uint32* nTerms The desired number of terms. Returns the actual number (n or less) found.

Output

FreqTerm* A pointer to an array of freqTerms.

Notes

Results should be freed with IAFreeArray().

Usage

FreqTerm* results = GetHighFreqTerms(&index, &resultCount);

IAReadIndexTypes

Input

IAStorage* storage A pointer to the storage in which to place the index.
IABlockID indexRoot The block id of the root.
IAIndexTypes* types A pointer to the initialized index types structure. This will be returned with the types read.

Index Category

Usage

IAIndexTypes indexTypes; IAReadIndexTypes(storage, indexRoot, &indexTypes);

Index Category

Typedefs

DocID

	A unique identifier for a document.	
Туре	TermID	
Header	TermIndex.h	
DocLength		
	The number of terms in a document	
Туре	TermFreq	
Header	TermIndex.h	
FlushProgressFn		
	<pre>FlushProgressFn(float percent void* data); the progress function to be used when building an index.</pre>	
Туре	void	
Header	TermIndex.h	

Index Category

TermFreq

The number of times a term appears in a document.

Туре

uint32

Header

TermIndex.h

TermID

A unique identifier for a term.

Туре

uint32

Header

TermIndex.h

Extern Data

extern "C"

Order function so that arrays of TFComponent can be sorted by qsort.

extern uint32TIMaxDocSize

The maximum number of tokens indexed per doc. Documents longer than this are currently truncated. Default, set in TermIndex, is 2000.

Constants

const	InvertedIndexType='Inv6' vertedIndex.h
const	InVecIndexType='I&V2' VecIndex.h
const	TermIndexType='Ter2' rmIndex.h
const	VectorIndexType='Vec4' ectorIndex.h

Index Exceptions and Error Handling

Errors That May Occur when Working with Indexes

These are errors that sometimes occur when working with indexes. IAT reports errors as exceptions. The explanations suggest possible causes of the exception in the context of working with indexes. See the exception code under its category for more detailed information.

You can tell the category of an exception by its prefix: VA: accessor, VC: corpus, VS, storage, VI, index. VTWN is a general exception code.

VCHE Validation of File Names (HFS Error)

There is no validation of the input storage and folder names. You must ensure they exist or could exist under that name in the path specified.

VIIV Incompatible Index Type

You can get this exception when you try to establish an existing index as a corpus or analysis type different from the one used in its creation.

VSPB Incompatible Corpus Type (Store Past Block End)

One way to read past the end of a block is to update an existing index that was created with a text folder corpus with a text file not in that corpus. The update will work; however, when you try to access the index after updating, you may get this error. You may only have documents within the folder for a text folder corpus.

VTWN Incomplete Index

If the index was being built under the same storage name, and that build failed, you get this exception.

Index Category

Exceptions Thrown by Index Classes

VIAI

IndexDocAlreadyIndexed. Something has been renamed to a document already in the index, or there is an attempt to merge an index with one which already contains the document name.

Header

IAIndex.h

VIAO

IndexAlreadyOpen. The Initialize or Open functions were called when the index was already initialized or open.

Header

IAIndex.h

VIDN

IndexDocNotIndexed. The document is not found.

Header

IAIndex.h

VIIV

Index Invalid. The types of an index opened from storage do not equal the types of the constructed index.

Header

IAIndex.h

VINO

IndexNotOpen. One of these functions have been called without opening or initializing the index first.

IAIndex:

- Compact
- StartUpdate

Inverted Index

Get Deleted Doc Count

TermIndex

- GetDocCount
- GetDocInfo
- GetDocInfoIterator
- GetIDDoc
- GetIDTerm
- GetMaxDocID
- GetMaxTermID
- GetTermCount
- GetTermInfo
- GetTermInfoIterator

Header

IAIndex.h



Choosing an Accessor Type 3 Query Logic 4 5 Query Analysis **Common Operations** 6 Building an Accessor 6 Answering Queries 7 Answering a Simple Ranked Query 8 Answering a Query by Example 11 Answering a Boolean Query 14 Describing a Document 16 18 Finding Related Words Accessor Class Category Reference 20 Header Files in the Accessor Category 20 **Class Specifications** 22 22 IAAccessor IAHit 26 IAProgressReport 29 InVecAccessor 32 InvertedAccessor 33

RankedAccessor 36 RankedHit 43 RankedProgress 45 RankedQueryDoc 46 TWComponent 47 TWVector 48 VectorAccessor 51 Typedefs 53 53 Constants Accessor Exceptions and Error Handling 54

This accessor category contains the classes required to access IAT indexes. Accessors can be used to search for documents in the index and get information about them. An accessor provides the means to locate documents by query or to determine which documents are similar to each other. All searches are done through an accessor.

Searches may vary based on the accessor type (Vector, Inverted, or InVec), the item used to search (a text query or one or more sample documents), and the way the query is to be interpreted (ranked or Boolean).

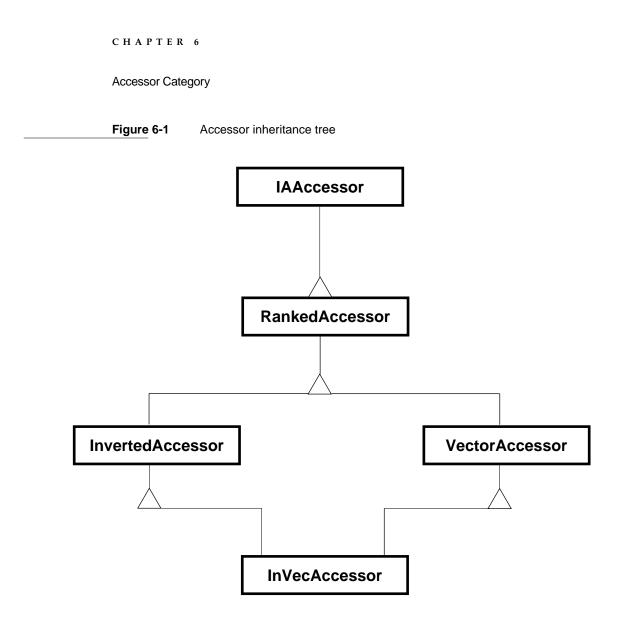
With ranked searching, the user describes his or her information need with an arbitrary list of words (which may be a sample of natural language text, or even a question), and the system determines which documents best satisfy that need. Because there is no single "right answer," the system computes a score for each potentially matching document which represents its estimated relevance. The documents are then returned with the scores, sorted from highest relevance to lowest.

With Boolean searching, users describe their information need with a logical expression consisting of words connected by the Boolean operators AND, OR, and NOT.^{*} While Boolean searching is useful for some specialized tasks, studies consistently show that users get better search results with ranked searching.

Choosing an Accessor Type

As seen in Figure 6-1, the inheritance tree for an accessor parallels that of an index. Generally you will wish to use the accessor that matches the index type used. Although you may use an inverted accessor or a vector accessor with an InVecIndex, the InVec accessor takes most advantage of the InVecIndex features.

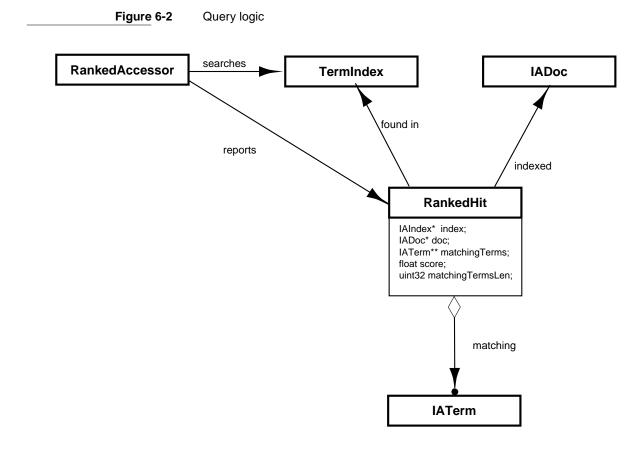
^{*} In information retrieval, the Boolean NOT operator is shorthand for BUT NOT. For example, the Boolean query "dog NOT beagle" would find all items containing the word "dog" except those also containing the word "beagle."



Query Logic

The primary work of the accessor is to search the index in answer to queries. When it does this it reports hits, which match terms to documents. Figure 6-2 shows the abstract classes used in a query.





One accessor may access many indexes. It reports an array of RankedHits in answer to a query.

Query Analysis

Queries, like documents, must be analyzed by an analysis module in order to extract the terms to be searched. By default, the query is processed using the same analysis as was used when indexing the documents. However, there may be cases where developers may want to allow their applications to offer differ analysis options at search time.

For example, a collection of documents may be indexed using an analysis that uses all the words in the text. An application may then offer the users the option of automatically removing stop words (like "the") from the query text. This would require the use of a different analysis for queries.

To use a different analysis for queries, call the IAIndex function SetPreferredAnalysis (page 5-42) after opening the index to be search with the accessor.

Accessor Category

Common Operations

Building an Accessor

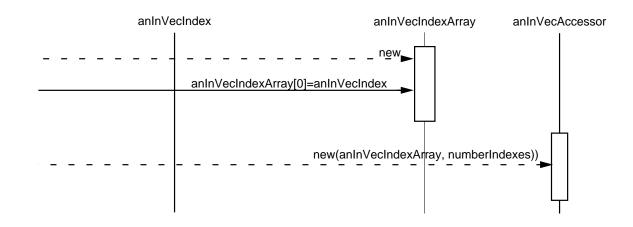
An accessor is built for a set of indexes. The indexes should be established in storage and opened (generally opened for read only access unless there is some other use than accessing them).

Note

Changing the index (by adding or deleting documents) after opening an accessor will cause the open accessor to become invalid.

The example below builds an accessor for a single index.

Figure 6-3 Interaction diagram to build an accessor



Listing 6-1 B

Build an inverted vector accessor

// establish an index in storage

// See ("Establish an existing index" on page 5-13)

// make an array of indexes to use (can be > one)
 const uint32 numberIndexes = 1;
 InvertedVectorIndex* anInVecIndexArray[numberIndexes];// make indexes
 anInVecIndexArray[0] = &anInVecIndex;

// create the accessor InVecAccessor anInVecAccessor(anInVecIndexArray, numberIndexes);

Answering Queries

Accessors are the means by which indexes can be searched. The search request takes the form of a query. There are two general types of queries against an index:

- a simple ranked query, which, given a string of text, locates individual terms in that text. The accessor then finds documents which have those terms.
- a Boolean query, which, given a Boolean expression, locates documents that satisfy that expression.
- a query by example, which, given one or more documents that have been indexed and their index, will locate the most similar documents.

Preparing for a Query

To prepare for a query, you must establish these items:

- the maximum number of documents to retrieve(numberDocs). RecipeSwap, for example, chooses to limit the number of recipes to give the patron to ten, so the number of Ranked Hits is limited to ten
- the maximum number of matching terms (numberTermsPerDoc) to show per query. Those terms which contibute most to the document being retrieved are used.

You can then establish an array for the storage of the resulting RankedHits. This array will have as many members as the maximum number of documents to list.

Reporting Progress

You may wish to have a report of progress as the search goes on. You may establish a progress reporting function and pass that address to the search. The function you develop will use the RankedProgress type as an input parameter. See "RankedProgress" on page 6-45.

You provide the frequency of progress to the query; this parameter is the number of clock_t between reports.

Note

Set a frequency of progress greater than 0. If you set the frequency of progress to zero, you will have very frequent (about 1 ms) progress reporting. This will make the accessor intolerably slow.

Listing 6-2 is an example of a primitive progress reporting function.

Listing 6-2 Report search progress

```
bool ReportQueryProgress(RankedProgress* progress, void* data) {
    #pragma unused (data)
    printf("Percent Searched: %4.1f \n", progress->percent);
    return false;
}
```

Figure 6-5

6-8

Answering a Simple Ranked Query

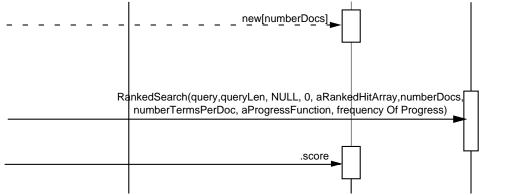
Listing 6-3 is an example of a program which parses a simple string of terms and matches that string against the terms in an inverted index. The results show which documents have any of the terms, what their score is, and which terms they contain. The terms are sorted according to how much they contributed to this document being retrieved. Figure 6-4 shows an output display of this query.

Figure 6-4 Output from a simple ranked query

Query: Swiss, spinach, onion searching: 0.0 search time: 00 hours, 00 minutes and 00 seconds. 5 hits 1.00 : spinach-pizza [spinach] 0.89 : quiche05 [spinach onion] 0.82 : quiche10 [spinach] 0.65 : quiche11 [spinach] 0.63 : quiche09 [swiss onion]



Interaction diagram for a simple ranked query



```
CHAPTER 6
```

```
Listing 6-3
                      Answer a simple ranked query
// create the accessor
// (see "Build an inverted vector accessor" on page 6-6)
   InVecAccessor anInVecAccessor(anInVecIndexArray, numberIndexes);
   anInVecAccessor.Initialize();
// set up display of results
   const
            numberTermsPerDoc = 4; // max terms to show/doc
            numberDocs = 5; // max docs to list
   const
   RankedHit* aRankedHitArray[NumberDocs];
   clock_t frequencyOfProgress = clocks_per_sec / 2; // tics btwn
// get the query and display it
   char* query = GetQuery(); // application provided function
  printf("Query: %s\n", query);
// do the search
   uint32 numberHitsFound = accessor.RankedSearch(
      (byte*)query, strlen(query),// query string and length
      NULL, 0,
                              // no query by example doc parameters
      aRankedHitArray, numberDocs, numberTermsPerDoc,// final results
      &ReportQueryProgress, frequencyOfProgress, NULL);
// report the results
```

```
DisplayResults(aRankedHitArray, numberHitsFound); // see Listing 6-4
```

```
CHAPTER 6
```

Listing 6-4 Display search results

```
void DisplayResults (RankedHit** aRankedHitArray,
                           uint32 numberHitsFound) {
   // display number of hits
      printf("%lu hits\n", numberHitsFound);
   // show the documents that hit and their relevance score
      for (uint32 i = 0; i < numberHitsFound; i++) {</pre>
         // show document name and relevance score
            RankedHit* aRankedHit= aRankedHitArray[i];
            printf("%5.2f : ", aRankedHit->GetScore());
         // see Listing 6-5 for PrintDocName.
            PrintDocName(aRankedHit->GetDocument());
         // show the top n terms/document(unless none)
            if (aRankedHit->GetMatchingTermsLen()){
               printf(" [");
               for (uint32 j = 0;
                      j < aRankedHit->GetMatchingTermsLen(); j++) {
                  printf(" %s",
                   aRankedHit->GetMatchingTerms()[j]->GetData());
               }
               printf("]");
            }
            printf("\n");
            delete aRankedHit;
      }
   return;
}
```

Listing 6-5 Get and print a document name

```
void PrintDocName(IADoc* doc) {
   uint32 docNameLength;
   char* docName = (char*)doc->GetName(&docNameLength);
   printf("%s", docName);
   delete[] docName;
}
```

Answering a Query by Example

This type of search uses one or more documents as the query. It locates other documents similar to the query documents, and scores their relevance to the sample document. The result, is a ranked list of documents found.

Similarity is measured based on matching the statistical distribution of terms in the example and hit documents. Roughly speaking, two documents will have high similarity scores if they use many of the same words.

When you have a new document and you wish to see if a similar document exists already, you must add the new document to the index before you can use it as a query. Once you have added the document to the index, you can use it to create a RankedQueryDoc. This is a pairing of the document with the index it is in. If you do not wish to keep the new document in the index, you can delete it after the search.

Figure 6-6 Sample output from a query by example

adding Mom's Chocolate Decadence flushing: 0.00 flushing: 80.00 flushing: 100.00 Mom's Chocolate Decadence searching: 0.0 searching: 50.0 searching: 121.9 into searching: 150.0 5 hits 1.00 : Mom's Chocolate Decadence [rasp choc genache decadance chambord] 0.94 : Chocolate Decadence [rasp choc genache decadance chambord] 0.18 : Hazelnut Cheesecake [paris gene min ken crust] 0.13 : Cheesecake Collection [gelatin crust tbs oreos chocolate] 0.13 : White Choc Cheesecake02 [gelatin mousse chocolate bittersweet pipe] deleting Mom's Chocolate Decadence

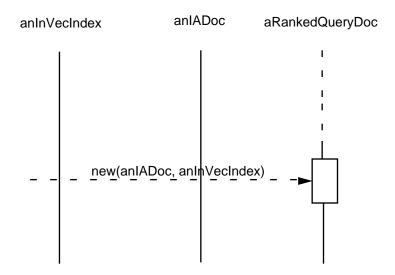
In this example, the second item has almost the same score as the first, suggesting that this is probably the same recipe as the sample document.

Note

The sample document must be in an index that is contained in the array used when constructing the accessor. If you are matching to a different index, create the accessor with both indexes.

Accessor Category

Figure 6-7 Interaction diagram for creating a RankedQueryDoc



```
CHAPTER 6
```

Sample Code for Query-by-example

```
Listing 6-6 Find documents matching example document
// Set up the example doc with its index
StringPtr docName = "\pMom's Chocolate Decadence";
HFSTextFolderCorpus* anHFSTextFolderCorpus =
        (HFSTextFolderCorpus*)recipeIndex.GetCorpus();
HFSTextFolderDoc* anEmailDoc = new HFSTextFolderDoc(
        (HFSTextFolderCorpus*)anHFSTextFolderCorpus, 0, docName, 0);
recipeIndex.AddDoc((HFSTextFolderDoc*)anEmailDoc->DeepCopy());
recipeIndex.Flush();
// Convert example doc to a RankedQueryDoc
RankedQueryDoc aRankedQueryDoc(anEmailDoc, &recipeIndex);
PrintDocName(anEmailDoc); // see Listing 6-5
printf("\n");
// Set up query results
```

```
const numberTermsPerDoc = 5; // amount to show/document
const numberDocs = 5; // top n docs to show
```

```
// Create the query structure
RankedHit* aRankedHitArray[numberDocs]; // array of hits
clock_t frequencyOfProgress = 30; // time btwn progress rpts
```

```
// Do the search
InVecAccessor anInVecAccessor(anInVecIndexArray, numberIndexes);
anInVecAccessor.Initialize();
```

```
char* query = NULL; //Null the term search parmeters
uint32 numberOfExamples = 1; //There is one sample doc
uint32 numberOfHitsFound = anInVecAccessor.RankedSearch(
    (byte*)query, strlen(query),// query is nil
    &aRankedQueryDoc, numberOfExamples,// feedback doc params
    aRankedHitArray, numberDocs, numberTermsPerDoc,// results
    &DemoRankedProgress, frequencyOfProgress, NULL);
```

```
// Report the results and remove new doc
DisplayResults(aRankedHitArray, numberOfHitsFound); // Listing 6-4
recipeIndex.DeleteDoc(anEmailDoc);}
```

Answering a Boolean Query

This type of search uses a Boolean expression as the query. It locates documents that satisfy the Boolean expression. For example, the expression "cat AND dog" would be satisfied by only those documents containing *both* the word "cat" and the word "dog." The result, as with a ranked query, is a ranked list of documents with relevance scores.

The actual characters to be interpreted as Boolean operators can be set by the application using the member functions SetBooleanAndOperator (default is '&'), SetBooleanOrOperator (default is '|'), and SetBooleanNotOperator (default is '!'). In addition, Boolean expressions can be nested, and the nesting operators can be set using the functions SetBooleanLeftFence and SetBooleanRightFence; left and right parentheses are the defaults.

Figure 6-8 Sample output from a Boolean query

accessor initialization: 00 hours, 00 minutes and 01 seconds. Query: (chocolate & cinnamon) ! liqueur searching: 0.0 search time: 00 hours, 00 minutes and 00 seconds. 5 hits 1.00 : Cinn Choc Chip Cookies 0.76 : Vegan Choc Pudding 0.75 : Chocolate Cheesecake06 0.69 : White Choc Fruitcake 0.68 : Chocolate Pecan Pudding

```
CHAPTER 6
```

Sample Code for Boolean Query

Listing 6-7 Find documents satisfying Boolean expression

```
const uint32 kMaxDocuments = 5;
```

InVecAccessor accessor(indices, nIndices);// make appropriate accessor accessor.Initialize();

RankedQueryDoc rqd1[kMaxDocuments];

printf("Query: %s\n", query);// display query

```
RankedHit* results[kMaxDocuments];// allocate array for results
uint32 resultCount = 0;
```

DisplayResults(&results, resultCount);// see Listing 6-4

Describing a Document

In addition to searching, accessors can also provide a list of words that best describe the document. You may use the GetDocTopic function for this purpose.

In this context, "best describe" means "most differentiate from other documents in the index." So, for example, if your collection of documents consists of 500 items all about Pizza, the word "pizza" would probably not be one of the words, since it does not help distinguish one document from another. Instead, you would expect to see words like "vegetarian" or "pepperoni." The terms are sorted from most to least descriptive.

Figure 6-9 Sample output from describing a document

Terms Describing Document: Ice Cream Xmas Pudding australian cherry ice rising cherries marshmallows christmas

```
CHAPTER 6
```

Sample Code for Describing a Document

Listing 6-8 Find the words that best describe a document

```
DemoAccessor accessor(indices, nIndices);// make appropriate accessor
accessor.Initialize();
IATerm* results[MaxResultCount];// allocate array for results
// For this example, get most recently added document
DocID maxID = index.GetMaxDocID();
IADoc* doc = index.GetIDDoc(maxID - 1);
IADeleteOnUnwind delDoc(doc);
RankedQueryDoc rqd(doc, &index);
uint32 resultCount = accessor.GetDocTopic(&rqd, results, MaxResultCount,
                                     &DemoRankedProgress, 30, NULL);
printf("Terms Describing Document: ");
PrintDocName(doc);
printf("\n");
for (uint32 i = 0; i < resultCount; i++) {</pre>
   IATerm* term = results[i];
   printf(" %s\n", term->GetData());
   delete term;
}
```

Finding Related Words

Accessors can also provide a list of words related to a given word.

In this context, "related to" means "commonly occurs in the same contexts." In a collection of recipes, the word "pepperoni" might have "pizza," "crust," and "sausage" as some of its related terms. The terms are sorted from most to least related.

Figure 6-10 Sample output from finding related words

accessor initialization: 00 hours, 00 minutes and 02 seconds. searching: 0.0 searching: 0.0 searching: 100.0 searching: 0.0 searching: 100.0 Terms related to: dijon mustard tblsp seed herb age honey grainy instructions vinegar

```
CHAPTER 6
```

Sample Code for Finding Related Words

```
Listing 6-9
                    Find the words related to a given wordt
// Make accessor & storage, etc -- see 6-1
InVecIndex index(storage);
index.Open();
const uint32 nIndices = 1;
InVec* indices[nIndices];// make indices
indices[0] = &index;
InVecAccessor accessor(indices, nIndices);// make appropriate accessor
accessor.Initialize();
IATerm* termResults[MaxResultCount];// allocate array for results
uint32 resultCount = accessor.GetTermsRelated(
                         (byte*)query, strlen(query),// query string
                         termResults, MaxResultCount,// result array
                         &DemoRankedProgress, 30, NULL);// progress args
printf ("Terms related to: %s\n", query);
printf("related terms:");
for (uint32 i = 0; i < resultCount; i++) {</pre>
   IATerm* term = termResults[i];
   printf(" %s\n", term->GetData());
   delete term;
}
```

Accessor Category

Accessor Class Category Reference

Header Files in the Accessor Category

IAAccessor

IAAccessor IAHit IAProgressReport

InVecAccessor

InVecAccessor

InvertedAccessor

InvertedAccessor

RankedAccessor

RankedAccessor RankedHit RankedProgress RankedQueryDoc

TWVector

TWComponent TWVector

Accessor Category

VectorAccessor

VectorAccessor IARound

Accessor Category

Class Specifications

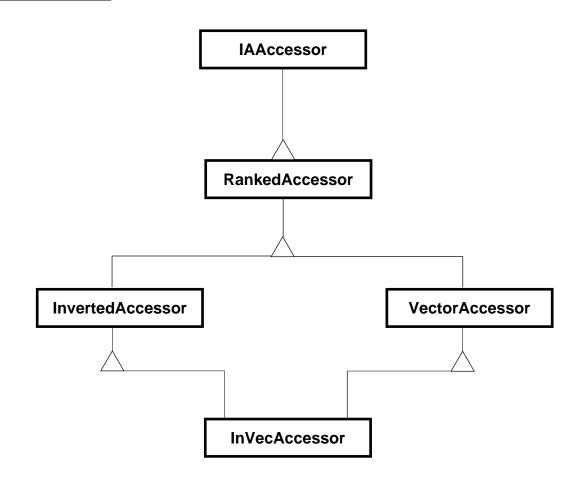
Class IAAccessor

Header: IAAccessor.h

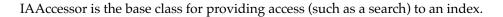
Hierarchy

Abstract Base Class.





Description



Accessor Category

Relationships

IAAccessor accesses IAIndexes

One accessor may access many indexes.

IAAccessor reports an IAHit

One accessor may report many hits

IAAccessor reports status with IAProgressReport

One accessor uses one Progress Report

Public Member Functions

constructor

Input

IAIndex** The array of indexes to search. uint32 The number of indexes in the array.

destructor

Virtual.

Note that this destructor does not delete the indexes.

Accessor Category

GetAccessorType

Access method for IAAccessor member data.

Output

uint32 accessorType The type of the accessor used.

GetIndexCount

Access method for IAAccessor member data.

Output

uint32	indexCount
	The number of indexes being accessed by the accessor.

GetIndices

Access method for IAAccessor member data.

Output

IAIndex** indices An array of the indexes being accessed by the accessor.

Initialize

Input

Virtual.	
IAStorage*	storage for the accessor; default is NULL; generally the named block in the index is used.
IABlockId	the blockID for the storage, if provided. Default is 0.

	CHAPTER 6
	Accessor Category
Notes	
	Must be called after constructor but before any other methods. This is required because constructors cannot call virtual methods.
	If the accessor initialization data was stored, it is restored. Otherwise it is computed from scratch, which may be slow for large indexes.
Usage	

accessor->Initialize();

IsInitializationValid

	IAStorage*	
		storage for the accessor; default is NULL; generally the named block in the index is used.
	IABlockId	the blockID for the storage, if provided. Default is 0.
Output		
	bool	True if the initialization has been stored.
Notes		
		if the accessor initialization data was stored. If not, Initialize() will be slow. nitialization will initialize and store so subsequent initializations will be
SetAccesso	orType	
	Access metho	d for IAAccessor member data.

Input

uint32 accessorType The type of the accessor used.

Accessor Category

SetIndexCount

Access method for IAAccessor member data.

Input

uint32 indexCount The number of indexes to be accessed by the accessor.

WARNING

The index count must match the number of indexes in the array passed by the SetIndices method.

SetIndices

Access method for IAAccessor member data.

Input

IAIndex** indices An array of indexes to be accessed by the accessor.

StoreInitialization

Input

IAStorage*	storage for the accessor; default is Nil; generally the named block in the
	index is used.
IABlockId	the blockID for the storage, if provided. Default is 0.

Notes

Both initializes and stores the accessor initialization data. Accessor should not be initialized when this is called.

Class IAHit

Header: IAAccessor.h

Accessor Category

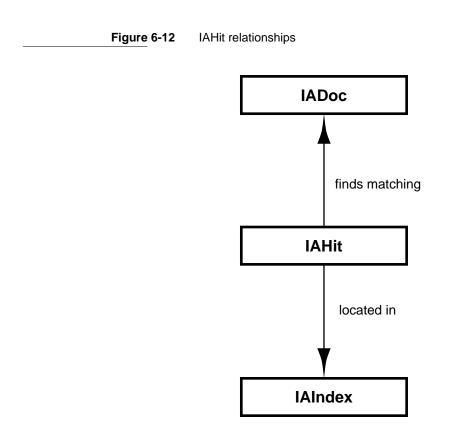
Hierarchy

Base class.

Description

Base class for search results. A hit is the connection between a document that matches the query and its index.

Relationships



IAHit finds matching IADoc located in IAIndex

An IAHit identifies one doc in one index.

Accessor Category

Clients

See "IAAccessor reports an IAHit" on page 6-23.

Public Member Functions

constructor

Input

IAIndex* index Pointer to the index containing the matching document. IADoc* doc Pointer to the matching document.

destructor

Virtual.

GetDocument

Access method for IAHit member data.

Output

IADoc* doc A pointer to the document found by the hit.

GetIndex

Access method for IAHit member data.

Output

IAIndex* index A pointer to the index in which the hit document was found.

Accessor Category

SetDocument

Access method for IAHit member data.

Input

IADoc* doc A pointer a document to be used by a hit.

SetIndex

Access method for IAHit member data.

Input

IAIndex* index A pointer to the index in the hit document resides.

IAProgressReport

Header: IAAccessor.h

Hierarchy

Base class.

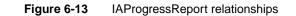
Description

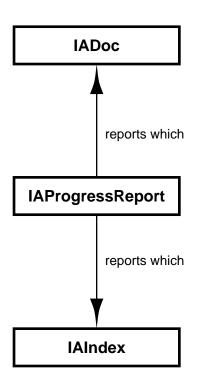
Base class for progress reports. Progress reports are used by user-provided progress functions.

Class

Accessor Category

Relationships





IAProgressReport reports which IAIndex is being processed

One progress report reports on one index at a time.

IAProgressReport reports which IADoc is being processed

One progress report reports on one document.

Clients

See "IAAccessor reports status with IAProgressReport" on page 6-23.

Accessor Category

Public Member Functions

GetDocument

Access method for IAProgressReport member data.

Output

IADoc* doc A poir

A pointer to the document whose progress is being reported. NULL if not applicable.

GetIndex

Access method for IAProgressReport member data.

Output

IAIndex* index A pointe

index A pointer to the index whose progress is being reported. NULL if not applicable.

GetPercent

Access method for IAProgressReport member data.

Output

float

percent A number between 0.0 and 100.0 inclusive, representing the percent of the search (or other access operation) completed.

SetDocument

Access method for IAProgressReport member data.

		CHAPTER	6
		Accessor Categ	lory
	Input	IADoc*	doc A pointer to the document whose progress is being reported.
	SetIndex		
		Access metho	d for IAProgressReport member data.
	Input	IAIndex*	index A pointer to the index whose progress is being reported.
	SetPercent		
		Access metho	d for IAProgressReport member data.
	Input	float	percent A number between 0.0 and 100.0 inclusive, representing the percent of the search (or other access operation) completed.
Class	InVecAcce	essor	
		Header: InVeo	cAccessor.h
	Hierarchy		
			ss of InvertedAccessor and VectorAccessor. See "InvertedAccessor" on "VectorAccessor" on page 6-51.
	Description	L	
		Accelerates se	earches on InVec indexes.

Accessor Category

Public Member Functions

constructor

Input

IAIndex** indexes The array of indexes to search. uint32 indexCount The number of indexes in the array. uint32 type = InVecAccessorType

destructor

RankedSearch

See "RankedAccessor.RankedSearch" on page 6-41.

InvertedAccessor

Class

Header: InvertedAccessor.h

Hierarchy

Public subclass of RankedAccessor. See "RankedAccessor" on page 6-36.

Description

An inverted accessor accesses inverted indexes for searches for terms.

Accessor Category

Public Member Functions

constructor

Input

InvertedIndex** indexes The array of indexes to search. uint32 indexCount The number of indexes in the array. uint32 InvertedAccessorType The type of accessor. Constant 'Inv0'.

destructor

RankedSearch

See "RankedAccessor.RankedSearch" on page 6-41.

RankedSearchBoolean

Input

byte* booleanTextQuery The query text, in the form of a Boolean expression.
uint32 textQueryLen The number of bytes in the query text.
RankedHit** results An array in which to place the resulting hits.
uint32 resultLen The maximum number of hits desired.
RankedProgressFn* progressFn A pointer to the progress function to use.
clock_t progressFreq The number of ticks between progress reports.
void* appData A user-supplied parameter to the progress reporting function.

	CHAPTER 6
	Accessor Category
Dutput	uint32 The number of hits found matching the Boolean expression.
Notes	The Boolean expression assumes the Boolean operators set by the accessor functions SetBooleanAndOperator, SetBooleanOrOperator, SetBooleanNotOperator, SetBooleanLeftFence, and SetBooleanRightFence.
Protected	Member Functions

GetInvertedRankedQueryMaxTerms

Access method for InvertedAccessor member data.

Output

uint32	value		
	The maximum number of terms to be included in the q	uery	ÿ.

Notes

See notes for SetInvertedRankedQueryMaxTerms.

GetInvertedRankedQueryMinTerms

Access method for InvertedAccessor member data.

Output

uint32 value The number of terms below which no query truncation will occur.

Notes

See notes for SetInvertedRankedQueryMinTerms.

Accessor Category

SetInvertedRankedQueryMaxTerms

Access method for InvertedAccessor member data.

Input

uint32 value The maximum number of terms to be included in the query.

Notes

InvertedAccessors optimize performance by truncating extremely long queries. All terms are used up to a certain minimum truncation threshold (set by SetInvertedRankedQueryMinTerms). Then the query is truncated by discarding terms whose weights are so low that they will have little or no effect on the results of the search. Finally, only the top N (highest weighted) remaining terms are kept. This function sets the value of N. The default is 50. For no query truncation, set both values to 0xFFFFFFF.

SetInvertedRankedQueryMinTerms

Access method for InvertedAccessor member data.

Input

uint32 value The number of terms below which no query truncation will occur.

Notes

InvertedAccessors optimize performance by truncating extremely long queries. All terms are used up to a certain minimum truncation threshold (set by this function). The default is 10. Then the query is truncated by discarding terms whose weights are so low that they will have little or no effect on the results of the search. Finally, only the top N (highest weighted) remaining terms are kept, where N is the value set by the function SetInvertedRankingQueryMaxTerms. For no query truncation, set both values to 0xFFFFFFF.

Class RankedAccessor

Header: RankedAccessor.h

Accessor Category

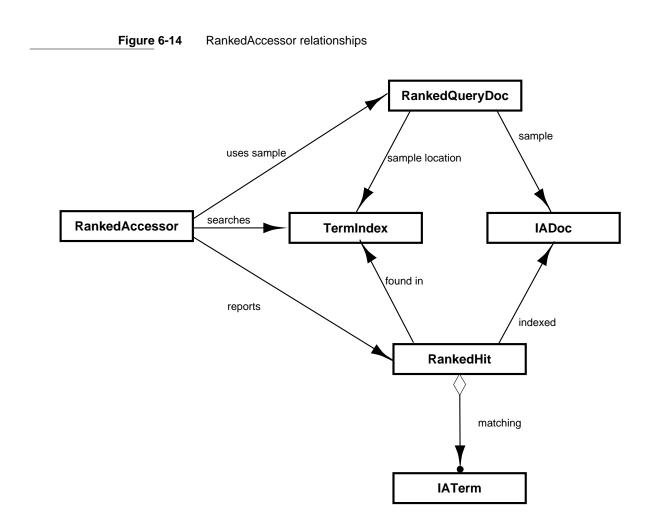
Hierarchy

Public subclass of IAAccessor. See "IAAccessor" on page 6-22.

Description

An abstract class that searches any type of index and ranks the results.

Relationships



RankedAccessor uses sample RankedQueryDoc

One Ranked Accessor uses one RankedQueryDoc per query by example, but may use many.

Accessor Category

RankedAccessor searches TermIndex

OneRankedAccessor may search many TermIndexes.

RankedAccessor reports RankedHit

One RankedAccessor will report many RankedHits per query.

Public Member Functions

constructor

Input

destructor

GetDocTopic

Virtual.

Input

RankedQueryDoc* doc
The sample document and its index.
IATerm** results The terms that characterize the document.
uint32 resultLen The maximum number of terms to report.

	CHAPTER 6	
	Accessor Category	
	RankedProgressFn* progressFn A pointer to the progress reporting function to use.	
	clock_t progressFreq The frequency of reporting progress.	
	void* appData User-provided parameter to the progress reporting function.	
Output	uint32 The number of terms found in the document (actual number of results).	
Notes	Identifies the terms which best represent the document's content. Orders them by weights indicating their importance.	
Usage	RankedQueryDoc rqd(doc, &index); uint32 resultCount = accessor.GetDocTopic (&rqd, results, MaxResultCount, &DemoRankedProgress, 30, NULL);	

HitEqual

Virtual

Input

IAindex* index1 The index containing the first hit.
const IADoc* doc1 The document containing the first hit.
IAIndex* index2 The index containing the second hit.
const IADoc* doc2 The document containing the second hit.

Output

bool

True, these are the same documents; false, they are not.

Accessor Category

Notes

Input

Determines merging of hits; current implementation returns equal if IADocs are equal. Used to determine whether hits from two different indexes are actually the same document.

HitLessThan

/irtual	
IAindex*	index1 The index containingf the first hit.
const IA	Doc* doc1 The document containing the first hit.
IAIndex*	index2 The index containing the second hit.
const IA	Doc* doc2 The document containing the second hit.
bool	
	Returns True if the doc is less than the second doc.

IsHit

Output

Virtual

Input

IAindex* index The index. const IADoc* doc The document in the index.

Output

bool

Always true.

Accessor Category

Notes

This is provided to allow subclasses to filter hits by other criteria, like date. It must be overridden to be useful.

MergeHits

	Virtual
Input	const RankedHit* hit1 The first of two hits on the same document.
	const RankedHit* hit2 The second of two hits on the same document.
Output	RankedHit That hit with the highest score of the two.
Notes	Merges hits that are HitEqual() into one hit — default copies higher scoring. This may occur when a document is indexed in more than one index.

RankedSearch

Pure virtual.

Input

byte* textQuery The query text.
uint32 textQueryLen The number of bytes in the query text.
RankedQueryDoc* docQuery A pointer to an array of sample documents and their index.
uint32 nDocs The number of sample documents.
RankedHit** results An array in which to place the resulting hits.

CHAPTER 6 Accessor Category uint32 resultLen The maximum number of hits desired. uint32 matchingTermsLen The maximum number of terms to report in ranked hits. RankedProgressFn* progressFn A pointer to the progress function to use. clock_t progressFreq The number of ticks between progress reports. void* appData A user-supplied parameter to the progress reporting function.

Output

uint32

The number of hits found.

RankedSearch

Pure virtual.

Input

IADocText*	query The query object.
	Doc* docQuery A pointer to an array of sample documents and their index.
uint32 nDoc	s The number of sample documents.
RankedHit**	results An array in which to place the resulting hits.
uint32 resu	lltLen The maximum number of hits desired.
uint32 matc	chingTermsLen The maximum number of terms to report in ranked hits.
	essFn* progressFn A pointer to the progress function to use.
clock_t pro	ogressFreq The number of ticks between progress reports.
void* appDa	ta A user-supplied parameter to the progress reporting function.

	CHAPTER 6	
	Accessor Category	
Output	uint32 The number of hits found.	
Notes	Applications may wish to use this variant of RankedSearch when they need the query text to be part of a real object. For example, they may require some metadata — such as a language code — to be passed along with the query text.	
RankedHi	RankedHit Class	
	Header: RankedAccessor.h	
Hierarchy		
	Public subclass of IAHit. See "IAHit" on page 6-26.	
Relationships		
Ranked Hit	contains matching IATerm	
	1 hit may match many terms.	

Client

See "RankedAccessor reports RankedHit" on page 6-38.

Public Member Functions

constructor

Input

IAIndex* index A pointer to the index containing the document IADoc* doc

A pointer to the document.

Accessor Category

float score The score of the hit. IATerm** terms The array of matching terms. uint32 termLen The number of matching terms.

destructor

Deletes matchingTerms.

DeepCopy

const

Output

RankedHit*

a copy of this ranked hit, including matching terms.

GetMatchingTerms

Access method for RankedHit member data.

Output

IATerm** matchingTerms An array of the top scoring terms in the intersection of the document with the query.

GetMatchingTermsLen

uint32

Access method for RankedHit member data.

Output

matchingTermsLen The number of matching terms in the intersection of the document with the query.

Accessor Category

GetScore

Access method for RankedHit member data.

Output

float score The relevance score of the hit. The relative strength of this document's match to the query. Scaled from 0.0 to 1.0.

SetScore

Access method for RankedHit member data.

Input

float score A relevance score to be assigned to the hit.

RankedProgress

Header: RankedAccessor.h

Hierarchy

Public subclass of IAProgressReport. See "IAProgressReport" on page 6-29.

Description

An extension of the progress report that adds reporting by the current term being processed.

Class

Accessor Category

Public Member Functions

constructor

GetTerm

Access method for RankedProgress member data.

Output

IATerm*

term When non-NULL, reports the term currently being processed.

SetTerm

Access method for RankedProgress member data.

Input

IATerm* term Used to report the term currently being processed.

Strugt RankedQueryDoc

Struct Header: RankedAccessor.h

Description

The document that is used as an example for query by example. This document must reside in an index used by the accessor. This struct identifies that index.

Accessor Category

Relationships

RankedQueryDoc connects a sample IADoc to its location in a TermIndex

1 query connects a single doc to a single index.

Client

See "RankedAccessor uses sample RankedQueryDoc" on page 6-37.

Public Member Data

IADoc* doc TermIndex* index

Public Member Functions

constructor

constructor(IADoc* doc, TermIndex* index)

Input

IADoc* doc A pointer to the document. TermIndex* index A pointer to the index it resides in.

TWComponent

Struct Header: TWVector.h

Description

A term and its weight. Used in relationship to a document.

Accessor Class Category Reference Confidential — do not redistribute. ©1996, 1997 Apple Computer, Inc. 3/12/97 6-47

Accessor Category

Relationships

TWComponent points to an IATerm

1 component points to one term.

Clients

See "TWVector contains TWComponent" on page 6-48.

Public Data

TermID	termID The unique ID of the term.
float	weight The normalized weight of the term.

Class TWVector

Header: TWVector.h

Hierarchy

Base Class.

Description

A collection of weighted terms associated with a document.

Relationships

TWVector contains TWComponent

One TWVector may contain many TWComponents.

Client

See "VectorAccessor contains TWVector" on page 6-51.

6-48 Accessor Class Category Reference Confidential — do not redistribute. ©1996, 1997 Apple Computer, Inc. 3/12/97

Accessor Category

Public Member Functions

constructor

Input

DocLength length The number of components in the vector.

destructor

GetComponents

Access method for TWVector member data.

Output

TWComponent*components An array of TWComponents.

GetDocumentLength

Access method for TWVector member data.

Output

DocLength length The number of components in the vector.

Normalize

Adjusts the weights of the vector components so that the Euclidean length of the vector is 1.

Note

To compare vectors using the Similarity() function, normalize them first.

Accessor Class Category Reference Confidential — do not redistribute. ©1996, 1997 Apple Computer, Inc. 3/12/97

Accessor Category

SetComponents

Access method for TWVector member data.

Input

TWComponent*components An array of TWComponents.

SetDocumentLength

Access method for TWVector member data.

Input

DocLength length The number of components in the vector.

Similarity

Input

TWVector* other The vector to compare to this one.

Output

float score The score of similarity. How similar the two docs are to each other.

Notes

The score is increased by the product of the weights of any terms which appear in both vectors. (In mathematical terms, the similarity score is the inner product of the two vectors.)

Accessor Category

Sum

Input

TWVector* other

The vector to be added to this one.

Output

TWVector*

A new vector whose length is the sum of this vector and the other vector.

VectorAccessor

Class

Header: VectorAccessor.h

Hierarchy

Public subclass of RankedAccessor. See "RankedAccessor" on page 6-36.

Description

An accessor which allows a ranked search over a vector index.

Relationships

VectorAccessor contains TWVector

One Vector Accessor contains many TWVector, one per document.

Public Member Functions

constructor(VectorIndex** indices, uint32 indexCount uitn32 type);

Input

VectorIndex** indexes The array of indexes to search.

Accessor Class Category Reference Confidential — do not redistribute. ©1996, 1997 Apple Computer, Inc. 3/12/97

Accessor Category

uint32 indexCount The number of indexes in the array. uint32 type The kind of accessor. Defaults to VectorAccessorType, 'Vec0'.

constructor(VectorIndex** index_ptr_ptr, TermIndex* context);

Input

VectorIndex** indexes The array of indexes to search. TermIndex* context An example index to locate the most similar.

destructor

GetDocTopic

See "RankedAccessor.GetDocTopic" on page 6-38.

GetTWVector

Input	
	IADoc* doc The document whose components are needed.
	uint32 index The number of the index (position in the indexes array).
Output	
	TWVector A pointer to the container of the components.
Notes	Returns the vector for a doc from the Nth index of this accessor
6-52	Accessor Class Category Reference
	Confidential — do not redistribute. ©1996, 1997 Apple Computer, Inc. 3/12/97

Accessor Category

RankedSearch

See "RankedAccessor.RankedSearch" on page 6-41.

Typedefs

RankedProgressFn

The function for reporting progress during a search,

Usage

RankedProgressFn
 (const RankedProgress* progress, void* data)

Туре

bool

Header

RankedAccessor.h

Constants

const	uint32	InVecAccessorType ='I&V0'
const	uint32	<pre>InvertedAccessorType ='Inv0'</pre>
const	uint32	VectorAccessorType ='Vec0'

Accessor Category

Accessor Exceptions and Error Handling

Errors are currently handled by throwing exceptions.

VAAI

IAAccessorAlreadyInitialized May mean that initialize has been called when the accessor has already been initialized.

VANI

IAAccessorNotInitialized May mean that RankedSearch or GetDocTopic has been called and the accessor has not been initialized.

VAIV

IAAccessorInitInvalid A saved accessor initialization is no longer valid (most likely due to the fact that documents have been added or deleted).



Analysis Category

Understanding Tokens and Terms 3 Understanding Tokenizers 4 **Understanding Filters** 6 **Existing Filters** 6 Filter Sequence 8 **Creating Analysis Subclasses** 9 9 Creating a SimpleAnalysis Subclass 10 Creating a Subclass of IAAnalysis Creating a Subclass of IATokenFilter 12 Creating a Subclass of IATerm 13 Creating a Text Utility 13 Analysis Class Category Reference 15 Header Files in the Analysis Class Category 15 **Class Specifications** 17 AlphaTokenizer 17 21 DocTextCharStream DowncaseFilter 23 IAAnalysis 24 IATerm 27 IAToken 31

Analysis Category

IATokenFilter 33 IATokenStream 35 IACharStream 37 ShortWordFilter 42 SimpleAnalysis 43 StringTerm 45 Constants 47 Exceptions 48

Analysis Category

The analysis classes provided by IAT provides the abstract classes for the location of terms within text.

The classes within this category can do these functions:

- scan text to locate tokens from which terms are extracted
- filter tokens to change them or remove them.

In this chapter we will refer to an example analysis module included with the IAT called "SimpleAnalysis." More powerful analysis modules may also be available; these may be linked in as separate libraries.

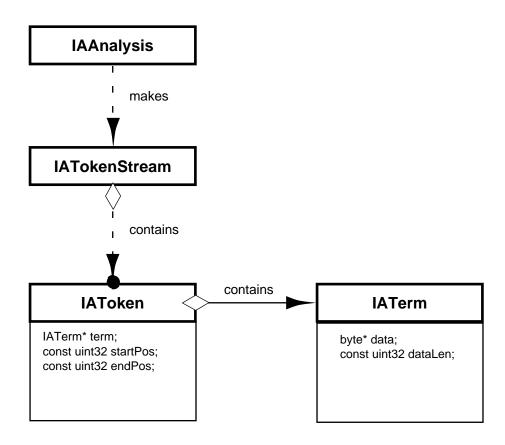
Understanding Tokens and Terms

IAT distinguishes "token" and "term." A "token" is a passage of text that might be a term. A "term" is a token that, after filtering, has been accepted in the index. A term is typically a word; it may be, however, the root of a word or a phrase.

The analysis provides a token stream. This stream contains many tokens, each of which generally corresponds to a single term. Figure 7-1 shows the abstract class relationships.

Analysis Category

Figure 7-1 Class diagram of tokens and terms



Understanding Tokenizers

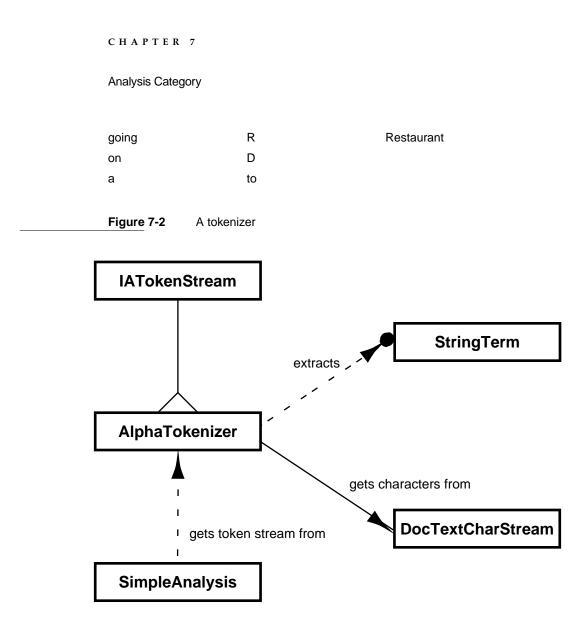
7-4

A tokenizer is a class that creates tokens. Tokenizers take input streams from text and, by applying logic for determining the logical beginning and end of a possible term, create tokens. Figure 7-2 illustrates one type of tokenizer, an alphabetic one.

A typical tokenizer might break the string

I'm going on a date with R2D2 to the Galaxy Restaurant into the tokens:

IdatetheMwithGalaxy



AlphaTokenizer, the example tokenizer provided with SimpleAnalysis, creates a token stream from an input character stream. AlphaTokenizer, as any subclass of IATokenStream, provides a GetNextToken function. It creates tokens by selecting contiguous "chunks" of alphabetic characters under a maximum length. Non-alpha characters are skipped (however a new token is begun following non-alphabetic characters).

The AlphaTokenizer uses the ANSI function <code>isalpha()</code> to determine alphabetic characters.

This tokenizer only works with 8-bit characters; if you are using a larger character such as UNICODE, you must provide another tokenizer.

Applications may wish to create their own tokenizer for the initial creation of tokens.

 $C\ H\ A\ P\ T\ E\ R\quad 7$

Analysis Category

Understanding Filters

A filter is also a subclass of IATokenStream. Unlike tokenizers, however, they depend upon receiving a token stream as input. Filters also provide the "Get Next Token" facility; they only pass on tokens that are acceptable or that have been changed to be acceptable.

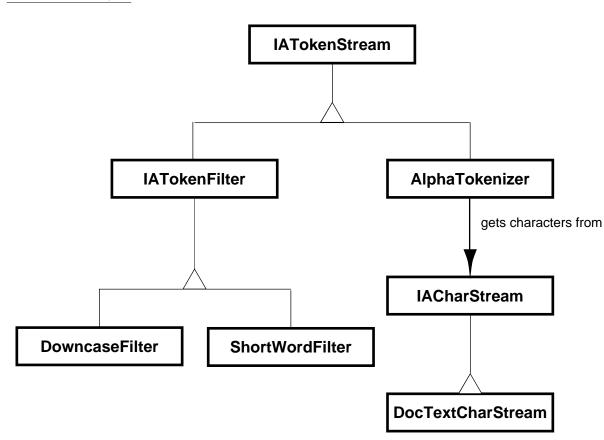


Figure 7-3 Token and filter classes

Existing Filters

7-6

Two sample filters are provided with IAT: Short Word Filter and Downcase Filter.

The Short Word Filter requires a source token stream. Its GetNextToken function will get the next token from that stream until it finds a token equal to or greater than its minimum length. The default minimum length (used by SimpleAnalysis) is three.

Analysis Category

The DowncaseFilter turns all uppercase characters to lowercase using the ANSI function tolower().

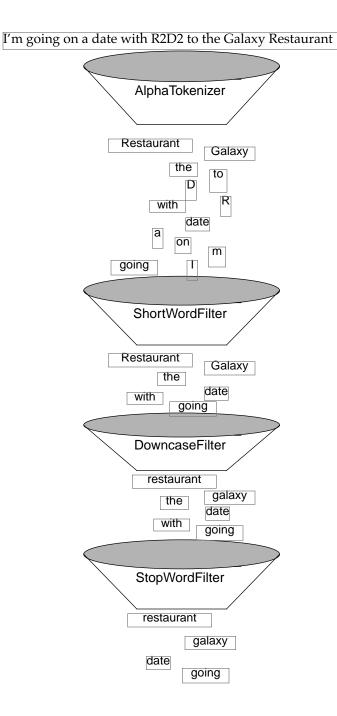
Other common types of filters, which applications will probably want to provide, include stop word filters and stemmers. Stop Word filters match the tokens against a list of tokens which are not desired for a given application. In the example in Figure 7-4, "with" and "the" are likely to be stopped by a common stop list. Stemmers remove affixes (which are generally suffixes in English) to recognize common variations of a term. For example, "going" would be reduced to "go." This results in a normalization of terms.

Successive Filtering

A token stream is successively passed through a series of filters to achieve the desired effect. Figure 7-4 illustrates one such sequence.

Analysis Category

Figure 7-4 Illustration of sequential filtering



Filter Sequence

The sequence of filtering is important. For example, a stemmer would have to filter

Analysis Category

following the short word filter. Otherwise the shortened forms produced by the stemmer might be filtered out as too short. A stop word list may have to be filtered to match the filtered term against it. If a stop word list includes words with upper case letters, for example, it would have to be matched to terms before they have their letters converted to lower case. If, however, the stop word list itself was filtered to be in lower case, it should not be matched until after the downcase filter.

Creating Analysis Subclasses

Creating a SimpleAnalysis Subclass

IAT provides one instantiable analysis class, SimpleAnalysis. This uses an alphabetic tokenizer, converts all terms to lower case, and filters out any token less than three characters.

You can create an stronger analysis than Simple Analysis by creating a subclass of SimpleAnalysis and adding additional filters.

Required Functions

GetProtoTerm

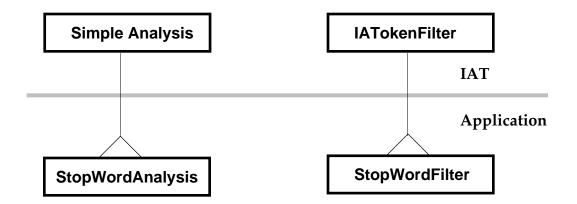
MakeTokenStream

Example

This example adds a stop list filter to simple analysis by creating a subclass, StopWordAnalysis.

Analysis Category

Figure 7-5 Analysis subclass



Listing 7-1 SimpleAnalysis subclass header

```
class StopWordAnalysis : public SimpleAnalysis {
public:
                StopWordAnalysis() : SimpleAnalysis() {}
                StopWordAnalysis(StopWordAnalysis& sa) :
                         SimpleAnalysis(sa) {}
   IATokenStream*
                      MakeTokenStream(IADocText* text);
   IATerm*
                      GetProtoTerm();
   IAOrderedStorableSet*
                            stopset;
};
Listing 7-2
            SimpleAnalysis subclass body
IATokenStream* StopWordAnalysis::MakeTokenStream
                                      (IADocText* text) {
   IATokenStream* dncase = SimpleAnalysis::MakeTokenStream(text);
```

```
return stopwd;
}
```

IATokenStream* stopwd = new StopWordFilter(dncase);

Creating a Subclass of IAAnalysis

If you wish to use a different tokenizer or omit one of the filters in SimpleAnalysis, you may wish to create a subclass of IAAnalysis. See "IAAnalysis" on page 7-24 for detailed information on its contents.

Analysis Category

The code in Listing 7-3 and Listing 7-4 demonstrates how to subclass IAAnalysis — in this case, to build SimpleAnalysis.

Required Functions

GetProtoTerm

MakeTokenStream

Example

Listing 7-3 IAAnalysis subclass header

```
#include "IAAnalysis.h"
const uint32SimpleAnalysisType = 'Sim1';
```

class SimpleAnalysis : public IAAnalysis {

public:

SimpleAnalysis() : IAAnalysis(SimpleAnalysisType) {}

SimpleAnalysis(SimpleAnalysis& sa) : IAAnalysis(sa) {}

IATokenStream* MakeTokenStream(IADocText* text);

IATerm* GetProtoTerm();

Listing 7-4 IAAnalysis subclass body

```
#include "SimpleAnalysis.h"
#include "DocTextCharStream.h"
#include "AlphaTokenizer.h"
#include "DowncaseFilter.h"
#include "ShortWordFilter.h"
#include "StringTerm.h"
IATokenStream* SimpleAnalysis::MakeTokenStream(IADocText* text) {
    return new DowncaseFilter
        (new ShortWordFilter
            (new AlphaTokenizer
                  (new DocTextCharStream(text))));
```

```
CHAPTER 7
Analysis Category
}
IATerm* SimpleAnalysis::GetProtoTerm() {
return new StringTerm("");
}
```

Creating a Subclass of IATokenFilter

The core of a new filter is the implementation of GetNextToken, which takes the next token offered by the source IATokenStream, and weeds it out or alters it before passing it on.

See "IATokenFilter" on page 7-33 for detailed information on the abstract base class.

The StopWordFilter created in this example establishes the ordered storable set of stop words when it is constructed and places its input IATokenStream into source.

Required Functions

GetNextToken

Listing 7-5 StopWordFilter header

```
CHAPTER 7
```

Analysis Category

Listing 7-6 StopWordFilter implementation of GetNextToken

Creating a Subclass of IATerm

You may create a subclass of IATerm if you would like to create a custom constructor, or if you need to provide additional type conversions such as char* to byte*. You may not, however, change the implementation of its order, LessThan or Equal, or of its format, Store or Restore, as the current index logic is dependent upon the existing order and format.

See "IATerm" on page 7-27 for detailed information on the abstract class.

Required Functions

None

Creating a Text Utility

DocTextCharStream is an IAT-provided utility class that reads buffers of text from the HFSDoc.

You may need to provide another implementation for your documents.

Required Functions

GetNextBuffer

Analysis Category

Example

```
Listing 7-8 DocTextCharStream body
```

```
#include "DocTextCharStream.h"
DocTextCharStream::~DocTextCharStream() {
    delete docText;
}
uint32 DocTextCharStream::GetNextBuffer(char* buffer, uint32 bufferLen) {
    return docText->GetNextBuffer((byte*)buffer, bufferLen);
}
```

Analysis Category

Analysis Class Category Reference

Header Files in the Analysis Class Category

AlphaTokenizer.h

AlphaTokenizer

DocTextCharStream.h

DocTextCharStream

DowncaseFilter.h

DowncaseFilter

IAAnalysis.h

IAAnalysis IATerm IAToken IATokenStream IATokenFilter

IACharStream.h

IACharStream

Analysis Category

ShortWordFilter.h

ShortWordFilter

SimpleAnalyis.h

SimpleAnalysis

StringTerm.h

StringTerm

Analysis Category

Class Specifications

AlphaTokenizer

Class

Header: AlphaTokenizer.h

Hierarchy

Public subclass of IATokenStream. See "IATokenStream" on page 7-35.

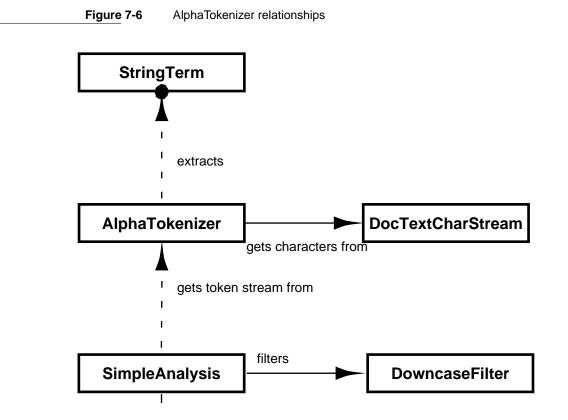
Description

AlphaTokenizer breaks a stream of characters into tokens. These tokens are contiguous alphabetic characters (as determined by the ANSI function isalpha). Non-alphabetic characters cause the end of a token and are removed from the stream.

Tokens longer than 63 characters are broken into smaller tokens. This number may be changed by altering the constant AlphaTokenizerMaxTokenLen.

Analysis Category

Relationships



AlphaTokenizer gets characters from DocTextCharStream

An AlphaTokenizer gets its input from a single DocTextCharStream, given to it at the time of construction.

AlphaTokenizer extracts IAToken

An AlphaTokenizer finds many IATokens in the text stream.

Clients

See "Simple Analysis gets tokens from AlphaTokenizer" on page 7-44.

Analysis Category

Public Member Functions

constructor(IACharStream* stream)

Input

IACharStream* stream The character stream that will provide characters to the tokenizer.

Usage

destructor

Notes

Deletes charStream.

GetNextToken

Output

IAToken*

The next alphabetic token found in the stream of characters. Returns NULL at end of stream.

Usage

Analysis Category

GetTextSpan

See "IATokenStream.GetTextSpan" on page 7-37.

Protected Member Functions

GetCharStream

Access method for AlphaTokenizer member data.

Output

IACharStream*charStream A pointer to the input character stream. This stream is deleted upon destruction.

GetStreamBuffer

Access method for AlphaTokenizer member data.

Output

char* buffer Holds the token in progress.

SetCharStream

Access method for AlphaTokenizer member data.

Input

IACharStream*charStream

A pointer to the input character stream. This stream is deleted upon destruction.

Analysis Category

SetStreamBuffer

Access method for AlphaTokenizer member data.

Input

char*

buffer Holds the token in progress.

DocTextCharStream

Header: DocTextCharStream.h

Hierarchy

Subclass of IACharStream.

Description

The DocTextCharStream is a utility that selects text from IADocs. SimpleAnalysis provides DocTextCharStream as an input to the creation of the AlphaTokenizer.

Relationships

DocTextCharStream gets chars from IADocText

One DocTextCharStream gets its characters from IADocText.

AlphaTokenizer gets char stream from DocTextCharStream

In the implementation of Simple Analysis, AlphaTokenizer is created with a DocTextCharStream. See AlphaTokenizer for more information.

Analysis Category

Public Member Functions

constructor

constructor(IADocText* text)

Input

IADocText* text The text of the document to be analyzed.

Usage

destructor

Deletes the input text.

GetNextBuffer

Input

char* buffer The pointer to the buffer. uint32 bufferLen The size of the buffer to read.

Output

uint32 charsRead The number of characters read. 0 if no more buffers.

Analysis Category

Notes

Returns a character pointer to the buffered data.

Usage

uint32 charsRead = GetNextBuffer(buffer, IADiskBlockSize);

DowncaseFilter

Class

Header: DowncaseFilter.h

Hierarchy

Public subclass of IATokenFilter. See "IATokenFilter" on page 7-33.

Description

Downcase filter is an available filter for analysis. It changes any tokens in the token stream to be all lower case. DowncaseFilter uses the ANSI function tolower.

All terms provided to the Downcase Filter must be StringTerms.

Clients

See "Simple Analysis filters tokens through DowncaseFilter" on page 7-44.

Public Member Functions

constructor(IATokenStream* stream)

Input

IATokenStream* stream The stream of tokens to be filtered.

```
CHAPTER 7
```

Analysis Category

Usage

GetNextToken

See "IATokenStream.GetNextToken" on page 7-43.

Class IAAnalysis

Header: IAAnalysis.h

Hierarchy

Abstract Base Class.

Description

IAAnalysis is the base class for the provision of terms from given text. It is used by the index class to locate terms in text provided by the corpus.

Relationships

IAAnalysis makes IATokenStream

An analysis makes one token stream.

Analysis Category

Public Member Functions

constructor(uint32 type)

Input

uint32 type A constant that indicates which type of analysis was built. This allows easier reconstruction of existing indexes.

Usage

(SimpleAnalysis is a subclass of IAAnalysis)

Initialize

Virtual.

Input

IAStorage*	storage Open or initialized storage.
IABlockID	analysisRoot A root block allocated to store analysis items.

Notes

Initializes persistent state, writing analysis parameters to storage.

Usage:

analysisRoot = storage->Allocate();
analysis->Initialize(storage, analysisRoot)

Analysis Category

GetProtoTerm

Pure virtual.

Output

IATerm* The type of term produced by this analysis Notes Returns a prototype term, for bootstrapping sets of terms. Usage

MakeTokenStream

Pure virtual.

Input

IADocText* docText Document text as received from the corpus.

Output

IATokenStream* A stream handler for the tokens found in the text.

Notes

Builds and returns a tokenizer. The resulting token stream may be filtered through other IATokenFilters.

Usage

```
CHAPTER 7
```

Analysis Category

Listing 7-9 Sample implementation of filtered MakeTokenStream

IATokenStream* SimpleAnalysis::MakeTokenStream(IADocText* text) {
 return new DowncaseFilter
 (new ShortWordFilter
 (new AlphaTokenizer
 (new DocTextCharStream(text))));

Open

Virtual.

Input

IAStorage* storage Allocated and opened storage.
IABlockID analysisRoot Allocated block for the analysis.

Notes

Reads persistent state, checking that it's consistent with current parameters.

Usage

analysisRoot = input->ReadUInt32();// reading from index root analysis->Open(storage, analysisRoot);

IATerm

Class

Header: IAAnalysis.h

Hierarchy

Public subclass of IAOrderedStorable. See "IAOrderedStorable" on page 10-14.

Description

An IATerm is the unit of indexing used in IAT.

Analysis Category

Clients

See "IAToken contains IATerm" on page 7-31. See "TermInfo contains IATerm" on page 5-60.

Public Member Functions

constructor (const byte* buffer, uint32 length);

Input

const byte* buffer Pointer to the term. uint32 length The length of the term.

Usage

destructor

Frees data.

DeepCopy

See "IAStorable.DeepCopy" on page 10-28.

Equal

See "IAOrderedStorable.Equal" on page 10-15. Subclasses should not override this function.

Analysis Category

EqualNonVirtual

1		
	const	
Input	const IA	OrderedStorable* neighbor
Output	bool	True if equal, false if not.
Notes		l implementation of Equal() for use by performance-critical code. ed version tests equality by word rather than byte.
GetData		
	Access method for IATerm member data.	
Output	byte*	data The contents of the term. Allocated with IAMallocArraySized. This is stored in a uint32-aligned array created by AllocData.
GetDataL	ength	
	Access method for IATerm member data.	
Output	uint32	dataLen
	uiiic32	The length of the term.

See "IAOrderedStorable.LessThan" on page 10-16. Subclasses should not override this function.

Analysis Class Category Reference Confidential — do not redistribute.. ©1996, 1997 Apple Computer, Inc. 3/12/97

Analysis Category

LessThanNonVirtual

	const
Input	const IAOrderedStorable* neighbor
Output	bool True if less than, false if not.
Notes	Non-virtual implementation of LessThan() for use by performance-critical code. Implemented version tests by word rather than by byte.
Restore	
	See "IAStorable.Restore" on page 10-28.
Store	
	See "IAStorable.Store" on page 10-30.
StoreSize	
	See "IAStorable.StoreSize" on page 10-29.
Private Me	mber Functions
AllocData	

const

	CHAPTER 7	
	Analysis Category	
Input	uint32 dataLenTerm The number of bytes in the term.	
Output	byte* uint32Data A pointer to a uint32 array allocated to hold the term.	
Notes	Allocates an array of uint32 corresponding to the length of the buffer. Does not load the array.	
IAToken		Class
	Header: IAAnalysis.h	
Hierarchy		
	Base Class.	
Description	1	
	An IAToken is a relationship between a term and a character stream. It represents a series of characters which may be a term.	
	In the given implementation, IATokens are created with the AlphaTokenizer.	
Relationshi	ps	

IAToken contains IATerm

An IAToken contains one and only one term. A term may be in more than one token, or no tokens once constructed.

Analysis Category

IAToken is a portion of DocTextCharStream

An IAToken points to a start and end position within one character stream. A character stream may have many IATokens.

Clients

See "IATokenStream contains IAToken" on page 7-36.

Public Member Functions

constructor (IATerm* term, uint32 start, uint32 end)

Input

IATerm* term Term uint32 start Start position in the character stream. uint32 end End position in the character stream.

Usage

destructor

Virtual

Deletes the term.

GetEndPosition

Access method for IAToken member data.

Analysis Category

Output

uint32 endPos One greater than the position of the last character corresponding to this token.

GetStartPosition

Access method for IAToken member data.

Output

uint32

startPos The byte position of the first character in the text corresponding to this token.

GetTerm

Access method for IAToken member data.

Output

IATerm* term The term within the token.

IATokenFilter

Header: IAAnalysis.h

Hierarchy

Subclass of IATokenStream. See "IATokenStream" on page 7-35.

Description

An IATokenFilter is a specialized IATokenStream which depends upon an input stream to modify. The filter will examine this stream and return only those tokens which pass its filter, or, in some cases, return a modified token.

Class

Analysis Category

Relationships

IATokenFilter filters IATokenStream

One token filter filters one and only one token stream at a time. One token stream may be filtered by several filters, but is usually sent through each sequentially.

Public Member Functions

constructor(IATokenStream* sourceStream)

Input

IATokenStream* sourceStream A token stream from which to extract unfiltered tokens.

Usage

(DowncaseFilter is a subclass of IATokenFilter)

destructor

Deletes source.

GetNextToken

See "IATokenStream.°GetNextToken" on page 7-36. Filters may bypass tokens until one is allowed to filter through.

```
CHAPTER 7
```

Analysis Category

Listing 7-10 Sample Implementation of GetNextToken for an IATokenFilter

```
IAToken* DowncaseFilter::GetNextToken() {
   IAToken* token = source->GetNextToken();
   if (!token) return NULL;
   StringTerm* term = (StringTerm*)token->term;
   for (uint32 i = 0; i < term->TextLen(); i++)
      term->Text()[i] = tolower(term->Text()[i]);
   return token;
}
```

GetTextSpan

See "GetTextSpan" on page 7-37. GetTextSpan() on a filter delegates to its source by default.

Protected Member Data

IATokenStream* source The source of tokens to be filtered.

IATokenStream

Header: IAAnlaysis.h

Hierarchy

Abstract Base Class.

Description

IATokenStream is typically used as the interface between a character stream and the index. It provides tokens from the text provided by the corpus.

There are generally two types of token streams, tokenizers or filters. Tokenizers are the original providers of tokens constructed from the text. Filters are successive token streams that modify or filter out the contained tokens.

Analysis Category

Relationships

IATokenStream contains IAToken

One token stream may contain many tokens. One token resides in one token stream.

Clients

See "IAAnalysis makes IATokenStream" on page 7-24.

Public Member Functions

constructor

Only used for initialization. Operational TokenStreams are constructed through IAAnalysis.MakeTokenStream(). See page page 7-26.

GetNextToken

Pure virtual.

Output

IAToken* token

Next token in the stream, or Nil if at end of the stream.

Usage

Analysis Category

GetTextSpan

Input

byte* buffer Destination address for the span. uint32 startPos Start position in the character stream. uint32 endPos End position in the character stream.

Notes

Copies into the destination a span of bytes from the source text. The span must start less than a buffer before the end of the last token read, and it may not extend past the end of the last token read. If it starts more than a buffer before, AnalysisSpanUnavailable is signalled.

Used to create a byte* copy of the term contents.

Usage

IACharStream

Class

Header: IACharStream.h

Hierarchy

Base class.

Description

An IACharStream supplies a stream of characters to a tokenizer.

To access a stream of characters from the text of a document, use the subclass DocTextCharStream.

 $C\ H\ A\ P\ T\ E\ R\quad 7$

Analysis Category

Public Member Functions

constructor

destructor

Deletes the text buffers.

AdvanceTo

Virtual.

Input

uint32 desiredPosition The desired position in the character stream.

Notes

Places the position in the character stream at the desired position. Will fail with a VTWN exception if the desired position is before the current position or after the end of the set.

Subclasses may wish to implement a specialized faster version of this function.

Usage

CurrentPos

Inline.

Output

uint32 currentPos

The current position in the character stream.

7-38 Analysis Class Category Reference Confidential — do not redistribute. ©1996, 1997 Apple Computer, Inc. 3/12/97

```
CHAPTER 7
```

Analysis Category

Usage

```
// note start of token
    uint32 start = charStream->CurrentPos() - 1;
```

GetBuffer

Access method for IACharStream member data.

 Output
 char * buffer A pointer to the current buffer of characters.

 GetBufferPos
 Access method for IACharStream member data.

 Output
 uint 32 bufferPos Position of the first character in the buffer.

 GetEndChar
 Access method for IACharStream member data.

Output

char*

endChar A pointer to the end of the current buffer.

GetNextChar

Input

bool* eos

False upon input. Returns True if the read is past the end of the set.

CHAPTER 7 Analysis Category Output char The next character past the current position in the buffer; NULL if past end of buffer. Notes Eos is assumed to be false, and is only set when eos is reached (read past end of buffer). When eos is set, the return value should be ignored. char c; // skip non-alpha characters do { c = charStream->GetNextChar(&eof); if (eof) return NULL;

GetNextCharInBuffer

Access method for IACharStream member data.

} while (!isalpha(c));

Output

char*

nextChar A pointer to the next character to read in buffer.

GetTextSpan

Input

char* buffer

uint32 startPos

uint32 endPos

Notes

This can be used by a client to report the range of bytes in which a matching term occurred ("key word in context").

Analysis Category

SetBuffer

Access method for IACharStream member data.

Input

char*

buffer A pointer to the current buffer of characters.

SetBufferPos

Access method for IACharStream member data.

Input

uint32	bufferPos	
	Position of the first character in the buffer.	

SetEndChar

Access method for IACharStream member data.

Input

char*

endChar A pointer to the end of the current buffer.

SetNextCharInBuffer

Access method for IACharStream member data.

Input

char* nextChar A pointer to the next character to read in buffer. Analysis Category

Protected Member Functions

GetNextBuffer

	Input	
		char* buffer The pointer to the buffer.
		uint32 bufferLen The size of the buffer to read.
	Output	uint32 charsRead The number of characters read. 0 if no more buffers.
	Notes	Returns a character pointer to the buffered data. Subclasses must implement only this one method.
	Usage	uint32 charsRead = GetNextBuffer(buffer, IADiskBlockSize);
Class	ShortWord	dFilter

Header: ShortWordFilter.h

Hierarchy

Public subclass of IATokenFilter. See "IATokenFilter" on page 7-33.

Description

An IATokenFilter that will not pass tokens over a minimum length. The default length is three characters.

Analysis Category

Public Member Functions

constructor(IATokenStream* sourceStream, uint321 = MinWordLength)

Input	IATokenStream* sourceStream The input token stream.
	uint32 l = MinWordLength The smallest length of token to allow through.
Notes	MinWordLength is a constant defined in the header. Current value is 3.
Usage	
	<pre>IATokenStream* SubclassAnalysis::</pre>

GetNextToken

See "IATokenStream.GetNextToken" on page 7-36.

SimpleAnalysis

Class

Header: SimpleAnalysis.h

Hierarchy

Public subclass of IAAnalysis. See "IAAnalysis" on page 7-24.

Description

A version of IAAnalysis that provides lower-case alphabetic tokens over two characters long.

Analysis Category

Relationships

Simple Analysis gets tokens from AlphaTokenizer

Simple Analysis gets tokens from one AlphaTokenizer.

Simple Analysis filters tokens through DowncaseFilter

Simple Analysis filters tokens through one downcase filter.

Simple Analysis filters tokens through ShortWordFilter

Simple Analysis filters tokens through one short word filter.

Constants

const uint32 SimpleAnalysisType = 'Sim1';

Public Member Functions

constructor

Usage

Notes

The type is constant and established with the default construction.

Analysis Category

copy constructor(SimpleAnalysis& sa)

GetProtoTerm

See "IAAnalysis.GetProtoTerm" on page 7-26.

MakeTokenStream

See "IAAnalysis.MakeTokenStream" on page 7-26. SimpleAnalysis uses AlphaTokenizer, DowncaseFilter and ShortWordFilter. The result is terms of 3 or greater alphabetic characters in lower case.

StringTerm

Header: StringTerm.h

Hierarchy

Public subclass of IATerm.

Description

String Term is the term produced by the AlphaTokenizer. It uses characters rather than bytes.

Public Member Functions

constructor(const char* text)

Input

char*

text The IATerm text converted to characters.

Analysis Category

constructor(const char* text, uint32 length)

Input

char*	text The IATerm text converted to characters.
uint32	length the number of characters in the string

DeepCopy

See "IATerm.DeepCopy" on page 7-28.

Text

Output

char*

text The IATerm text converted to characters.

TextLen

Output

uint32 textLen The number of characters. Analysis Category

Constants

AlphaTokenizerMaxTokenLen=63 The maximum length of a token		
uint32 Min	WordLength = 3 The length of a token the Short Word Filter will allow through. Tokens with fewer characters than this are filtered out of the token stream.	
uint32	SimpleAnalysisType = 'Sim1'; The identifier of the simple analysis type.	

Analysis Category

Exceptions

VASU

AnalysisSpanUnavailable.

Thrown by IAAnalysis.

VTSU

TextSpanUnavailable.

Thrown by IACharStream.



Introduction 3 The HFS Implementation 4 HFS Corpus 4 HFSTextFolderCorpus 5 5 Common Procedures Using a Corpus to Provide Documents 5 Creating a New Corpus 6 Establishing an Existing Corpus 7 Using an HFSCorpus to Locate a Document in HFS 7 Creating Corpus Subclasses 7 Creating a Subclass of IACorpus 8 Creating a Subclass of IADoc 9 Creating a Subclass of IADocIterator 10 11 Creating a Subclass of IADocText Creating a Subclass of HFSIterator 13 Corpus Class Category Reference 16 Header Files in the Corpus Category 16 **Class Specifications** 17 DirectoryInfo 17 HFSCorpus 17 HFSDoc 21 HFSDocText 25 HFSVolumeInfo 29

HFSIterator 32 HFSTextFolderCorpus 35 HFSTextFolderDoc 39 IACorpus 41 IADoc 47 IADocIterator 49 50 IADocText Constants 51 51 Exceptions

```
CHAPTER 8
```

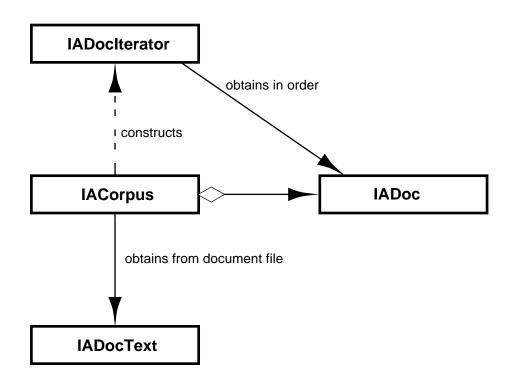
Introduction

In the field of information retrieval a "corpus" is a collection of documents being searched. In IAT the corpus class provides the tools for identifying a set of documents as a collection and providing text from these documents so they can be indexed.

The corpus is the interface between documents and the index. The corpus locates the document files and provides buffer text from these documents to the index and analysis objects. The corpus maintains the location of the collection of documents and, optionally, provides an iterator through them.

Figure 8-1 shows the relationships between the abstract classes.

Figure 8-1 Corpus relationships



Each index has a single corpus; that is, the documents within an index must be of the same type.

The actual use of a corpus is closely coupled to an index; the index classes are the major clients of the corpus classes. There is no given way to store a corpus except through an index. The index Update function uses the corpus iterator to review all documents

Corpus Category

within the corpus and update the index as required. The index locates terms by feeding the analysis text read from the documents through the corpus.

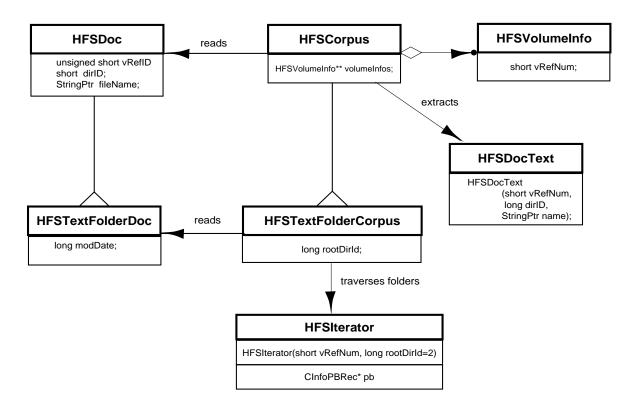
IAT provides an implementation that supports HFS files and interfaces to the collection of text files within an HFS Folder. If you require the ability to index documents of another file type, you must construct a corpus subclass for that type.

The HFS Implementation

There are two implementations of the corpus abstract classes. HFSCorpus provides access to the text in HFS files. HFSTextFolderCorpus provides, in addition, the ability to iterate through a folder and its subdirectories and select text documents.

Figure 8-2 shows these implementations.





HFS Corpus

The HFS Corpus characterizes the set of documents. It contains a mapping to which volumes the documents reside on. The HFS-provided vRefNum cannot be used as a persistent identifier of a document as it may change when the system is rebooted (it

depends on the order in which devices are mounted). IAT has assigned its own persistent vRefID to each volume, and maintains a mapping of the vRefID to the vRefNum within HFSCorpus.

HFSDoc contains the information to locate a document: its vRefID, dirID, and fileName.

The HFS Corpus can be used to extract text from given HFS text documents. It has no iterator; that is, it may not be used, without further subclassing, with the Update() function of an index. Updates must be individually done.

HFSTextFolderCorpus

The HFSTextFolderCorpus is a subclass of the HFSCorpus. It maintains an iterator that chooses, from a given folder, any document with file type 'TEXT' within that folder or folders it contains.

HFSTextFolderDoc contains a modification date. Only those text documents modified since the last update are submitted for re-analysis.

The HFSIterator is a utility used within the private implementation of the HFSCorpus iterator. This utility will navigate through all the folders within a given root directory ID and return the next available document of any type.

The HFSTextFolderCorpus will iterate through all folders and contained folders and select text documents from them.

Common Procedures

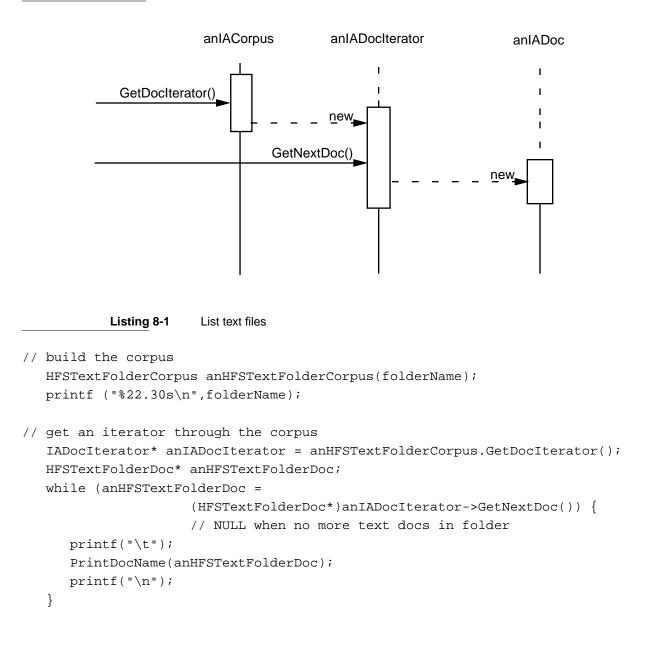
Using a Corpus to Provide Documents

Using the corpus document iterator can provide all documents currently in the corpus, whether or not indexed.

The example illustrates listing all the documents in an HFS Text Folder.

Corpus Category

Figure 8-3 Interaction diagram for iterating through a corpus



Creating a New Corpus

8-6

A corpus is stored though its index. Generally a corpus is created at the same time an index is created. See "Creating an Index" beginning on page 5-8.

Establishing an Existing Corpus

The corpus is stored through its index. To establish an existing corpus, you must first establish its index (See "Establishing an Existing Index" on page 5-11) and then address the corpus data member. The corpus is stored in the index as an IACorpus.

Listing 8-2 Establishing an existing corpus

// establish the existing index containing the corpus
// (see "Establish an existing index" on page 5-13 for example)
anInVecIndex.Open();

Using an HFSCorpus to Locate a Document in HFS

The file information for an HFSDoc can be found by using public access methods.

```
Volume Reference Number
anHFSCorpus->GetVRefNum(anHFSDoc->GetVolumeRefID())
DirectoryID
anHFSDoc->GetDirID()
```

```
Filename
```

anHFSDoc->GetFileName()

HFSTextFolderCorpus provides this information:

See "The HFS Implementation" on page 8-4 for more information on vRefID and vRefNum.

Creating Corpus Subclasses

If you need to create a corpus subclass, you generally need to create several subclasses:

One of IACorpus, to characterize the set of documents

One of IADoc, to provide information to uniquely identify and locate a single document

One of IADocText, to obtain a text string from the document.

You may also need to provide a subclass of IADocIterator if you wish to provide an index Update() function.

Corpus Category

The following examples use the HFS corpus implementation as an example. Specifically, we show how the HFSCorpus class is derived from IACorpus, and how its associated classes (such as HFSDoc) are derived from their base classes (in this case, IADoc).

Creating a Subclass of IACorpus

You may wish to create a subclass of IACorpus to access documents for an implementation other than the provided HFS Corpus.

See "IACorpus" beginning on page 8-41 for detailed information on this class.

Required Functions

- GetProtoDoc (establishes which type of document is accessed through this corpus)
- GetDocText (provides the text from the document).

Listing 8-3 Sample header file of an IACorpus subclass

```
class HFSCorpus : public IACorpus {
public:
            HFSCorpus(uint32 type = HFSCorpusType)
               : volumeInfos(NULL), volumeCount(0), IACorpus(type) {}
            ~HFSCorpus();
   // IACorpus methods
   IADoc*
               GetProtoDoc();
   IADocText* GetDocText(const IADoc* doc);
   // HFSCorpus-specific methods
   unsigned short GetVRefID(short vRefNum);
   short
                     GetVRefNum(unsigned short vRefID);
protected:
   IABlockSize InitialSize();
   void
                  Initializing(IAOutputBlock* output);
   void
                  Opening(IAInputBlock* input);
                  UpdateSize();
   IABlockSize
   void
                  Updating(IAOutputBlock* output);
   void
                  DeleteVolumeInfos();
                  SetVolumeInfos (HFSVolumeInfo** vinfos)
   void
                     {volumeInfos = vinfos;}
```

```
CHAPTER 8
           Corpus Category
   void
                      SetVolumeCount(short vCount) {volumeCount = vCount;}
                      GetVolumeInfos () const {return volumeInfos;}
   HFSVolumeInfo**
                      GetVolumeCount() const {return volumeCount;}
   short
private:
             HFSCorpus(HFSCorpus&);// don't define a copy constructor
   HFSVolumeInfo** volumeInfos;// array mapping from vRefID to HFSVolumeInfo
                    volumeCount;// length of the array
   short
};
           Listing 8-4
                        Sample implementation of GetProtoDoc
         HFSCorpus::GetProtoDoc() {
TADoc*
   return new HFSDoc;
}
           Listing 8-5
                        Sample implementation of GetDocText
```

Creating a Subclass of IADoc

IADoc is the abstract class for the interface to the physical document. Any implementation must contain the data required to locate the actual document. Creating an implementation of IADoc requires a matching implementation of IADocText.

See "IADoc" beginning on page 8-47 for detailed information on this class.

An IADoc is an IAOrderedStorable. See "Creating a Subclass of IAOrderedStorable" on page 10-6 for more information.

Listing 8-6 Sample header of an IADoc subclass

```
class HFSDoc : public IADoc {
  public:
```

Corpus Category

	virtual	~HFSDoc();
	IAStorable* IABlockSize void IAStorable*	<pre>DeepCopy(); StoreSize(); Store(IAOutputBlock* output); Restore(IAInputBlock* input);</pre>
	bool bool	LessThan(IAOrderedStorable* neighbor); Equal(IAOrderedStorable* neighbor);
	// HFSDoc specific byte*	<pre>GetName(uint32 *length);</pre>
	void	SetVolumeRefID(unsigned short vrid) {vRefID = vrid;}
	void	SetDirID(long dID) {dirID = dID;}
	void	<pre>SetFileName(StringPtr name) {fileName = name;}</pre>
	unsigned short long StringPtr	<pre>GetVolumeRefID() const {return vRefID;} GetDirID() const {return dirID;} GetFileName() const {return fileName;}</pre>
protected:		
	void void	DeepCopying(IAStorable* source); Restoring(IAInputBlock* input, IAStorable* proto);
private:		HFSDoc(HFSDoc& fd);

unsigned short	vRefID;
long	dirID;
StringPtr	fileName;

Creating a Subclass of IADocIterator

The IADocIterator will locate the documents in the corpus in sequence.

See "IADocIterator" beginning on page 8-49 for detailed information on this class.

Required Functions

■ GetNextDoc()

```
CHAPTER 8
```

```
Listing 8-7
                        Sample Header for an IADocIterator subclass
class HFSFolderCorpusIterator : public IADocIterator {
public:
         HFSFolderCorpusIterator(HFSTextFolderCorpus* c)
             : corpus(c), hfsIterator(new HFSIterator
                                       (c->GetVolumeRefNum(),
                                          c->GetRootDirId())) {}
         ~HFSFolderCorpusIterator() { delete hfsIterator; }
   IADoc*
                   GetNextDoc();
private:
   HFSTextFolderCorpus* corpus;
   HFSIterator*
                         hfsIterator;
};
```

Listing 8-8 Sample Implementation of GetNextDoc

Creating a Subclass of IADocText

IADocText provides the text from the actual document. An implementation of this must be able to locate the document, read its content, and translate the content to text.

See "IADocText" beginning on page 8-50 for detailed information on this class.

Required Functions

GetNextBuffer()

```
CHAPTER 8
```

Listing 8-9	Sample header of an IADocText subclass
class HFSDocText : public IADocText {	
public:	
	HFSDocText() : refNum(0) {}
	HFSDocText(short vRefNum, long dirID,
	<pre>const StringPtr name);</pre>
	~HFSDocText();
IADocText*	DeepCopy() const;
protected:	
void	SetRefNum (short rNum) {refNum = rNum;}
void	<pre>SetTheVolumeRefNum(short vrnum) {theVRefNum = vrnum;}</pre>
void	SetTheDirID(long did) {theDirID = did;}
void	<pre>SetTheFileName(StringPtr name) {theFileName = name;}</pre>
short	GetRefNum () const {return refNum;}
short	GetTheVolumeRefNum()
long	GetTheDirID() const {return theDirID;}
StringPtr	GetTheFileName() const {return theFileName;}
private:	
H	HFSDocText(HFSDocText&);// don't define a copy constructor
short r	cefNum;
short t	cheVRefNum;
long t	cheDirID;
StringPtr t	cheFileName;
} ;	
Listing 8-10 Sample implementation of GetNextBuffer	
	GetNextBuffer(byte* buffer, uint32 bufferLength) {
long bytes = buf	-
OSErr err = FSRe	ead(refNum, &bytes, buffer);

if (err && err != eofErr) {

IAAssertion (false, "cannot read the next buffer", InvalidDocument);
});
return bytes;

}

Creating a Subclass of HFSIterator

HFSIterator is a utility used for the HFS implementation. It can be subclassed to quickly provide other HFS type corpora.

This iterator will, based on a volume reference number and root directory, locate all base files in that directory. The member function Increment will provide the CBInfoPBRec information for a file in its member data, pb. When there are no more files, the function returns False.

See "HFSIterator" beginning on page 8-32 for detailed information on the HFSIterator, and "HFSTextFolderCorpus" beginning on page 8-35 for detailed information on this corpus.

This example shows the use of that iterator with a custom filter to only return files that are text files with the proper suffix (we have chosen an iterator for ".h" header files). A subclass of IADocIterator is created to provide this custom iterator.

Listing 8-11 Creating a custom corpus iterator—header file

```
#pragma once
#include "HFSTextFolderCorpus.h"
class HdrCorpus : public HFSTextFolderCorpus {
    public:
        HdrCorpus(uint32 type = HFSFolderCorpusType) :
        HFSTextFolderCorpus(type) {}
        HdrCorpus(short vRefNum, long rootDirId, uint32
        type = HFSFolderCorpusType) :
        HFSTextFolderCorpus(vRefNum, rootDirId, type) {}
        HdrCorpus(StringPtr rootDirPath, uint32 type =
        HFSFolderCorpusType) :
        HFSFolderCorpusType) :
        HFSFolderCorpus( rootDirPath, type) {}
// implementing the doc iterator function
IADocIterator* GetDocIterator();
     };
```

Corpus Category

```
Listing 8-12 IADocIterator subclass header
```

```
#pragma once
#include ``HFSIterator.h"
#include "HdrCorpus.h"
#include <string.h>
#include <Files.h>
#include <TextUtils.h>// for RelString
#include <Errors.h>
class HdrDocIterator : public IADocIterator {
public:
         HdrDocIterator(HdrCorpus* c) :
               corpus(c), hfsIterator
                  (new HFSIterator(c->GetVolumeRefNum(),
                     c->GetRootID())) {}
         ~HdrDocIterator() { delete hfsIterator; }
   IADoc*
                 GetNextDoc();
private:
   HFSTextFolderCorpus* anHFSTextFolderCorpus;
   HFSIterator*
                      anHFSIterator;
};
```

Listing 8-13 Corpus subclass body

```
IADocIterator* HdrCorpus::GetDocIterator() {
   return new HdrDocIterator(this);
}
```

```
CHAPTER 8
```

```
Listing 8-14
           IADocIterator subclass body
IADoc* HdrDocIterator::GetNextDoc() {
   while (anHFSIterator->Increment()) {
     CInfoPBRec* info = anHFSIterator->pb;
     if (info->hFileInfo.ioFlFndrInfo.fdType == `TEXT') {
      Str255 name;
      uint32 nameLen =
                     anHFSIterator->pb->hFileInfo.ioNamePtr[0];
      memcpy(name+1, anHFSIterator->pb->hFileInfo.ioNamePtr+1,
                                                     nameLen);
      name[0] = nameLen;
      if (name[nameLen] == `h'
          && name[nameLen-1] == `.' ) {
            return new HFSTextFolderDoc(corpus,
                            info->hFileInfo.ioFlParID,
                            info->hFileInfo.ioNamePtr,
                            info->hFileInfo.ioFlMdDat);
      }
    }
   }
   return NULL;
}
```

Corpus Category

Corpus Class Category Reference

Header Files in the Corpus Category

HFSCorpus

DirectoryInfo HFSCorpus HFSDoc HFSDocText HFSVolumeInfo

HFSIterator

HFSIterator

HFSTextFolderCorpus

HFSTextFolderCorpus HFSTextFolderDoc

IACorpus

IACorpus IADoc IADocIterator IADocText

Class Specifications

DirectoryInfo

Struct

Class

Struct

Header: HFSCorpus.h

Data

long	id the id
short	length the number of files

HFSCorpus

Header: HFSCorpus.h

Hierarchy

Public subtype of IACorpus. See "IACorpus" on page 8-41.

Description

A corpus implementation for Macintosh HFS files. HFSCorpus maintains a list of volumes used in the corpus. The volumes are assigned a unique volume ID that persists within IAT. The ID is mapped to the volume reference number. The associated class, HFSDoc, maintains the directory ID and file name.

Relationships

HFSCorpus reads HFSDoc

1 HFSCorpus reads many HFSDoc.

Corpus Category

HFSCorpus extracts HFSDocText

HFSCorpus extracts many HFSDocText from each HFSDoc

HFSCorpus contains HFSVolumeInfo

An HFSCorpus contains an array of HFSVolumeInfo

Public Member Functions

constructor

Input

uint32 type = HFSCorpusType

destructor

Deletes volume array.

GetDocText

See "IACorpus.GetDocText" on page 8-44.

Usage

HFSDocText* bestTxt =
 (HFSDocText*)sindex.corpus->GetDocText(bestHFSDoc);

GetProtoDoc

See "IACorpus.GetProtoDoc" on page 8-44. HFSCorpus uses HFSDoc as its prototype.

Corpus Category

GetVRefID

Input

short vRefNum
The HFS Volume reference number.

Output

unsigned short The logical volume ID used in IAT.

Usage

unsigned short vRefId = corpus->GetVRefID(vRefNum);

GetVRefNum

Input

unsigned short vRefID The logical reference ID assigned by IAT.

Output

short

The HFS volume reference number.

Usage

short vRefNum = corpus->GetVRefNum(doc->GetVolumeRefID());

Protected Member Functions

GetVolumeCount

Access method for HFSCorpus member data.

Corpus Category

Output

short volumeCount Length of the volume ID array.

GetVolumeInfos

Access method for HFSCorpus member data.

Output

HFSVolumeInfo**volumeInfos Array mapping from every vRefID to a HFSVolumeInfo.

Initializing

See "IACorpus.Initializing" on page 8-46. Establishes volume info array in storage.

InitialSize

See "IACorpus.InitialSize" on page 8-46. Computes size of volume info array.

Opening

See "IACorpus.Opening" on page 8-46. Reads volume array from storage.

SetVolumeCount

Access method for HFSCorpus member data.

Input

short volumeCount Length of the volume ID array.

Corpus Category

SetVolumeInfos

Access method for HFSCorpus member data.

Input

HFSVolumeInfo**volumeInfos Array mapping from every vRefID to a HFSVolumeInfo.

UpdateSize

See "IACorpus.UpdateSize" on page 8-47. Computes new size of volume array.

Updating

See "IACorpus.Updating" on page 8-47. Writes volume array to storage.

HFSDoc

Class

Header: HFSCorpus.h

Hierarchy

Public subclass of IADoc. See "IADoc" on page 8-47.

Client

See "HFSCorpus reads HFSDoc" on page 8-17.

Corpus Category

Public Member Functions

constructor

constructor(HFSCorpus* corpus, short vRefNum, long dirID, const StringPtr name)

Input

HFSCorpus*	corpus The associated corpus.
short vRefN	^{Jum} The HFS volume reference number of the volume where the file resides.
long dirID	The HFS directory ID of the file.
const Strir	ngPtr name The HFS filename.

Usage

HFSDoc doc1(&corpus,vRefNum, dirID, name);

destructor

Virtual.

DeepCopy

See "IAStorable.DeepCopy" on page 10-28.

Equal

See "IAOrderedStorable.Equal" on page 10-15. HFSDocs are keyed and ordered by logical volume ID and directory ID, not by filename.

Corpus Category

GetDirID

Access method for HFSDoc member data.

Output

long

dirID The HFS directory ID of the file.

GetFileName

Access method for HFSDoc member data.

Output

StringPtr fileName The HFS file name (not the full path). Allocated with IAMallocArraySized. Use IAFreeArraySized to free.

GetName

See "IADoc.GetName" on page 8-48. Returns the file name, null terminated.

GetVolumeRefID

Access method for HFSDoc member data.

Output

unsigned shortvRefID The logical volume reference ID assigned by IAT. Use the HFSCorpus GetVRefNum() function to get the HFS volume reference number.

LessThan

See "IAOrderedStorable.LessThan" on page 10-16. HFSDocs are ordered by volumeID and directoryID, not filename.

Corpus Category

Restore

See "IAStorable.Restore" on page 10-28.

SetDirID

Access method for HFSDoc member data.

Input

long dirID The HFS directory ID of the file.

SetFileName

Access method for HFSDoc member data.

Input

StringPtr fileName The HFS file name (not the full path).

SetVolumeRefID

Access method for HFSDoc member data.

Input

unsigned shortvRefID The logical volume reference ID assigned by IAT.

Store

See "IAStorable.Store" on page 10-30.

Corpus Category

StoreSize

See "IAStorable.StoreSize" on page 10-29.

Protected Member Functions

DeepCopying

See "IAStorable.DeepCopying" on page 10-30.

Restoring

See "IAStorable.Restoring" on page 10-31.

HFSDocText

Header: HFSCorpus.h

Hierarchy

Public subclass of IADocText. See "IADocText" on page 8-50.

Client

See "HFSCorpus extracts HFSDocText" on page 8-18.

Class

Corpus Category

Public Member Functions

constructor

constructor (short vRefNum, long dirID, const StringPtr name)

Input

short vRefNum
 The HFS volume reference number of the volume on which the document
 file resides.
long dirID
 The HFS directory ID of the file.
const StringPtr name
 The HFS name of the file.

Notes

Opens the document file.

Usage

destructor

GetNextBuffer

See "IADocText.GetNextBuffer" on page 8-50. Reads the document file.

Corpus Category

Protected Member Functions

GetRefNum

Access method for HFSDocText member data.

Output

short

refNum The path reference number returned when the access to the data fork was opened.

GetTheDirID

Access method for HFSDocText member data.

Output

long

theDirID The HFS directory ID.

GetTheFileName

Access method for HFSDocText member data.

Output

StringPtr theFileName The HFS file name.

GetTheVolumeRefNum

Access method for HFSDocText member data.

Output

short

theVRefNum The HFS volume reference number.

Corpus Class Category Reference Confidential — do not redistribute. ©1996, 1997 Apple Computer, Inc. 3/12/97

Corpus Category

SetRefNum

Access method for HFSDocText member data.

Input

short

refNum The path reference number returned when the access to the data fork was opened.

SetTheDirID

Access method for HFSDocText member data.

Input

long theDirID The HFS directory ID.

SetTheFileName

Access method for HFSDocText member data.

Input

StringPtr theFileName The HFS file name.

SetTheVolumeRefNum

Access method for HFSDocText member data.

Input

short theVRefNum The HFS volume reference number.

Corpus Category

HFSVolumeInfo

Header: HFSCorpus.h

Hierarchy

Public subclass of IAStorable. See "IAStorable" on page 10-27.

Description

HFSVolumeInfo is used to a map of the volume reference numbers to the creationDate and Name of a volume. The creation date and name of the volume are persistent; the volume reference number may vary over time if the system has been rebooted.

The HFSCorpus maintains a map of the HFSVolumeInformation to the internally used vRefID.

When restored, HFSVolumeInfo locates the current volume reference number for the volume name and creation date.

Client

See "HFSCorpus contains HFSVolumeInfo" on page 8-18.

Public Member Functions

constructor

constructor(short vRefNum)

Input

short vRefNum The HFS volume reference number.

Usage

newVolumeInfos[volumeCount] = new HFSVolumeInfo(vRefNum)

Corpus Category

DeepCopy

See"IAStorable.DeepCopy" on page 10-28.

GetCreationDate

Access method for HFSVolumeInfo member data.

Output

long creationDate Volume creation date (persistent).

GetVolumeName

Access method for HFSVolumeInfo member data.

Output

StringPtr name Volume name (persistent).

GetVolumeRefNum

Access method for HFSVolumeInfo member data.

Output

short vRefNum Volume reference number (persistent).

Restore

See"IAStorable.Restore" on page 10-28.

Corpus Category

SetCreationDate

Access method for HFSVolumeInfo member data.

Input

long creationDate Volume creation date (persistent).

SetVolumeName

Access method for HFSVolumeInfo member data.

Input

StringPtr name Volume name (persistent).

SetVolumeRefNum

Access method for HFSVolumeInfo member data.

Input

short vRefNum Volume reference number (persistent).

Store

See"IAStorable.Store" on page 10-30.

StoreSize

See"IAStorable.StoreSize" on page 10-29. Used to restore HFS Volume Info from storage. Corpus Category

Glass HFSIterator

Header: HFSIterator.h

Hierarchy

Base Class

Description

HFSIterator is built to return any file from a given volume and directory. It will recurse all folders to get to the actual files.

This can be used to determine which files, given a volume and directory, will be included in the corpus. HFSTextFolderCorpus, for example, uses this iterator to retrieve files then only includes text files.

Client

See "HFSTextFolderCorpus transverses folders using HFSIterator" on page 8-35.

Public Member Functions

constructor (short vRefNum, long rootDirId = 2)

Input

short vRefNum
 The HFS volume reference number.
long rootDirId = 2
 The directory ID of the highest level folder. Default is the volume root.

Usage

Corpus Category

destructor

GetPBRec

Access method for HFSIterator member data.

Output

CInfoPBRec* pb Parameter block containing HFS file information. See *Inside Macintosh*, <u>Files</u>.

GetDir

Access method for HFSIterator member data.

Output

uint32 d

dir Index into array of directory infos, representing the root-level directory being processed.

GetDirCount

Access method for HFSIterator member data.

Output

long

dirCount The number of root-level directories in the directory info array.

GetDirIndex

Access method for HFSIterator member data.

Output

short dirIndex Index into directory being processed.

Corpus Class Category Reference Confidential — do not redistribute. ©1996, 1997 Apple Computer, Inc. 3/12/97

Corpus Category

GetDirInfos

Access method for HFSIterator member data.

Output

DirectoryInfo* dirInfos Sorted array of directory IDs for current volume.

Increment

Output	bool True if a file has been found. File information will be in HFSIterator->pb. False if there are no more files within the folders.
Notes	Locates the next available file within the structure and places it in member data pb.
Usage	while (hfsIterator->Increment())
	Listing 8-15 Using HFSIterator
	<pre>while (hfsIterator->Increment()) { CInfoPBRec* info = hfsIterator->pb; if (info->hFileInfo.ioFlFndrInfo.fdType == 'TEXT') { // filter out non-text documents return new HFSTextFolderDoc(corpus,</pre>

Corpus Category

SetDirIndex

Access method for HFSIterator member data.

Input

short

dirIndex Index into directory being processed.

Protected Member Functions

CollectDirInfo

Builds a table of all the directory IDs in the named directory and all its subdirectories.

HFSTextFolderCorpus

Header: HFSTextFolderCorpus.h

Hierarchy

Public subclass of HFSCorpus. See "DirectoryInfo" on page 8-17.

Description

A corpus implementation for all the text files under a root HFS folder.

Relationships

HFSTextFolderCorpus reads HFSTextFolderDoc

1 HFSCorpus reads many HFSTextFolderDoc.

HFSTextFolderCorpus transverses folders using HFSIterator

One corpus may use many iterators.

Corpus Class Category Reference Confidential — do not redistribute. ©1996, 1997 Apple Computer, Inc. 3/12/97 Class

Corpus Category

Constants

const uint32 HFSFolderCorpusType = 'HTF1'

Public Member Functions

constructor (uint32* type)

Input

uint32*type = HFSFolderCorpusType
 The type of corpus.

Notes

Initializes only.

constructor (short vRef, long rootDirID, uint32 type = HFSFolderCorpusType);

Input

short vRei	The HFS volume reference number of the folder
long rootI	DirID
	The HFS directoryID of the folder.
uint32* ty	ype = HFSFolderCorpusType The type of corpus.

Builds the corpus by iterating thorough the files in the folder represented by the reference number and directory ID.

Usage

Notes

HFSTextFolderCorpus* corpus =
 new HFSTextFolderCorpus(vrefNum, rootDirID);

Corpus Category

constructor(StringPtr rootDirPath, uint32 type = HFSFolderCorpusType);

Input

StringPtr rootDirPath
 The full path name to the folder. Do not end in a colon.
uint32*type = HFSFolderCorpusType
 The corpus type.

Usage

GetDocIterator

See "IACorpus.GetDocIterator" on page 8-43. The HFS Text Folder doc iterator uses HFSIterator and only returns files of type "TEXT."

GetProtoDoc

See "IACorpus.GetProtoDoc" on page 8-44. Uses HFSTextFolderDoc.

GetRootDirID

Access method for HFSTextFolderCorpus member data.

Output

long rootDirID The HFS directory ID of the folder.

GetVolumeRefNum

Access method for HFSTextFolderCorpus member data.

Corpus Category

Output

short vRefNum The HFS volume reference number of the volume where the folder resides.

Protected Member Functions

Initializing

See "IACorpus.Initializing" on page 8-46.

InitialSize

See "IACorpus.InitialSize" on page 8-46.

Opening

See "IACorpus.Opening" on page 8-46.

SetRootDirID

Access method for HFSTextFolderCorpus member data.

Input

long rootDirID The HFS directory ID of the folder.

SetVolumeRefNum

	Access method for HFSTextFolderCorpus member data.	
Input	short	vRefNum The HFS volume reference number of the volume where the folder resides.
8-38	-	Category Reference o not redistribute. ©1996, 1997 Apple Computer, Inc. 3/12/97

Corpus Category

UpdateSize

See "IACorpus.UpdateSize" on page 8-47.

Updating

See "IACorpus.Updating" on page 8-47.

HFSTextFolderDoc

Class

Header: HFSTextFolderCorpus.h

Hierarchy

Public subclass of HFSDoc. See "HFSDoc" on page 8-21.

Client

See "HFSTextFolderCorpus reads HFSTextFolderDoc" on page 8-35.

Public Member Functions

constructor

constructor

Input

HFSTextFolderCorpus* corpus The corpus controlling this document.

long dirID

The document file's HFS directory ID (ioFLParID)

Corpus Category const StringPtr name The HFS file name of the document. long date The last modification date of the document.

DeepCopy

See "IAStorable.DeepCopy" on page 10-28.

CHAPTER 8

Equal

See "IAOrderedStorable.LessThan" on page 10-16. This uses logical volume ID, directory ID, filename and modification date as the key information.

GetModDate

Access method for HFSTextFolderDoc member data.

Output

long modDate The modification date of the document.

LessThan

See "IAOrderedStorable.LessThan" on page 10-16. This corpus uses logical volume ID, directory ID, filename and modification date as the key information.

Restore

See "IAStorable.Restore" on page 10-28.

SetModDate

Access method for HFSTextFolderDoc member data.

8-40 Corpus Class Category Reference Confidential — do not redistribute. ©1996, 1997 Apple Computer, Inc. 3/12/97

Corpus Category

Input

long modDate The modification date of the document.

Store

See"IAStorable.Store" on page 10-30.

StoreSize

See "IAStorable.StoreSize" on page 10-29.

Protected Member Functions

DeepCopying

See "IAStorable.DeepCopying" on page 10-30.

Restoring

See "IAStorable.Restoring" on page 10-31.

IACorpus

Header: IACorpus.h

Hierarchy

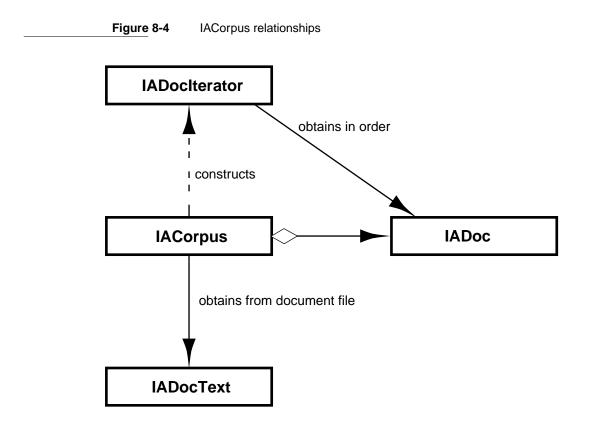
Abstract Base Class

Description

IACorpus serves as the major interface between the actual documents and the index. It characterizes a document collection. It locates the text in the documents.

Corpus Category

Relationships



IACorpus constructs IADocIterator

One Corpus may construct any number of iterators.

IACorpus obtains from document file IADocText

One corpus may obtain several IADocText.

IACorpus contains IADoc

One corpus may contain many IADoc

Corpus Category

Public Member Functions

constructor(type)

Input

uint32 type

The constant for the corpus type being created.

Usage

(HFSCorpus is a subclass)

InvertedIndex index(storage,

new HFSCorpus(HFSCorpusType),

new SimpleAnalysis());

GetCorpusType

Access method for IACorpus member data.

Output

uint32 corpusType The type of the corpus. This is maintained to allow the reconstruction of an already established corpus with the correct subclass.

GetDocIterator

Virtual.

Output

IADocIterator*

An object which obtains the documents of the corpus.

Notes

Determines set of documents to be indexed by the ones it chooses to locate.

```
CHAPTER 8
```

Corpus Category

Usage

Input

Notes

Usage

```
IADocIterator* corpusDocs = corpus->GetDocIterator();
```

GetDocText

Pure virtual.
const IADoc* doc A document contained in the corpus.
Accesses the text of a document.
IATokenStream* ts = index->analysis-> MakeTokenStream(index-> corpus->GetDocText(doc))

;

GetProtoDoc

	Pure virtual.
Output	IADoc* An initialized object of the type used in the corpus.
Notes	Used to establish sets based on the Doc type used in the corpus.
Usage	<pre>docInfoSet = IAMakeOrderedStorableSet (MakeDocInfo(corpus->GetProtoDoc(), 0));</pre>

```
CHAPTER 8
```

Corpus Category

Initialize

Input

IAStorage* storage A pointer to the storage established and initialized for the corpus. IABlockID corpusRoot The root id for the corpus.

Usage

corpusRoot = storage->Allocate(); corpus->Initialize(storage, corpusRoot);

Open

Update	
	<pre>corpusRoot = input->ReadUInt32(); corpus->Open(storage, corpusRoot);</pre>
Usage	
Notes	Restores corpus information from storage.
Input	IAStorage* A pointer to the storage established and opened for the corpus. IABlockID The root id for the corpus.

Input

IAStorage* storage A pointer to the storage established for the corpus. Storage must be open and writable. IABlockID corpusRoot

The root id for the corpus.

Corpus Category

Notes

Writes changed corpus information to storage.

Usage

corpus->Update(storage, corpusRoot);

Protected Member Functions

Initializing

Virtual.

Input

IAOutputBlock output

Notes

Used to implement Initialize().

InitialSize

Virtual.

Output

IABlockSize

Notes

Used to implement Initialize().

Opening

Virtual.

Corpus Category

Input

IAInputBlock input

Notes

Output

Notes

Used to implement Open().

UpdateSize

Virtual. IABlockSize Used to implement Update(). Updating

Virtual.

Input

IAOutputBlock output

Notes

Used to implement Update().

IADoc

Class

Header: IACorpus.h

Hierarchy

Abstract Base Class, Subclass of IAOrderedStorable. See "IAOrderedStorable" on page 10-14.

Corpus Category

Clients

See "IACorpus contains IADoc" on page 8-42.

See "IADocIterator obtains IADoc in order" on page 8-49.

See "IAHit finds matching IADoc located in IAIndex" on page 6-27.

See "IAProgressReport reports which IADoc is being processed" on page 6-30.

See "RankedQueryDoc connects a sample IADoc to its location in a TermIndex" on page 6-47.

Public Member Functions

constructor

GetName		
	const Virtual.	
Input	uint32* length Returned length of the name.	
Output	byte* name Pointer to the name array.	
Notes	Returns the name of a document. This will return NULL, and set its input parameter to 0, unless implemented by its subclass. Returned array is allocated by IAMallocArray() and should be freed by IAFreeArray(). Name is null terminated.	
Usage	uint32 length = 0; byte* name = doc.GetName(length) ;	
8-48	Corpus Class Category Reference Confidential — do not redistribute. ©1996, 1997 Apple Computer, Inc. 3/12/97	

Corpus Category

IADocIterator

Header: IACorpus.h

Hierarchy

Abstract Base Class

Relationships

IADocIterator obtains IADoc in order

One iterator obtains many documents.

Client

See "IACorpus constructs IADocIterator" on page 8-42.

Public Member Functions

GetNextDoc

Pure virtual.

Output

IADoc* corpusDoc The next document in the set. NULL if at the end of the set.

Notes

Advances the iterator to the next document in a set and returns it. The documents are returned in sequence, that is, the first document returned is the lowest in the set, the next the second lowest, and so on until all have been returned. IADoc* is NULL at the end of the set. Returns a new copy of the document. Clients must delete.

```
CHAPTER 8
```

Corpus Category

Usage

IADoc* corpusDoc = CorpusDocs->GetNextDoc();

Class IADocText

Header: IACorpus.h

Hierarchy

Abstract Base Class

Public Member Functions

constructor

GetNextBuffer

Pure Virtual.

Input

byte* buffer Pointer to the text buffer. uint32 bufferLen Buffer size.

Output

uint32

Number of bytes placed in the buffer.

Notes

Extracts successive segments of the text of the document. Returns number of bytes written into buffer. Returns zero at end of document.

Corpus Category

Usage

uint32 bytesRead=docText->GetNextBuffer((byte*)buffer, bufferLen);

Constants

```
const uint32HFSCorpusType = 'HFS0'
const uint32HFSFolderCorpusType = 'HTF1'
```

Exceptions

VCHV

HFSVolumeNotFound

VCHE

HFSError

VCID

Invalid document.

Corpus Category



3 General Storage Logic 5 **HFS** Implementation Creating New Storage 5 Sample Code to Create Storage 5 **Opening Existing Storage** 6 Sample Code for Establishing Existing Storage 6 Allocating and Deallocating Blocks of Storage 6 Reading and Writing Storage 8 Reporting on Storage 8 8 Compacting Storage 9 Using the Mutex Facility 10 Cloning Store Streams Creating Storage Subclasses 10 Creating a Storage Construction Utility 10 Creating a Subclass of IAStoreStream 11 Creating a Subclass of IAMutex 15 17 Storage Class Category Reference Header Files in the Storage Class Category 17 **Class Specifications** 18 HFSStoreStream 18 22 IAInputBlock IAOutputBlock 25 IALock 28

IAMutex 28 IAStorage 30 IAStoreStream 39 Storage Class Utilities 45 Typedefs 48 Storage Exceptions and Error Handling 50

Storage Category

IAT provides classes to allow the storage of blocks of data into persistent storage. This storage is used by IAT to hold the information access indexes and structures. Indexes require persistent storage; this set of logical storage classes provides an interface to the storage media desired to hold the index information. Developers may also use these storage classes to store other data they wish to make perisistent.

General Storage Logic

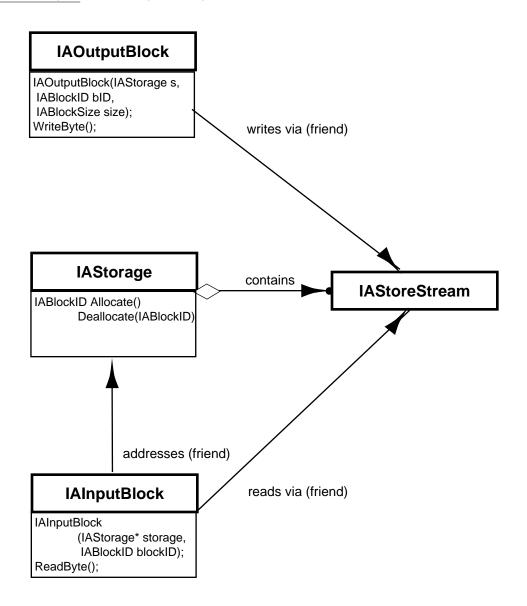
Figure 9-1 illustrates the relationships of the storage classes.

IAStorage is managed in blocks. These blocks have ID Numbers which are stored within the storage class.

Items are written through the IAOutputBlock, which in turn uses the I/O functions of IAStoreStream to write. Similarly, the IAInputBlock reads items through theIAStoreStream.

Storage Category

Figure 9-1 Logical storage classes



General use of IAT requires no internal knowledge of the storage. You create and open storage, then create information access classes to be stored in this storage. Updates to the IAT objects occur in memory. The storage is committed to disk after completion of the processing. This prevents damaged files due to incomplete processing.

IAT also provides member functions to allow you to see the amount of storage used for a file and to compact the file.

Storage Category

HFS Implementation

The IAT storage architecture is designed to be platform-independent. Platform-specific subclass implementations may be used to optimize performance. IAT provides a MacOS-specific implementation of storage that uses the Macintosh HFS file system. This implementation will be used for examples. Applications which use other storage types may create subclasses of the IAT abstract classes to interface to that storage.

Creating New Storage

Create storage with a utility rather than the direct use of a constructor. See "IAMakeStorage" on page 9-45 for more information.

MakeHFSStorage is an implementation of that utility which constructs storage for an HFS file. You must know the HFS volume, directory and file name before you can construct HFS storage.

Following creation, initialize the storage for use. This initialization creates the structures used to address blocks and opens the storage for writing.

Sample Code to Create Storage

Listing 9-1 Constructing storage

Opening Existing Storage

Opening an existing storage requires a storage object and restores data from persistent storage to the object.

Storage may be opened as read-only or read and write access. Open(True) will allow writes.

Sample Code for Establishing Existing Storage

Listing 9-2	Establish existing storage
#pragma ond #include < #include "H	
short long	<pre>must provide these values: vRefNum = 0; dirID = 0; tr storageFileName = "\pstorage.file;</pre>
bool writab	ole = true;
// create a IAStorag	storage ge* anIAStorage = MakeHFSStorage (vRefNum, dirID, storageFileName);
anIAStor	rage->Open(writable);

Allocating and Deallocating Blocks of Storage

The base unit of storage is a block. A block is a contiguous set of data that is written or read from storage as a whole. Individual bytes, words, or strings are accessed in the block once it is in memory.

A block has a block ID that uniquely identifies it. This ID is of type IABlockID.

The storage object maintains a table of allocated blocks that maps each block to a specific location in physical storage. Objects using storage must know which block contains their desired data. They can do this by maintaining their own table of contents of storage, or they can request a named block in the internal storage table of contents and keep track of

```
CHAPTER 9
```

that block name rather than its ID. In this case, the storage maintains an internal table, known as the TOC (for "Table Of Contents"), which maps the block names to block IDs.

The following example allocates new HFSStorage by a named block. When a block of storage is first created, it is always an output block, which will allow data to be written to the block.

Listing 9-3 Allocating a named block of storage

```
// create storage
IAStorage* anHFSStorage = MakeHFSStorage(vRefNum, dirID, fileName);
anHFSStorage ->Initialize();
const char* aBlockName = "MY NAMED BLOCK";
```

The sample listing below establishes a named block of storage.

Listing 9-4 Opening a named block of storage

```
// create storage object
    bool writable = true;
```

```
IAStorage* anHFSStorage = MakeHFSStorage(vRefNum, dirID, fileName);
anHFSStorage ->Open(writable);
```

```
// get the pre-defined block ID
```

```
const char* aBlockName = "MY NAMED BLOCK";
IABlockID anIABlockID = anHFSStorage->TOC_Get(aBlockName);
IAInputBlock anIAInputBlock(anHFSStorage, anIABlockID);
```

Storage can be allocated directly without using a named block by the Allocate() function. This returns a block ID which the application must keep track of.

Storage is deleted by deallocating a block using the Deallocate(anIABlockID) function for unnamed blocks, or the RemoveNamedBlock(blockName) function for named blocks.

WARNING

If you use Deallocate to delete a named block (instead of RemoveNamedBlock), you will leave the TOC entry for that name untouched. Unless you do a matching TOC_Remove, you will render that name unusable for the remaining life of the index.

Reading and Writing Storage

Blocks of storage are accessessed through objects of the class IAOutputBlock or IAInputBlock. IAOutputBlock is a class to write the storage. It accesses the appropriate IAStoreStream implementation for the class. IAInputBlock reads the storage through the store stream.

Note

No changes are made to persistent storage until the storage has been committed by the Commit() function of the IAStorage class.

IAInputBlock read functions:

- byte ReadByte()
- uint32 ReadUInt32()
- void ReadBuffer(void* aBuffer, uint32 length)

IAOutputBlock write functions:

- void WriteByte(byte b)
- void WriteUInt32(uint32 i)
- void WriteBuffer(void* aBuffer, uint32 length)

Reporting on Storage

There are member functions which return the amount of total space used by the storage (TotalSpace()) and the amount of that total space which is free space (FreeSpace()).

Listing 9-5 Report amount of space in storage

```
printf ("%lu Total Space\n", anIAStorage->TotalSpace());
printf ("%lu Free Space\n\n", anIAStorage->FreeSpace());
```

Compacting Storage

Storage that has been maintained extensively may develop fractured spots of free space within the allocated blocks. Compacting the storage will eliminate this free space and reduce the total size of storage. You must establish the storage and open it as writable before compacting. Compact() does the commit to storage; you do not need to commit

```
CHAPTER 9
```

storage after it has been compacted. Figure 9-2 shows how an application might report the results of compacting storage.

```
Figure 9-2 A sample result of compacting storage
```

```
source.index
Before Compacting
94208 Total Space
2368 Free Space
After Compacting
92160 Total Space
320 Free Space
```

Using the Mutex Facility

A MUtual EXclusion semaphore, or mutex, allows you to control access to the storage when you are using multi-threaded applications. Although this presents no problem when reading storage, there are many times when writing to storage within the IAT functions that require access to storage be single-threaded to prevent lock-outs and accidental override of storage. IAT has the logic in place to create and use these semaphores to prevent this multiple access for its functions.

There is no implementation for the Mutex classes, however. If the application may be run in multiple threads, the developer must create an implementation for IAMutex and IALock. In addition, the application must ensure the mutex is invoked for any additional areas of the application where multi-thread access must be controlled.

A mutex is established using the extern IANewMutex().

```
anIAMutex = IANewMutex();
```

It is locked by creating an instance of IALock for the mutex:

```
IALock anIALock(anIAMutex);
```

Storage Category

Destructing the mutex or the lock releases the lock.

Cloning Store Streams

In order to provide additional support for multithreaded applications, IAT offers a way for each thread to get its own copy of the same store stream. This is called "cloning." With cloned streams, threads do not have to wait for each other to do disk access. Several of the storage classes, such as IAOutputBlock, have optional parameters for using a cloned stream.

All subclasses of IAStoreStream must implement a Clone() method to support cloning.

Cloning is not used by single-threaded applications.

Creating Storage Subclasses

You may need to create a storage subclass if your persistent storage needs to be based on somethoing other than the Macintosh HFS file system.

The IAStorage, IAInputBlock, and IAOutputBlock classes will not require a specialized subclass. You will need to subclass IAStoreStream, and you will need to create a new utility to construct your storage.

Creating a Storage Construction Utility

Storage is created by creating a store stream, then an object of IAStorage. There is a default construction utility, IAMakeStorage(IAStoreStream* anIAStoreStream) that must be invoked to construct storage. By supplying your file type's store stream, you effectively create your file types storage subclass. The following listing shows a storage construction utility built to create HFS storage.

Listing 9-6 A utility to construct storage

```
CHAPTER 9
```

```
}
```

Creating a Subclass of IAStoreStream

IAStoreStream requires a subclass as it does the actual storage input and output. A specific subclass of this abstract base class is required to support the actual storage I/O for a specific platform.

See"IAStoreStream" on page 9-39 for detailed information. Listing 9-7 through Listing 9-16 show the HFS implementation of IAStoreStream and its functions as an example.

Required Functions

- Clone
- IsOpen
- IsWritable
- Initialize
- Open
- GetEOF
- SetEOF
- Write
- Read

#include "IAStoreStream.h"

```
        Listing
        9-7
        Sample header file of an IAStoreStream subclass
```

```
CHAPTER 9
           Storage Category
   bool
           IsWritable();
   void
           Flush();
   uint32
           GetEOF();
   void
           SetEOF(uint32 address);
  virtual IAStoreStream* Clone();
  // Access methods for private member data
   OSType
            GetCreator() const {return creator;}
   OSType
              GetFileType() const {return fileType;}
   const short GetVRefNum() const {return vRefNum;}
   const long GetDirID() const {return dirID;}
   StringPtr GetFileName() const {return fileName;}
   short
              GetFRefNum() const {return fRefNum;}
              SetFRefNum(short fref) {fRefNum = fref;} // better be open!
   void
protected:
         // constructor for use by Clone()
        HFSStoreStream(short vRef, long dirId, const StringPtr fileName,
                     OSType creator, OSType fileType, bool isOpen,
                     bool isWritable,
                     short fRefNum);
           Write(uint32 address, byte* data, uint32 length);
   void
           Read(uint32 address, byte* data, uint32 length);
   uint32
private:
  bool
              isOpen;
   bool
              isWritable;
   const OSType creator;
   const OSType fileType;
  const short vRefNum;
   const long dirID;
   StringPtr fileName;
   // handle on the open file
   short
             fRefNum;
```

};

```
CHAPTER 9
```

```
Listing 9-8 Sample implementation of Clone()
```

}

```
Listing 9-9 Sample implementation of IsWritable()
bool HFSStoreStream::IsWritable() {
return isWritable;
}
```

Listing 9-10 Sample implementation of IsOpen()

```
bool HFSStoreStream::IsOpen() {
  return isOpen;
}
```

Listing 9-11 Sample implementation of Initialize()

```
void HFSStoreStream::Initialize() {
  IALock lock(mutex); // mutex created upon construction of IAStoreStream
  OSErr err = HCreate(vRefNum, dirID, fileName, creator, fileType);
  if (err == dupFNErr) {// already exists
    short fRef;
    err = HOpenDF(vRefNum, dirID, fileName, fsRdWrPerm, &fRef);
  IAAssertion(!err, "unable to open existing HFS file", StoreError);
    err = ::SetEOF(fRef, 0);// reset data fork
  IAAssertion(!err, "unable to reset data fork", StoreError);
    err = FSClose(fRef);
    IAAssertion(!err, "unable to close HFS file", StoreError);
    }
}
```

Storage Category

Listing 9-12 Sample implementation of Open()

Listing 9-13 Sample implementation of GetEof()

```
uint32 HFSStoreStream::GetEOF() {
   IALock lock(GetMutex());
   IAAssertion(isOpen, "store stream NOT Open", StoreError);
   long eof;
   OSErr err = ::GetEOF(fRefNum, &eof);
   IAAssertion(!err, "not able to get EOF", StoreError);
   return eof;
}
```

Listing 9-14 Sample implementation of SetEof()

```
void HFSStoreStream::SetEOF(uint32 address) {
    IALock lock(GetMutex());
    IAAssertion((isOpen && isWritable),
            "store stream not open or writeable", StoreError);
    OSErr err = ::SetEOF(fRefNum, address);
    IAAssertion(!err, "unable to set EOF", StoreError);
}
```

Listing 9-15 Sample implementation of Write()

```
void HFSStoreStream::Write(uint32 address, byte* data, uint32 length) {
    IAAssertion((isOpen && isWritable),
                "store stream closed or read-only", StoreError);
    ParamBlockRec pb;
```

```
CHAPTER 9
```

}

Listing 9-16 Sample implementation of Read()

```
uint32 HFSStoreStream::Read(uint32 address, byte* data, uint32 length) {
    IAAssertion(isOpen, "store stream not open", StoreError);
    ParamBlockRec pb;
    pb.ioParam.ioCompletion = NULL;
    pb.ioParam.ioRefNum = fRefNum;
    pb.ioParam.ioBuffer = (Ptr)data;
    pb.ioParam.ioReqCount = length;
    pb.ioParam.ioPosMode = fsFromStart;
    pb.ioParam.ioPosOffset = address;
    OSErr err = PBReadSync(&pb);
    if(err && err != eofErr) {
        IAAssertion(false, "unable to read", StoreError);
    }
    return pb.ioParam.ioActCount;
}
```

Creating a Subclass of IAMutex

If your application may be run in a multi-threaded environment, you will need to create your own operative subclass of IAMutex. This will allow the IAT code to prevent concurrent access when it would harm the integrity of storage. The resulting mutex may also be used by the application code.

Required Functions

- Lock
- Unlock

Storage Category

Implementing IANewMutex

IANewMutex is a variable used to by IAT construct a new mutex. The default implementation defines IANewMutex as follows:

IAMutexConstructor*IANewMutex = &IADefaultMutexConstructor;

where IADefaultMutexConstructor returns a pointer to a mutex with no-op implementations of Lock() and Unlock(). (These variables are declared as shown in Listing 9-17.) This default will work for single-threaded applications. Applications that are creating a working subclass of IAMutex must reset this variable to their own mutex class.

Listing 9-17 Current implementation of IAMutex

```
typedef IAMutex*IAMutexConstructor();
IAMutex* IADefaultMutexConstructor();// no-op
extern IAMutexConstructor* IANewMutex;
```

Storage Category

Storage Class Category Reference

Header Files in the Storage Class Category

HFSStorage.h

MakeHFSStorage (utility)

HFSStoreStream.h

HFSStoreStream

IAMutex.h

IALock IAMutex

IAStorage.h

IAInputBlock IAOutputBlock IAStorage

IAStoreStream.h

IAStoreStream

Class Specifications

Glass HFSStoreStream

Header: HFSStoreStream.h

Hierarchy

Public subclass of IAStoreStream. See "IAStoreStream" on page 9-39.

Description

HFSStoreStream provides the I/O capabilities for HFSStorage. When MakeHFSStorage (see "MakeHFSStorage" on page 9-45) creates storage it creates an HFSStoreStream.

Public Member Functions

constructor

Input

Storage Category

destructor

Clone

See "IAStoreStream.Clone" on page 9-40.

Flush

See "IAStoreStream.GetMutex" on page 9-40.

GetCreator

Access method for HFSStoreStream member data.

Output

OSType creator The creator of the store stream.

GetDirID

Access method for HFSStoreStream member data.

Output

const long dirID The HFS directory ID of the storage to access.

GetEOF

See "IAStoreStream.GetEOF" on page 9-41. Returns HFS EOF position for file.

Storage Category

GetFileName

Access method for HFSStoreStream member data.

Output

StringPtr fileName The HFS filename of the storage to access.

GetFileType

Access method for HFSStoreStream member data.

Output

OSType fileType The file type of the storage.

GetFRefNum

Access method for HFSStoreStream member data.

Output

short fRefNum The HFS file reference number, a handle on the open file.

GetVRefNum

Access method for HFSStoreStream member data.

Output

const shortvRefNum The HFS volume reference number.

Initialize

See "IAStoreStream.Initialize" on page 9-42.

9-20 Storage Class Category Reference Confidential — do not redistribute. ©1996, 1997 Apple Computer, Inc. 3/12/97

Storage Category

IsOpen

See "IAStoreStream.IsOpen" on page 9-40.

IsWritable

See "IAStoreStream.IsWritable" on page 9-41.

Open

See "IAStoreStream.Open" on page 9-42.

SetEOF

See "IAStoreStream.Protected Member Functions" on page 9-41.

SetFRefNum

Access method for HFSStoreStream member data.

Input

short

fRefNum The HFS file reference number, a handle on the open file.

Protected Member Functions

constructor

Input

short vRef HFS volume reference number. long dirId HFS directory ID.

Storage Class Category Reference Confidential — do not redistribute. ©1996, 1997 Apple Computer, Inc. 3/12/97

Storage Category
const StringPtr filename HFS filename.
OSType creator The creator of the stream.
OSType fileType The type of the stream.
bool isOpen Whether the stream is open(true) or not (false).
bool isWritable Whether the stream is open for output (true) or read only(false).
short fRefNum The HFS file reference number.

Notes

Constructor for use by Clone().

CHAPTER 9

Read

See "IAStoreStream.Read" on page 9-43.

Write

See "IAStoreStream.Protected Member Functions" on page 9-41.

Class IAInputBlock

Header: IAStorage.h

Hierarchy

Base Class.

Description

An input block is the logical container of storage. It serves as an interface between the storage and the store stream.

Storage Category

Relationships

IAInputBlock reads IAStoreStream

One input block reads from one and only one store stream. This store stream may be a clone of the one created with the storage.

IAInputBlock addresses IAStorage

An IAInputBlock addresses part of one storage.

Client

See "IAStorable restores from IAInputBlock" on page 10-27.

Public Member Functions

constructor

Input

IAStorage* storage The storage which has this block. IABlockID id The identification number of the block. IAStoreStream* stream = NULL A request for a cloned store stream.

Notes

Locks stream's mutex and positions stream at address for read. A cloned IAStoreStream can be supplied to improved threaded throughput.

Usage

```
IAInputBlock input(storage, id, stream);
```

Storage Category

destructor

Unlocks stream's mutex

GetPosition

Output

```
uint32 position
The current position in the input store stream.
```

Usage

uint32 start = input.GetPosition();

ReadBuffer

Input

void* buffer Pointer to the buffer to be filled. uint32 length Number of bytes to place in the buffer.

Usage

input->ReadBuffer(newText, length);

ReadByte

Output

byte

Usage

byte length = input->ReadByte();

Storage Category

ReadUInt32

Output

uint32

The uint32 read.

Usage

long newCreationDate = input->ReadUInt32();

IAOutputBlock

Header: IAStorage.h

Hierarchy

Base Class.

Description

IAOutputBlock connects a logical block with a store stream and position within storage. It is used to write storage to disk.

Relationships

IAOutputBlock writes to IAStoreStream

One block writes to one and only one store stream.

Clients

See "IAStorage creates IAOutputBlock by ID" on page 9-31. See "IAStorable stores in IAOutputBlock" on page 10-27. Class

Public Member Functions

constructor

Input

IAStorage* storage	
The storage in which the block will lie.	
IABlockID id The identification number of the block.	
IABlockSize storeSize The size of the block.	
IAStoreStream* stream = NULL A cloned store stream; used only to improve throughput. If NUE block will write to the storeStream contained in the storage.	LL, the

Notes

Allocates block on the stack. Locks stream's mutex and positions stream at address for write. A cloned IAStoreStream can be supplied to improved threaded throughput.

Usage

IAOutputBlock output(storage, id, storeSize, stream)

destructor

Flushes changes and unlocks stream's mutex

GetPosition

Output

uint32 position

The current position in the stream.

```
CHAPTER 9
```

Usage

IABlockAddress position = output.GetPosition();

WriteBuffer

Input

void* buffer Pointer to the buffer to be written. uint32 length Number of bytes to write.

Usage

output.WriteBuffer(&buffer, sizeof(buffer));

WriteByte

Input

byte b

Byte to be written

Usage

output->WriteByte(fileName[0]);

WriteUInt32

Input

uint32 i

The uint32 to write.

Usage

output->WriteUint32(Count());

Class IALock

Header: IAMutex.h Locks a mutex for the duration of its stack-allocated life.

Description

IALock is a semaphore that, when constructed, prevents access to a store stream by threads other than that of its creator.

See "IAMutex" on page 9-28 for more information.

Public Member Functions

constructor

Input

IAMutex* mutex

Notes

Locks the mutex. Run before code requiring a lock.

Usage

IALock lock(mutex);

destructor

Notes

Unlocks the mutex.

Class IAMutex

Header: IAMutex.h

Storage Category

Hierarchy

Base Class

Description

Interface to mutexes (MUtual EXclusion semaphores) used by IA library.

There is no explicit constructor for IAMutex. The body establishes a no-op default mutex by the automatic creation of IANewMutex.

Applications must subclass IAMutex and set IANewMutex to a real semaphore to make IA code thread-safe for the application's threads.

Relationships

IAMutex is locked by IALock

One mutex may be locked by one lock.

Public Member Functions

constructor

Notes

No explicit constructor. Defining causes a function to run as part of a typedef.

Usage

IAMutex *mutex;

mutex(IANewMutex()) // part of constructor initialization

destructor

Virtual.

No-op.

Storage Class Category Reference Confidential — do not redistribute. ©1996, 1997 Apple Computer, Inc. 3/12/97

Storage Category

IADefaultMutexConstructor

Output	IAMutex*
Notes	Default, no-op mutex constructor. IAMutexConstructor is a typedef for IAMutex*. (This is not an actual IAMutex member function.)
Usage	IAMutexConstructor* IANewMutex = &IADefaultMutexConstructor ;
Lock	
	Pure virtual. Returns when we have control of the mutex.
Unlock	
	Pure virtual. Releases control of the mutex. Not invoked directly; invoke through the destruction of IALock.
IAStorage	
	Header: IAStorage.h
Hierarchy	

Abstract Base Class.

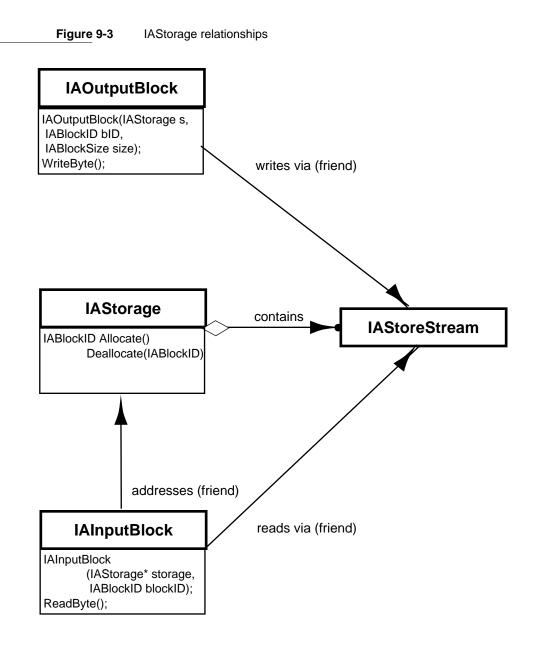
Description

Class

This abstract class provides for storage in persistent memory. Storage is done in logical blocks without knowledge of client data structures.

Storage Category

Relationships



IAStorage creates IAOutputBlock by ID

Blocks are allocated by ID. They are then constructed as input or output. One storage may create many blocks.

Storage Category

IAStorage creates IAStoreStream

One storage has one contained stream, but may have many clones.

Client

See "IAInputBlock addresses IAStorage" on page 9-23.

Public Member Functions

constructor

Input

IAStoreStream* s

uint32 t

Notes

Notes storeStream and type, creates mutex. Called through a utility. See "IAMakeStorage" on page 9-45.

destructor

Deletes storeStream and mutex

Allocate

Pure virtual.

Output

IABlockID id

The identification number of the new block.

```
CHAPTER 9
```

Notes

Allocates a new block ID. Block is actually created with IAOutputBlock is constructed. See "IAOutputBlock" on page 9-25.

Usage

IABlockID id = storage->Allocate();

AllocateNamedBlock

Input

char* name

The name to be assigned to the block.

Output

IABlockID id The identification number of the new block.

Usage

indexRoot = storage->AllocateNamedBlock(IADefaultIndexName);

Commit

Pure virtual. Makes permanent any changes since open.

Usage

storage->Commit();

Compact

Pure virtual. Attempts to compact the storage.

```
CHAPTER 9
```

Usage

storage->Compact();

Deallocate

Pure virtual.

Input

IABlockID id The identification number of block to delete.

Notes

Frees a previously allocated block. Does not remove the TOC entry in the case of named blocks.

WARNING WARNING

You should use RemoveNamedBlocks if you have a named block to deallocate. If you use Deallocate on a named block without simultaneously calling TOC_Remove on the name, you will render that name unusable for the remaining life of the storage.

Usage

storage->Deallocate(id);

FreeSpace

Pure virtual.

Output

IABlockSize

The number of bytes of free space.

Usage

IABlockSize free = storage->FreeSpace();

Storage Category

GetMutex

Access method for IAStorage member data.

Output

IAMutex* mutex The mutex established to enable locking. See "IAMutex" on page 9-28.

GetNamedBlock

Input

const char* name the string used as a label for the block

Output

IABlockID th

the ID of the block. Will allocate a new block if name not found in the TOC.

GetStorageType

Access method for IAStorage member data.

Output

const uint32storageType The type of storage.

GetStoreStream

Access method for IAStorage member data.

Output

IAStoreStream*storeStream The store stream created to access the storage.

Storage Category

Initialize

Pure virtual. Initializes a new storage, or empties an existing one. The storage is left open afterwards.

Usage

storage->Initialize();

IsOpen

Output

bool

True: the storage is open. False: the storage is not open.

IsWritable

Output

bool

True: the storage is open with permission to write. False: the storage is not open or open as read-only.

Open

Pure virtual.

Input

bool writable = false Defaults to read only (false). True is write-permitted.

Notes

Opens the storage (and its storeStream), enabling subsequent operations. If "writable" is true, destructive operations are supported.

Storage Category

Usage

storage->Open(true);

RemoveNamedBlock

Input	const char* label The name of the named block to remove.
Output	bool True if the named block is removed; false if no block by that name exists.
Notes	Frees a previously allocated named block, and deletes the TOC entry for it.
Usage	<pre>storage->RemoveNamedBlock("my block name");</pre>
TOC_Get	
	Pure virtual.
Input	char* label

The name assigned to the block.

Output

IABlockID

The identification number of the block.

Usage

indexRoot = storage->TOC_Get(IADefaultIndexName);

TOC_Remove

Pure virtual.

Input

const char*	label
	The name of the block to be removed from the TOC.

Output

bool

True if the block name was successfully removed; false otherwise.

Notes

Removes the entry in the storage TOC that maps the given name to a blockID. Does not deallocate the block itself from storage.

Normally, you will want to deallocate the block at the same time you remove the TOC entry. In that case, you should use RemoveNamedBlock, which does both.

Usage

indexRoot = storage->TOC_Remove("My Block Name");

TOC_Set

Input	
	const char* label
	The name to be assigned to the block.
	IABlockID id
	The identification number of the block.
Notes	
	See also "AllocateNamedBlock" on page 9-33. This will replace the entry if found; that is this function may be used to change the ID for a named block. If the entry is not found, the name and blockID are added to the TOC.
Usage	
	<pre>storage->TOC_Set("my block name", block);</pre>
9-38	Storage Class Category Reference
	Confidential — do not redistribute. ©1996, 1997 Apple Computer, Inc. 3/12/97

Storage Category

TotalSpace

Pure virtual.

Output

IABlockSize

The number of bytes occuited by storage.

Usage

IABlockSize total = storage->TotalSpace();

Protected Member Functions

IAStoreStream

Header: IAStoreStream.h

Hierarchy

Abstract base class.

Description

For implementing IAStorage on different file systems. Implementations need only implement pure virtual members. Clients should not use IAStoreStream member functions directly, but rather use through an IAStorage.

Clients

See "IAInputBlock reads IAStoreStream" on page 9-23. See "IAOutputBlock writes to IAStoreStream" on page 9-25. See "IAStorage creates IAStoreStream" on page 9-32.

Storage Category

Public Member Functions

constructor

destructor

Virtual.

Clone

Pure virtual. Returns a new storeStream read/writing the same store.

Usage

storage->storeStream->Clone()

GetMutex

Access method for IAStoreStream member data.

Output

IAMutex* mutex The mutex for the store stream.

IsOpen

Pure virtual. An implementation of this function should lock the mutex while executing.

Output

bool

True if the store stream is open, false if not. Returns the value of isOpen.

```
CHAPTER 9
```

Usage

IAAssertion(IsOpen(), "Storage not open!", StorageNotOpen)

IsWritable

Pure virtual.
Output
bool
Returns the value of isWritable; true if the storage is open and writable,
false if not open or open for read only.

Notes

An implementation of this function should lock the mutex while executing.

Protected Member Functions

Flush

Pure virtual. Flushes buffered output to disk. An implementation of this function should lock the mutex while executing.

Usage

storeStream->Flush()

GetEOF

Pure virtual.

Output

uint32

The current EOF; one greater than last position currently occupied.

Storage Category

Notes

Returns one greater than the last position currently occupied. An implementation of this function should lock the mutex while executing.

Usage

storeStream->GetEOF()

Initialize

Pure virtual.

Creates a new store on disk and sets up the initial block tables. An implementation of this function should lock the mutex while executing. Does not open the store stream.

Usage

storeStream->Initialize();
storeStream->Open(true);

MaybeFlushBuffer

Write buffer if it's dirty & mark it clean.

Open

Pure virtual.

Input

bool writable

True if open for output, false if open for read only.

Notes

Opens an existing store, enabling changes when "writable" is true. An implementation of this function should lock the mutex while executing.

Storage Category

Usage

storeStream->Open(true)

Read

Pure virtual.

Input

uint32 fromPos The position in the storage to read.
byte* buffer
A pointer to the buffer; read data returned here.
uint32 bytesWanted
The number of bytes to read.

Output

uint32 bytesActual The number of bytes actually read.

Notes

Mutex should be already locked.

Usage

bytesActual = storeStream->Read(fromPos, buffer, bytesWanted);

SetEOF

Pure virtual.

Input

uint32 address The new position to become the end of file.

Notes

Truncates or extends the storage to the requested length. An implementation of this function should lock the mutex while executing.

Storage Class Category Reference Confidential — do not redistribute. ©1996, 1997 Apple Computer, Inc. 3/12/97

Storage Category

Usage

```
if (newEOF < oldEOF) {
    storeStream->SetEOF(newEOF);
}
```

Write

Pure virtual.

Input

uint32	toPos The position in the stream to begin to write to.
byte* b	uffer The pointer to the buffer containing the data
uint32	bytes The number of bytes to write.

Notes

Mutex should be already locked.

Usage

storeStream->Write(toPos, buffer, bytes);

Storage Category

Storage Class Utilities

IAMakeStorage

Header: IAStorage.h

IAStoreStream* storeStream the store stream for the file type to be stored

Output

IAStorage*

a pointer to the new logical storage object for the storage

Notes

This is the prototype of a basic utility to construct storage. It should be used instead of a constructor for IAStorage.

MakeHFSStorage

Header: HFSStorage.h

Input

short vRef	
	The HFS volume reference number of the volume where the file is or is to be located.
long dirId	
	The directory ID of the directory where the file is located.
const Strir	ngPtr name The name of the file.
OSType crea	ator = 'VTWN' The creator of the storage.
OSType file	Type = 'STOR' The type of file.

CHAPTER 9 Storage Category Output IAStorage* A pointer to the storage. Notes This is the "constructor" for HFSStorage. It constructs an IAStorage as a Macintosh HFS file. All other operations on HFSStorage will be done as a function of IAStorage. There is no true subclass named HFSStorage. Usage IAStorage * exStorage =

MakeHFSStorage(vRefNum, dirID, exStorName)

VInt32Read

	Header: VInt32.h
Input	IAInputBlock* input The input block positioned for the read.
Output	int The next VInt32.
Notes	A variable length decoding of a uint32.
Usage	<pre>vRefID = VInt32Read(input);</pre>
VInt32Size	

Header: VInt32.h

Storage Category

Input

uint32 i

The item to be sized.

Output

byte

The actual size of the item when encloded in VInt32 format.

Usage

VInt32Write(uint32 i, IAOutputBlock* output)

Header: VInt32.h

Input

uint32 i The item to be written. IAOutputBlock* output The block to write it to, positioned for the write.

Notes

A variable length encoding of a uint32.

Usage

VInt32Write(vRefID, output);

Storage Category

Typedefs

IABlockAddress

The storage address of the first byte of a logical block. Туре uint32 Header IAStorage.h IABlockID A unique logical identifier for a block of storage. Туре uint32 Header IAStorage.h IABlockSize The number of bytes allocated to a block. Туре uint32 Header IAStorage.h

Storage Category

IAMutexConstructor();

Туре

IAMutex*

Header

IAMutex.h

Storage Category

Storage Exceptions and Error Handling

Errors are currently handled by throwing exceptions.

VSAO

StorageAlreadyOpen. You have tried to reopen storage that already is open. You may have tried an initialize.

Class

IAStorage

VSBI

StorageBlockIDInvalid. The block ID is not found in the table of contents of this storage.

Class

IAStorage

VSDF

StorageFull.
The disk is full.

Class

IAStorage

VSEr

StoreError.

Class

IAStoreStream

Storage Category

VSEo

StorePastEOF.

Class

IAStoreStream

VSIV

StorageInvalid Cannot make or open this type of storage.

Class

IAStorage

VSNI

StorageNotInitialized

You have tried to access storage that has been created, but not initialized using the Initialize() command.

Class

IAStorage

VSNO

StorageNotOpen You have tried to access storage that has been established, but not opened using the Open() command.

Class

IAStorage

Storage Category

VSNW

StorageNotWritable

You are trying to change storage that was opened as read-only. This may be because of a deallocate, allocate, write, commit, or compact command.

Class

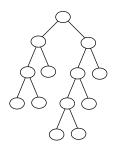
IAStorage

VSPB

StorePastBlockEnd

Class

IAStoreStream



3 Understanding Storables and Ordered Storables **Creating Subclasses** 4 Creating a Subclass of IAStorable 4 Creating a Subclass of IAOrderedStorable 6 Creating a subclass of IAOrderedStorableSet 7 **Common Operations** 7 Creating an Ordered Storable Set 7 8 Open an Existing Ordered Storable Set Updating an Existing Ordered Storable Set 8 Sample Code for Updating an Ordered Storable Set 10 Searching and Iterating through an Ordered Storable Set 11 Storable Class Category Reference 13 Header File 13 **Class Specifications** 14 IAOrderedStorable 14 IAOrderedStorableIterator 17 IAOrderedStorableSet 18 IAStorable 27 **Class Utilities** 32 Externs 33 **Exceptions and Error Handling** 33

Storable Category

IAStorable classes have been created to allow easy organization and storage of objects within the IAT. You won't have to be aware of the storable classes to use the IAT for information access, but you may wish to use the classes for other object-oriented storage. These classes differ from other existing implementations of structures, as they support very large storable sets of variable-length objects. The sets are paged from disk.

This chapter describes the storable logic and requirements for re-use.

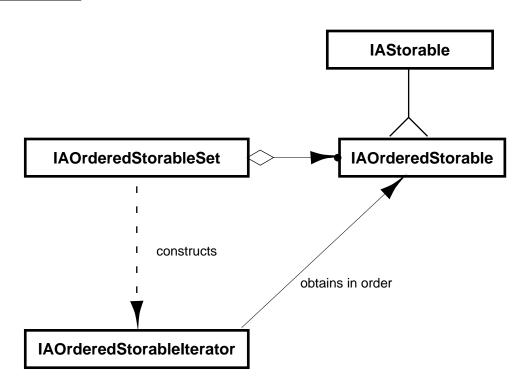
Understanding Storables and Ordered Storables

** **

A **storable** (IAStorable) is any object with member data that should persist beyond program execution. An **ordered storable** (IAOrderedStorable) is a storable object with a unique identifier, or key. This identifier is a piece of member data whose value is unique for any one occurrence of an object. This uniqueness allows sorts, equal, and less than operations. These permit the use of a set (IAOrderedStorableSet) and an iterator (IAOrderedStorableIterator) that allows access in sequential order.

Figure 10-1 shows the relationships between the storable classes.

Figure 10-1 Object storage structures



If it is possible to have a unique identifier, you should implement objects to be stored as subclasses of IAOrderedStorable.

Storable Category

Creating Subclasses

Creating a Subclass of IAStorable

An IAStorable is an object which may be stored in the logical input and output blocks of IAT Storage.

See "IAStorable" on page 10-27 for detailed information.

Required Functions

- DeepCopy
- Store
- Restore
- StoreSize

Listing 10-1 Sample header file for an IAStorable subclass

```
class HFSVolumeInfo : public IAStorable {
public:
            HFSVolumeInfo() : name(NULL) {}
            HFSVolumeInfo(short vRefNum);
            ~HFSVolumeInfo();
   // methods to store a HFSVolumeInfo
   IABlockSize StoreSize() const;
   void
               Store(IAOutputBlock* output) const;
   IAStorable* Restore(IAInputBlock* input) const;
   IAStorable* DeepCopy() const;
              GetVolumeRefNum() const {return vRefNum;}
   short
   StringPtr
              GetVolumeName() const {return name;}
   long
               GetCreationDate() const {return creationDate;}
   void
               SetVolumeRefNum(short refNum) {vRefNum = refNum;}
   void
               SetVolumeName(StringPtr vname) {name = vname;}
   void
               SetCreationDate(long cDate) {creationDate = cDate;}
private:
            HFSVolumeInfo(short v, StringPtr n, long c) :
```

 10-4
 Creating Subclasses

 Confidential — do not redistribute. ©1996, 1997 Apple Computer, Inc. 3/12/97

```
CHAPTER 10
```

```
vRefNum(v), name(n), creationDate(c) {}
short FindVRefNum(const StringPtr name, long creationDate) const;
HFSVolumeInfo(HFSVolumeInfo&);// don't define a copy constructor
short vRefNum; // volume reference number (ephemeral)
StringPtr name; // volume name (persistent)
long creationDate; // volume creation date (persistent)
};
```

Listing 10-2 Sample Constructor

```
HFSVolumeInfo::HFSVolumeInfo(short vrn) {
   Str255 nameBuffer;
   ParamBlockRec pb;
   pb.volumeParam.ioNamePtr = nameBuffer;// set up pb
   pb.volumeParam.ioVRefNum = vrn;
   pb.volumeParam.ioVolIndex = 0;
   OSErr err = PBGetVInfo(&pb, false);// get info
   IAAssertion (!err, "cannot get volume info!", HFSVolumeNotFound);
   vRefNum = pb.volumeParam.ioVRefNum;
   name = IAMallocArray(byte, pb.volumeParam.ioNamePtr[0] + 1);
   pstrcpy(name, pb.volumeParam.ioVCrDate;
}
```

Listing 10-3 Sample Implementation of DeepCopy

```
IAStorable*HFSVolumeInfo::DeepCopy() const {
    byte* newName = IAMallocArray(byte, name[0] + 1);
    pstrcpy(newName, name);
    return new HFSVolumeInfo(vRefNum, newName, creationDate);
}
```

```
Listing 10-4 Sample Implementation of Restore
```

```
IAStorable* HFSVolumeInfo::Restore(IAInputBlock* input) const {
    // read name
    byte length = input->ReadByte();
    byte* newName = IAMallocArray(byte, length + 1);
```

```
CHAPTER 10
Storable Category
newName[0] = length;
input->ReadBuffer(newName + 1, length);
long newCreationDate = input->ReadUInt32();// read creationDate
short newVRefNum = FindVRefNum(newName, newCreationDate);// find vRefNum
if (newVRefNum == 0)
return NULL;
else
return new HFSVolumeInfo(newVRefNum, newName, newCreationDate);
}
```

Listing 10-5 Sample Implementation of StoreSize

```
IABlockSizeHFSVolumeInfo::StoreSize() const {
   return 1 + name[0] + sizeof(uint32);
}
```

Listing 10-6 Sample Implementation of Store

```
void HFSVolumeInfo::Store(IAOutputBlock* output) const {
    output->WriteByte(name[0]);
    output->WriteBuffer(name + 1, name[0]);
    output->WriteUInt32(creationDate);
}
```

Creating a Subclass of IAOrderedStorable

An IAOrderedStorableSubclass is the same as a storable subclass (see "Creating a Subclass of IAStorable" on page 10-4) with the addition of functions for Equal and Less Than.

See "IAOrderedStorable" on page 10-14 for more information.

Required Functions

- DeepCopy
- Store
- Restore
- StoreSize
- Equal

10-6

```
CHAPTER 10
            Storable Category

    Less Than

            Listing 10-7
                         Sample Implementation of Equal
bool OrderedStorableSubClass::Equal(IAOrderedStorable* neighbor) {
      int comparison = strcmp(name, neighbor->name);
      return (comparison == 0);
}
            Listing 10-8
                         Sample Implementation of Less Than
bool
      OrderedStorableSubClass::LessThan(IAOrderedStorable* neighbor) {
      int comparison = strcmp(name, neighbor->name);
      return (comparison < 0);</pre>
}
```

Creating a subclass of IAOrderedStorableSet

You don't have to create a subclass of the IAOrderedStorableSet or the IAOrderedStorableIterator. The subclasses provided will work on any subclass of IAOrderedStorable. The application can create instances of these classes, then cast as required for the specific storable subclasses used.

Common Operations

Creating an Ordered Storable Set

The ordered storable set is the data structure that points to the members of the set and provides the iterator to allow access to them. Ordered storable sets are used to store large collections of persistent data.

You must have storage open for write access and an output block in the storage to establish an IAOrderedStorableSet. See Chapter 9, "Storage Category" for more information on establishing storage and allocating blocks. Generally you will want to allocate a named block for storable set so it may be easily reestablished from storage.

Sets are constructed using the utility IAMakedOrderedStorableSet, which takes a prototype of the OrderedStorable as input.

Storable Category

Listing 10-9 Creating an IAOrderedStorableSet

- // allocate a block for storing the set
 IABlockID setBlockID = anIAStorage->AllocateNamedBlock(aBlockName);

```
// initialize the set
anOSSet->Initialize(anIAStorage, setBlockID);
```

Open an Existing Ordered Storable Set

An ordered storable set is restored from disk by restoring the storage, locating the blockID, and creating and opening the set. The example assumes storage was created with a named output block.

Listing 10-10 Open an existing Ordered Storable Set

```
// open storage (See "Opening Existing Storage" on page 9-6)
// open ordered storable set
```

```
-
IAOrderedStorableSet* anOSSet = IAMakeOrderedStorableSet
```

```
(new OrderedStorableSubclass());
```

```
IABlockID setBlockID = anIAStorage->TOC_Get(aBlockName);
```

```
anOSSet->Open(anIAStorage, setBlockID, writable);
```

Updating an Existing Ordered Storable Set

IAOrderedStorableSet contains member functions to allow the set to be updated.

See "IAOrderedStorableSet" on page 10-18 for detailed information on each of these functions.

The Put(anIAOrderedStorable) function adds or replaces a member of the set. If a storable exists that is equal to the supplied input (that is, it has the same key data), the storable will be replaced with the new storable.

If the storable supplied with Put does not exist in the set, it will be added to the set.

WARNING

Applications should validate supplied input to be certain no unwanted addition occurs because of an erroneous key.

The Get(anIAOrderedStorable) will retrieve any storable in the set with a matching key. The supplied input storable must have the key data (that used for the equal member function) in place. The retrieved storable will replace the input storable.

The Remove(anIAOrderedStorable) will locate and delete any storable with matching key data from the set.

If you wish to change the key data of a storable in the set, the storable with the existing key must first be removed. Then the storable with the new key may be added with the Put() function.

Old data is not overwritten in storage during the update. This allows the data to remain consistent if there is a failure. To replace the persistent ordered storable set following any updates, Flush() the set to place changes in storage, then Commit() the storage to make the changes persistent.

You can use an iterator during the updates; the results of the update are reflected in the iterator behavior.

Sample Code for Updating an Ordered Storable Set

Perhaps Chef Irina requires a list of her customers by name, with additional data such as number of recipes submitted. This could be kept as an ordered storable set. The following examples assume a data member "name" which is the key data for the OrderedStorableSubclass.

Listing 10-11 Adding a storable to an OrderedStorableSet

Listing 10-12 Updating additional data for an existing storable

```
CHAPTER 10
```

Listing 10-13 Removing a storable from an OrderedStorableSet

```
// remove storable
    char * existingName = "Liam";
    OrderedStorableSubclass anOrderedStorable
                         ((byte*)existingName, strlen(existingName));
    bool existed = anOSSet->Remove(anOrderedStorable);
    if (!existed) {
        printf ("%s was not there; cannot remove\n", anOrderedStorable.name);
    } else {
        printf("%s has been removed \n", anOrderedStorable.name);
    }
}
```

Searching and Iterating through an Ordered Storable Set

There are several means of reading the contents of an object stored in an Ordered Storable Set:

- getting the object by its key using the Get member function
- making an iterator and searching the set sequentially
- making an iterator positioned at the object

In the above set of customers, you could use the Get function to find a specific customer's data.

Use the sequential iterator to list all the customers.

Use a positioned iterator to locate a certain point in the list (such as the letter "L") and list from that point on.

If you have a large number of items to look up in an ordered storable set, it may be faster to iterate through the entire set than to do a series of lookups using Get.

Listing 10-14 Get an object by key

Storable Category

Listing 10-15 Make a sequential iterator

```
// iterate through the entire set (list it)
    uint32 numberStorables = anOSSet->Count();
    printf ("%lu Number of storables\n", numberStorables);
    IAOrderedStorableIterator*
        anOSIter = anOSSet->MakeIterator();
    OrderedStorableSubclass* anOS;
    while(anOS = (OrderedStorableSubclass*)anOSIter->Next());
        printf ("%s\n", (char*)anOS->name);
    }
```

Listing 10-16 Make a positioned iterator

Storable Category

Storable Class Category Reference

Header File

IAStorable.h

IAMakeOrderedStorableSet (utility)

IAOrderedStorable

IAOrdered Storable Iterator

IAOrderedStorableSet

IAStorable

Class Specifications

Class IAOrderedStorable

Header: IAStorable.h

Hierarchy

Abstract Base Class.

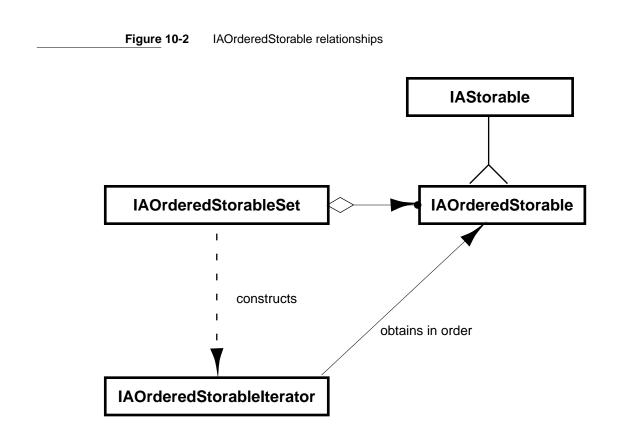
Superclass: IAStorable. See "IAStorable" beginning on page 10-27.

Description

An IAOrderedStorable object is something which is meant to be stored as part of an ordered set of persistent objects. Ordered storables are the same as storables except they have a unique key.



Relationships



Clients

See "IAOrderedStorableIterator obtains (in order) IAOrderedStorable" on page 10-17. See "IAOrderedStorableSet contains IAOrderedStorable" on page 10-19.

Public Member Functions

Equal

Pure Virtual.

	CHAPTER 10
	Storable Category
Input	IAOrderedStorable* neighbor The item to be tested for equality to this object.
Output	bool The result of the test (true if the keys of the items are equal, false if they are not.)
Notes	Equal returns true if this object is equal to the input object. The operation is performed on the member data which make up the key to the ordered storable. Put and Get use this function to allow access to an ordered storable by key. See "IAOrderedStorableSet" on page 10-18 for more information on retrieval and update by key.
	Listing 10-17 Sample Implementation of Equal
	<pre>bool OrderedStorableSubClass::Equal(IAOrderedStorable*</pre>
	<pre>int comparison = strcmp(name, neighbor->name); return (comparison == 0); }</pre>

LessThan

Pure Virtual.

Input

IAOrderedStorable* neighbor The item to be tested to see this object's key is less than the input object's key.

Output

bool

The result of the test (true if the key of this object is less than the Input object, false if it is not.)

Storable Category

Notes

LessThan returns true if this object is less than the input object, neighbor. The operation is performed on the member data which make up the key to the ordered storable.

IAOrderedStorableIterator

Class

Header: IAStorable.h

Hierarchy

Base Class.

Description

The iterator returns members of an IAOrderedStorableSet in sequence of their keys.

Relationships

IAOrderedStorableIterator obtains (in order) IAOrderedStorable

One iterator may obtain many storables.

Client

See "IAOrderedStorableSet constructs IAOrderedStorableIterator" on page 10-19.

$C\ H\ A\ P\ T\ E\ R\quad 1\ 0$

Storable Category

Public Member Functions

constructor

There is no constructor for this class. Iterators should always be constructed with the MakeIterator functions of IAOrderedStorableSet. See "MakeIterator()" beginning on page 10-22.

Next

Pure Virtual.

Output

IAOrderedStorable* key

A pointer to a copy of the next object (sequentially) or NULL if at the end of the set.

Notes

This returns a deep copy of the next sequential (in terms of the key value) IAOrderedStorable. If invoked after the end of the set, it will return NULL.

Deep copies must be explicitly deleted by the client.

Glass IAOrderedStorableSet

Header: IAStorable.h

Hierarchy

Superclass: none.

This is an abstract base class; however, there is an internally implemented subclass that is used in all cases.

Description

An IAOrderedStorableSet is a collection of IAOrderedStorable objects kept in sequential order. Currently this set is implemented as a variant of a B-tree. IAOrderedStorableSets are kept in storage objects.

 $C\ H\ A\ P\ T\ E\ R\quad 1\ 0$

Storable Category

Relationships

IAOrderedStorableSet contains IAOrderedStorable

One set stores many storables.

IAOrderedStorableSet constructs IAOrderedStorableIterator

One set may construct many iterators.

Client

IAMakeOrderedStorableSet constructs IAOrderedStorableSet

IAMakeOrderedStorableSet is a class utility used to construct a set. There is no persistent relationship.

Public Member Functions

constructor

Do not use the constructor directly. Rather, use the IAMakeOrderedStorableSet utility found in this header. See "IAMakeOrderedStorableSet" on page 10-32 for more information.

Count

Pure Virtual.

Output

uint32

The number of objects in the set.

Storable Class Category Reference Confidential — do not redistribute. ©1996, 1997 Apple Computer, Inc. 3/12/97

Storable Category

Notes

Count returns the number of objects in the set. The set must be initialized or open.

Usage

uint32 numKeys=KeyNameSet->Count();

Destroy

Pure Virtual.

Notes

Frees all storage blocks associated with the set.

Flush

Pure Virtual.

Pure Virtual.

Output
void
Changes the storage to reflect changes in the set, but returns nothing.

Notes
Changes made to a set are cached. Flush empties the cache and writes the changes to
disk. The set must be initialized or open, and it must be writable.

Usage
// All changes are complete
KeyNameSet->Flush(); //writes to disk
storage->Commit;

Get

Pure Virtual.

	CHAPTER 10
	Storable Category
Input	IAOrderedStorable* key A "dummy" storable object with the key data of the object to be found.
Output	IAOrderedStorable* A deep copy of the storable object if it exists, or NULL if it does not.
Notes	Get provides a pointer to a deep copy of an IAOrderedStorable that exists within the set. If the object does not exist, the output pointer will be NULL. The set must be open for Get to function. The caller must explicitly delete the object returned by the Get function.
Usage	<pre>char * existingName = "Liam"; OrderedStorableSubclass anOrderedStorable (byte*)existingName, strlen(existingName)); bool exists = anOSSet->Get(&anOrderedStorable); if (!exists) { printf ("%s is not there; \n", anOrderedStorable.name); else (printf ("%s is the data\n", exists.data); }</pre>

GetMutex

Pure Virtual.

Output

IAMutex *mutex The mutex used to lock the storage.

Description

Get the lock or mutex for committing the entire storage in one transaction.

Storable Category

Initialize

Pure Virtual.

Input

IAStorage*	storage The storage allocated to the set. Storage must be open (or initialized).
IABlockID }	block The allocated block ID for the root of the set.
bool clones	StoreStream A command to use a duplicate, or clone, of the store stream to increase throughput in multi-thread applications. True will create the clone. Default is false.

Notes

Initialize establishes the set in storage with its root at the allocated block. The set is opened for output and left open.

If you want to improve throughput when working with multiple threads, you may ask for a cloned store stream.

Usage

IABlockID treeRoot = storage->AllocateNamedBlock(treeName);
KeyNameSet->Initialize(storage, treeRoot,);

MakeIterator()

Pure Virtual.

Output

IAOrderedStorableIterator* An iterator set to the beginning of the set.

Notes

MakeIterator creates an IAOrderedStorableIterator positioned before the first IAOrderedStorable in the set. The first call of Next() will return the first object. This function, or MakeIterator(IAOrderedStorable* key), should be used to construct the iterator.

```
CHAPTER 10
```

You can have multiple concurrent iterators on the same set. Iterators will function correctly during concurrent updates to the set.

Usage

IAOrderedStorableIterator* iter =KeyNameSet->MakeIterator();
//get the smallest one (first one) in the collection
 KeyName* baby = (KeyName*)iter->Next();

MakeIterator(IAOrderedStorable* key)

Pure Virtual.

Input

mput	
	IAOrderedStorable* key An object in the set. Only the key data is required to be present. This object is used to locate the item with the key and position the iterator at that item.
Output	IAOrderedStorableIterator* An iterator set to the item whose key matches the input, or, if that item is not in the set, set to the next highest item.
Notes	MakeIterator(key) constructs an iterator. If the input IAOrderedStorable exists in the set, the iterator is positioned such that it will return that object when Next() is called. If the storable does not exist in the set, the iterator will return the next greater object.
Usage	<pre>// List all names after a given point in the list IAOrderedStorableIterator* nameIter = KeyNameSet->MakeIterator(&initialLetter); KeyName* newName = (KeyName*)nameIter->Next(); while (newName!= NULL) { printf ("%s\n", (char*)newName->name); newName = (KeyName*)nameIter->Next();</pre>
	}

Open

Pure Virtual.

Input

IAStorage*	storage The storage allocated to the set. Storage must be open (or initialized).
IABlockID b	block The allocated block for the root of the set.
bool writak	Dle Whether the set may be altered, or written. True if the set is writable, false if it is read-only. This must be true to Flush, Put, or Remove.
bool clones	StoreStream A command to use a duplicate, or clone, of the store stream to increase throughput in multi-thread applications. True will create the clone. Default is false.

Notes

Open opens an existing ordered set. It is assumed that this set is rooted at the allocated block.

Setting writable to true allows the set to be updated; otherwise the set is read-only.

A cloned store stream may improve throughput for multithreaded applications.

Usage

KeyNameSet = IAMakeOrderedStorableSet(new KeyName()); IABlockID treeRoot = storage->TOC_Get(treeName); KeyNameSet->Open(storage, treeRoot, writable, true);

PositionEstimate

Pure virtual.

Input

IAOrderedStorable* key An object whose position in the set is to be estimated.

	CHAPTER 10	
	Storable Category	
Output	float The fraction of the set that lies before the named key.	
Notes	In conjunction with TotalSize(), this function can be useful in estimating the cost of range iteration.	<u>!</u>
Purge		
	Pure virtual.	
Notes	Purges any cached data from memory.	
Put		
	Pure Virtual.	
Input	IAOrderedStorable* obj The object to be placed in the set.	
Output	bool The results of the put. True if the object was replaced, false if it was added	•
Notes	Put places the input IAOrderedStorable object into the ordered set. If the object is already in the set, it is replaced. An object is considered to be in the set if it Equals another object in the set. See "Equal" on page 10-15.	7
	The IAT assumes responsibility for deleting the object passed to Put.	
	The ordered storable set must be opened and writable (or initialized) before a put will work.	
	Put caches the changes. You must Flush the set to write the changes to disk (and commit the storage). Changes made to the set by Put will be reflected in iterators and Gets before the set is flushed, however.	
	Storable Class Category Reference 10-2	5

Confidential — do not redistribute. ©1996, 1997 Apple Computer, Inc. 3/12/97

```
CHAPTER 10
```

Usage

```
bool isReplaced = KeyNameSet->Put(&outputKey);
if (isReplaced){
    printf("%s has been replaced\n", outputKey.name);
} else{
    printf("%s has been added \n");outputKey.name);
}
```

Remove

Pure Virtual. Input IAOrderedStorable* key A storable object with the key data of the object to be removed. Output bool The results of the remove. True if the object was removed, false if it was not found. Notes Remove deletes the IAOrderedStorable matching the key object from the collection and thus from persistent storage, but does not delete the argument object from memory. Remove returns "true" if the object was found and removed from the set, "false" if the object did not exist in the set. Remove changes the cache. You must Flush the set to write the changes to disk (and commit the storage). Changes made to the set by Remove will be reflected in iterators and Gets before the set is flushed. Usage bool isRemoved = KeyNameSet->Remove(&key); if (isRemoved) {printf ("%s has been removed\n", key.name);} else {printf ("%s was already gone\n", key.name);}

Storable Category

TotalSize

Pure virtual.

Output

uint32

The total number of bytes of storage allocated by the set.

Notes

In conjunction with PositionEstimate(), this function can be useful in estimating the cost of range iteration.

IAStorable

Class

Header: IAStorable.h

Hierarchy

Superclass: None Abstract Base Class.

Description

An IAStorable is an object that may be stored on disk or within a data structure.

Relationships

IAStorable stores in IAOutputBlock

One storable stores in one output block.

IAStorable restores from IAInputBlock

One storable restores from one input block.

 $C\ H\ A\ P\ T\ E\ R\quad 1\ 0$

Storable Category

Public Member Functions

DeepCopy

Pure Virtual.

Output

IAStorable* A copy of this object.

Notes

Deep Copy returns a copy of the object itself as an IAStorable. There is no copy constructor defined for an IAStorable to avoid hidden type errors.

Listing 10-19 Sample Implementation of DeepCopy

```
IAStorable*HFSVolumeInfo::DeepCopy() const {
    byte* newName = IAMallocArray(byte, name[0] + 1);
    pstrcpy(newName, name);
    return new HFSVolumeInfo(vRefNum, newName, creationDate);
}
```

Restore

Pure Virtual.

Input

IAInputBlock* input The input block containing the object and positioned at that object.

Output

IAStorable*

The object existing at the set position of the input block.

CHAPTER 10 Storable Category Notes Restore reads a previously stored object from storage. It reads StoreSize() bytes from input. IAInputBlock is a block allocated to the existing storage. This block must be established and contain a store stream pointing at the beginning of this stored object. Similar to Deep Copy, implementations of restore should use the protected member function Restoring to copy the data. Sample Implementation of Restore Listing 10-20 IAStorable*HFSVolumeInfo::Restore(IAInputBlock* input) const { // read name byte length = input->ReadByte(); byte* newName = IAMallocArray(byte, length + 1); newName[0] = length; input->ReadBuffer(newName + 1, length); long newCreationDate = input->ReadUInt32();// read creationDate short newVRefNum = FindVRefNum(newName, newCreationDate);// if (newVRefNum == 0) return NULL; else return new HFSVolumeInfo(newVRefNum, newName, newCreationDate);

}

StoreSize

Pure Virtual.

Output

IABlockSize* An integer representing the storage size in bytes of a single storable object.

Notes

This function returns the amount of storage that will be used when this storable object is stored. IABlockSize is a typedef of uint32. It represents the number of bytes the object will

IABlockSize is a typedef of uint32. It represents the number of bytes the object will occupy after serialization for output.

```
CHAPTER 10
```

Listing 10-21 Sample Implementation of StoreSize

```
IABlockSizeHFSVolumeInfo::StoreSize() const {
   return 1 + name[0] + sizeof(uint32);
}
```

Store

Pure Virtual.

Input

IAOutputBlock* output The output block positioned at the next available slot.

Notes

Store outputs the storable object to storage. It will write StoreSize() bytes to output.

IAOutputBlock is an output block allocated to the storage that is to be used. It must be established and contain a store stream pointing to the position in which to write the object.

Listing 10-22 Sample Implementation of Store

```
void HFSVolumeInfo::Store(IAOutputBlock* output) const {
    output->WriteByte(name[0]);
    output->WriteBuffer(name + 1, name[0]);
    output->WriteUInt32(creationDate);
}
```

Protected Member Functions

DeepCopying

Pure Virtual.

```
CHAPTER 10
```

Storable Category

Input

IAStorable* source "this" object.

Output

void

The data members of the object are updated with the input data; nothing is returned.

Notes

When the creation of a copy requires several steps, it is clearer to implement this internal routine to simplify the copy. If you do DeepCopying on a new object it will move the data items of the input object into place.

A map, for example, is a storable that contains two other storables. This example is a directory of names and numbers. Name and number are each contained storable objects.

Listing 10-23 Sample Implementation of Deep Copy and Deep Copying

```
IAStorable* StorableSubClass::DeepCopy() {
   StorableSubClass* copy = new StorableSubClass;
   copy->DeepCopying(this);
   return copy;
}
void StorableSubClass::DeepCopying(IAStorable* source) {
   StorableSubClass* other = (StorableSubClass*) source;
   name = (ContainedStorable)other->name->DeepCopy();
   number = (ContainedStorable)other->number->DeepCopy();
}
```

The source is "this," the object itself which is to be duplicated in this routine.

Restoring

Pure Virtual.

Input

IAInputBlock* input The input block containing the item with the store stream positioned at its beginning.

```
CHAPTER 10
Storable Category
IAStorable* proto
An empty new object to be used as a prototype for the restore.
```

Notes

Restoring is an internal routine used when the creation of the storable object requires several steps.

If the storable object were a map, for example, of two other storables, this function will simplify the copy. This example shows a restore of a directory of names and numbers.

Listing 10-24 Sample Implementation of Restore and Restoring

Class Utilities

IAMakeOrderedStorableSet

Header: IAStorable.h

Input

IAOrderedStorable* proto

Used as a prototype for the Restore() functions. An empty example of the type of item stored in the set.

Output

```
IAOrderedStorableSet*
An empty storable set for the input object.
```

CHAPTER 10

Storable Category

Notes

This constructs an IAOrderedStorableSet. This must be used rather than an explicit constructor. The input object provided is used as a prototype to establish **new** objects of the type.

Usage

Externs

extern bool IACloneOSSetStoreStreams; When true, OrderedStorableSets will use cloned StoreStreams. False by default.

Exceptions and Error Handling

Errors are currently handled by throwing exceptions.

VSBE

OrderedStorableSetEntryTooBig The store size is greater than the IABlockSize / 2. Currently, store sizes should be less than 2K.

Class

IAOrderedStorableSet

CHAPTER 10

Storable Category

AddDoc 5-51 AdvanceTo 7-38 Allocate 9-32 AllocateNamedBlock 9-33 AllocData 7-30 Clients 10-15 Clients 6-28 Clients 6-30 Clone 9-19 Clone 9-40 CollectDirInfo 8-35 Commit 9-33 Compact 5-35 Compact 5-48 Compact 9-33 ComponentsRead 5-64 ComponentsSize 5-64 ComponentsWrite 5-65 Count 10-19 CurrentPos 7-38 Deallocate 9-34 DeepCopy 10-28 DeepCopy 5-26 DeepCopy 5-61 DeepCopy 5-67 DeepCopy 6-44 DeepCopy 7-28 DeepCopy 7-46 DeepCopy 8-22

DeepCopying 10-30 DeepCopying 8-25 DeepCopying 8-41 DeleteDoc 5-35 DeleteDoc 5-51 Destroy 10-20 DocID 5-74 DocLength 5-74 Equal 10-15 Equal 5-26 Equal 5-44 Equal 5-61 Equal 7-28 Equal 8-22 Equal 8-40 EqualNonVirtual 7-29 Flush 10-20 Flush 5-36 Flush 5-51 Flush 9-19 Flush 9-41 FlushProgressFn 5-74 FreeSpace 9-34 Get 10-20 GetAccessorType 6-24 GetAnalysis 5-36 GetBuffer 7-39 GetBufferPos 7-39 GetBytesForUpdate 5-59

GetCharStream 7-20 GetComponents 5-65 GetComponents 6-49 GetCorpus 5-36 GetCorpusType 8-43 GetCreationDate 8-30 GetCreator 9-19 GetData 7-29 GetDataLength 7-29 GetDeletedDocCount 5-49 GetDir 8-33 GetDirCount 8-33 GetDirID 8-23 GetDirID 9-19 GetDirIndex 8-33 GetDirInfos 8-34 GetDocCount 5-36 GetDocCount 5-51 GetDocID 5-26 GetDocID 5-28 GetDocInfo 5-52 GetDocInfoIterator 5-52 GetDocIterator 5-37 GetDocIterator 5-53 GetDocIterator 8-37 GetDocIterator 8-43 GetDocIterator 5-37 GetDocIterator 5-53 GetDocText 8-18 GetDocText 8-44 GetDocTopic 6-38 GetDocTopic 6-52 GetDocument 5-26 GetDocument 6-28 GetDocument 6-31 GetDocumentCount 5-61 GetDocumentLength 5-26 GetDocumentLength 5-65 GetDocumentLength 6-49 GetEndChar 7-39 GetEndPosition 7-32 GetEOF 9-19 GetEOF 9-41

GetFileName 8-23 GetFileName 9-20 GetFileType 9-20 GetFlushProgressData 5-53 GetFlushProgressFn 5-53 GetFlushProgressFreq 5-53 GetFRefNum 9-20 GetFreq 5-29 GetFreqPostings 5-49 GetHighFreqTerms 5-72 GetIDDoc 5-54 GetIDTerm 5-54 GetIndex 6-28 GetIndex 6-31 GetIndexCount 6-24 GetIndexRoot 5-38 GetIndexType 5-38 GetIndexTypes 5-38 GetIndices 6-24 GetInvertedRankedQueryMaxTerms 6-35 GetInvertedRankedQueryMinTerms 6-35 GetMatchingTerms 6-44 GetMatchingTermsLen 6-44 GetMaxDocID 5-55 GetMaxDocumentSize 5-39 GetMaxTermID 5-55 GetModDate 8-40 GetMutex 10-21 GetMutex 9-35 GetMutex 9-40 GetName 8-23 GetName 8-48 GetNamedBlock 9-35 GetNextBuffer 7-22 GetNextBuffer 7-42 GetNextBuffer 8-26 GetNextBuffer 8-50 GetNextChar 7-39 GetNextCharInBuffer 7-40 GetNextDoc 8-49 GetNextToken 7-19 GetNextToken 7-24 GetNextToken 7-34

GetNextToken 7-36 GetNextToken 7-43 GetPBRec 8-33 GetPercent 6-31 GetPosition 9-24 GetPosition 9-26 GetPreferredAnalysis 5-39 GetProtoDoc 8-18 GetProtoDoc 8-37 GetProtoDoc 8-44 GetProtoTerm 7-26 GetProtoTerm 7-45 GetQueryAnalysis 5-39 GetRefNum 8-27 GetRootDirID 8-37 GetScore 6-45 GetStartPosition 7-33 GetStorage 5-40 GetStorageType 9-35 GetStoreStream 9-35 GetStreamBuffer 7-20 GetTerm 5-61 GetTerm 6-46 GetTerm 7-33 GetTermCount 5-56 GetTermID 5-61 GetTermInfo 5-56 GetTermInfoIterator 5-56 GetTermInfoIterator 5-57 GetTextSpan 7-20 GetTextSpan 7-35 GetTextSpan 7-37 GetTextSpan 7-40 GetTFVector 5-70 GetTheDirID 8-27 GetTheFileName 8-27 GetTheVolumeRefNum 8-27 GetTWVector 6-52 GetVectorBlockID 5-66 GetVolumeCount 8-19 GetVolumeInfos 8-20 GetVolumeName 8-30 GetVolumeRefID 8-23

GetVolumeRefNum 8-30 GetVolumeRefNum 8-37 GetVRefID 8-19 GetVRefNum 8-19 GetVRefNum 9-20 **HFSCorpus 8-16 HFSIterator 8-16** HFSTextFolderCorpus 8-16 HitEqual 6-39 HitLessThan 6-40 IAAccessor 6-20 IAAssertion 4-4 IABlockAddress 9-48 IABlockID 9-48 IABlockSize 9-48 IACorpus 8-16 IADefaultMutexConstructor 9-30 IAFree 4-7 **IAFreeArray 4-8** IAFreeArravSized 4-9 IAFreeSized 4-7 **IAFreeStruct 4-9** IAMakeOrderedStorableSet 10-32 IAMakeStorage 9-45 IAMalloc 4-6 IAMallocArray 4-7 IAMallocArraySized 4-8 IAMallocSized 4-7 IAMallocStruct 4-9 IAMutexConstructor 9-49 IAReadIndexTypes 5-72 IAThrowException 4-4 Increment 8-34 Initialize 10-22 Initialize 5-40 Initialize 5-49 Initialize 5-57 Initialize 6-24 Initialize 7-25 Initialize 8-45 Initialize 9-20 Initialize 9-36 Initialize 9-42

Initializing 8-20 Initializing 8-38 Initializing 8-46 InitialSize 8-20 InitialSize 8-38 InitialSize 8-46 InVecAccessor 6-20 InvertedAccessor 6-20 IsDocIndexed 5-40 IsDocIndexed 5-57 IsHit 6-40 IsInitializationValid 6-25 IsOpen 9-21 IsOpen 9-36 IsOpen 9-40 IsWritable 9-21 IsWritable 9-36 IsWritable 9-41 LessThan 10-16 LessThan 5-27 LessThan 5-62 LessThan 7-29 LessThan 8-23 LessThan 8-40 LessThanNonVirtual 7-30 Lock 9-30 MakeHFSStorage 9-45 MakeIterator 10-22 MakeIterator 10-23 MakeTokenStream 7-26 MakeTokenStream 7-45 MaybeFlushBuffer 9-42 Merge 5-41 Merge 5-57 MergeHits 6-41 Next 10-18 Next 5-30 Normalize 6-49 Open 10-24 Open 5-41 Open 5-49 Open 5-57 Open 7-27

Open 8-45 Open 9-21 Open 9-36 Open 9-42 Opening 8-20 **Opening 8-38** Opening 8-46 operator delete 4-11 operator delete 4-12 operator new 4-11 operator new 4-12 PositionEstimate 10-24 Purge 10-25 Put 10-25 RankedAccessor 6-20 RankedProgressFn 6-53 RankedSearch 6-33 RankedSearch 6-34 RankedSearch 6-41 RankedSearch 6-42 RankedSearch 6-53 RankedSearchBoolean 6-34 Read 9-22 Read 9-43 ReadBuffer 9-24 ReadByte 9-24 ReadUInt32 9-25 Remove 10-26 RemoveNamedBlock 9-37 RenameDoc 5-41 RenameDoc 5-58 Restore 10-28 Restore 5-27 Restore 5-62 Restore 5-67 Restore 7-30 Restore 8-24 Restore 8-30 Restore 8-40 Restoring 10-31 **Restoring 8-25** Restoring 8-41 SetAccessorType 6-25

SetBuffer 7-41 SetBufferPos 7-41 SetBytesForUpdate 5-59 SetCharStream 7-20 SetComponents 5-65 SetComponents 6-50 SetCreationDate 8-31 SetDirID 8-24 SetDirIndex 8-35 SetDocument 5-27 SetDocument 6-29 SetDocument 6-31 SetDocumentCount 5-62 SetDocumentLength 5-65 SetDocumentLength 6-50 SetEndChar 7-41 SetEOF 9-21 SetEOF 9-43 SetFileName 8-24 SetFlushProgressData 5-58 SetFlushProgressFn 5-58 SetFlushProgressFreq 5-58 SetFRefNum 9-21 SetIndex 6-29 SetIndex 6-32 SetIndexCount 6-26 SetIndices 6-26 SetInvertedRankedQueryMaxTerms 6-36 SetInvertedRankedQueryMinTerms 6-36 SetMaxDocumentSize 5-42 SetModDate 8-40 SetNextCharInBuffer 7-41 SetPercent 6-32 SetPreferredAnalysis 5-42 SetRefNum 8-28 SetRootDirID 8-38 SetScore 6-45 SetStreamBuffer 7-21 SetTerm 5-62 SetTerm 6-46 SetTheDirID 8-28 SetTheFileName 8-28 SetTheVolumeRefNum 8-28

SetVectorBlockID 5-66 SetVolumeCount 8-20 SetVolumeInfos 8-21 SetVolumeName 8-31 SetVolumeRefID 8-24 SetVolumeRefNum 8-31 SetVolumeRefNum 8-38 ShortWordFilter.h 7-16 Similarity 6-50 Store 10-30 Store 5-27 Store 5-62 Store 5-67 Store 7-30 Store 8-24 Store 8-31 Store 8-41 StoreInitialization 6-26 StoreSize 10-29 StoreSize 5-27 StoreSize 5-62 StoreSize 5-67 StoreSize 7-30 StoreSize 8-25 StoreSize 8-31 StoreSize 8-41 StoreSize 5-29 StoreSize 5-29 Sum 6-51 TermFreq 5-75 TermID 5-75 Text 7-46 TextLen 7-46 TOC_Get 9-37 TOC Remove 9-38 TOC Set 9-38 TotalSize 10-27 **TotalSpace 9-39** TWVector 6-20 Unlock 9-30 Update 5-43 Update 8-45 UpdateSize 8-21

UpdateSize 8-39 UpdateSize 8-47 Updating 8-21 Updating 8-39 Updating 8-47 VAAI 6-54 **VAIV 6-54 VANI 6-54 VASU 7-48 VCHE 8-51** VCHV 8-51 VCID 8-51 VectorAccessor 6-21 VIAI 5-79 **VIAO 5-79 VIDN 5-79** VIIV 5-79 **VINO 5-80** VInt32Read 9-46 VInt32Size 9-46 VInt32Write 9-47 **VSAO 9-50 VSBE 10-33 VSBI 9-50 VSDF 9-50** VSE0 9-51 **VSEr 9-50 VSIV 9-51 VSNI 9-51 VSNO 9-51 VSNW 9-52 VSPB 9-52 VTSU 7-48** Write 9-22 Write 9-44 WriteBuffer 9-27 WriteByte 9-27 WriteUInt32 9-27

APPENDIX A

Alphabetical List of Functions

This Apple manual was written, edited, and composed on a desktop publishing system using Apple Macintosh computers and FrameMaker software. Line art was created using Adobe Illustrator[™]. PostScript was developed by Adobe Systems Incorporated.

Text type is Palatino[®] and display type is Helvetica[®]. Bullets are ITC Zapf Dingbats[®]. Some elements, such as program listings, are set in Apple Courier.